





# Basketball Scoresheet Manual

For Use in Basketball England, Basketball Wales and British Wheelchair Basketball Competitions

Including updates from: FIBA Official Basketball Rules 2018 FIBA Table Officials Manual Version 2 (Feb 2018)

8<sup>th</sup> October 2018



# Acknowledgements

This manual would not have been possible without the initial hard work from Martin Green in compiling the initial versions and dedication of the Basketball England Table Officiating Review Group, who have supported and assisted in the production, maintenance and proof-reading of this document. We would sincerely like to thank everyone who has contributed.

# **National Governing Bodies**

This document has been endorsed by the National Governing Bodies of Basketball England, Basketball Wales and British Wheelchair Basketball, should you wish to contact any of these organisations, please use the details below:



Basketball England NSC, Gate 13, Rowsley Street, Manchester, M11 3FF



Basketball Wales 5 Cwrt Rebecca, Pontarddulais, Swansea, SA4 8JL



British Wheelchair Basketball SportsPark, 3 Oakwood Drive, Loughborough, LE11 3QF

Please note that these addresses may differ from any other address shown in this document (on scoresheets for example). The addresses above are correct at the time of distribution.

# Contents

	Page #
Introduction & Pre-notes	3
General Principles	4
The Four Types of Scoresheet	5
Which Scoresheet Will I Be Using?	6
<b>Example Scoresheet 1</b> Table Officials V Technical Delegates	7
Example Scoresheets 2A, B, C & D Commissioners V Statisticians	16
<b>Example Scoresheet 3</b> Tournament Directors V Members of the Jury	31
<b>Example Scoresheet 4</b> Classifiers V Referee Supervisors	34
Example Scoresheet 5 Referees V Umpires	41
Fighting Situations	51
Scoresheet Errors	52
Complex Game Scenarios: Default, Forfeiture and Abandonment of Games	55
Captain Signature Under Protest Procedure	58
<b>Amendments</b> **New FIBA Rules**, Changes, Amendments and Additions	59
Index	63

# Appendix

Final Scoresheets	64-86

# Introduction

The aim of this document is to improve and standardise the mechanics of table officials at all levels with regards to completing the Basketball England Traditional Scoresheet, Basketball England Running Scoresheet, and the International Scoresheets used by FIBA and IWBF.

This document also aims to give table officials a thorough understanding of the scoresheet through both simple and more complex scenarios which will prepare a scorer for any situation that may occur during a game.

# **Pre-notes**

Section B of the FIBA and IWBF Rule Books outline the regulations for completing the international scoresheets; the FIBA Table Officials Manual 2017+ Version 5.0 gives additional instructions for completing the scoresheet and the wider role of the Table Officials; finally, the Basketball Table Official Mechanics Manual outlines additional information relating to the role of the Scorer, this manual should be read in conjunction with these documents.

There are a number of different example games contained in this manual. Each example contains a play-by-play record of the game, a completed Basketball England Traditional Scoresheet, a completed Basketball England Running Scoresheet and an additional notes section which explains the process behind completing specific scenarios within each scoresheet.

There is also an example of a completed FIBA International Scoresheet and an example of a completed IWBF International Scoresheet. A FIBA Digital Scoresheet version is also included for each example.

Each example assumes the knowledge from all of the previous examples, so example Scoresheet 2 assumes the knowledge from Example 1 etc.


Match Officials/ Officials	The match officials (or officials) are the Crew Chief and 1 or 2 umpires.
Table Officials	The table officials are a Scorer, Assistant Scorer (if present), Timer and Shot Clock Operator.
Dark Colour	The Dark Colour is either <b>Black</b> or <b>Blue</b> ink, which remains the same throughout the game, in which the header, footer and other sections of the scoresheet are completed.
BE	Basketball England
BW	Basketball Wales
BWB	British Wheelchair Basketball
BBL	British Basketball League
WBBL	Women's British Basketball League
FIBA	Federation Internationale de Basketball- International Basketball Federation
IWBF	International Wheelchair Basketball Federation
FIBA DSS/ DSS	FIBA Digital Scoresheet Software
FIBA OBR/ OBR	FIBA Official Basketball Rules 2018

# **Definitions & Abbreviation**

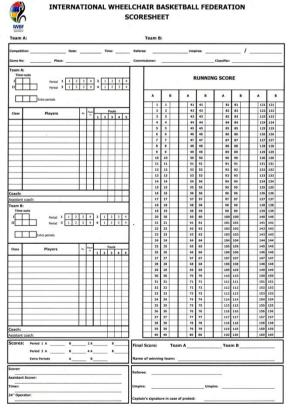
FIBA TO Manua	al/ TOM FIBA Tab	le Officials Man	ual Version 2		
		oral D-	incipios	ns of the scoresh	Match Number The match numbe
<u></u>	Gen	erai Pr	incipies		entered here. Thi
writing on the coord	hese general p	rinciples app	ly to all version	ns of the scoresh	<b>ieet</b> hally displayed c
writing on the score impleted in <b>BLOCK (</b>			Date & Time		
		orded in 24hr clock.		ime, not the advertised tip	If there is no mat
LETTERS.			time.		number, then a '-'
		Date is i	n the format dd.mm.yy	/y	entered into this b
	BA	SKETBALL ENGLAND	OFFICIAL SCORESHEET	- TRADITIONAL FORMAT	
	Competition	OFFICIALS' CUP	Time 14	:15 Date 10.09.2018 Matc	h No O8
IEADER	RALL	MISSIONERS		STATISTICIANS	
		NISSIONERS	V	STATISTICIANS	
	Venue EIS SHEFF	IELD Crew Chief	EUROPE, W. Umpire 1	AFRICA, X. Umpire 2 A	SIA, Y.
			FIRST HALF SCORE	SECOND HALF SCORE	OVERTIME SCORE
Team A:	COMMISSIC	NERS	M	M	M
			— X—	<u> </u>	– X– nittee
Colour:	WHITE				
Team Fouls	Quarters 1	2			
	Quarters 3	4	Tea	m & Player Names	
Time-outs Quarters 1	& 2 3 & 4	Overtime		ame is entered here <b>in full</b> .	
Qualters	α= <u></u> 3α+			in <b>numerical order</b> in the for	m SURNAME, <u>I</u> .
Licence No	Players	No Player	The <b>full</b> licen	ce number is also recorded.	
304	CHINA, A. (CAP)	<sup>2</sup> * Except		ional games only the last 3 d	
304	INDIA, B.	numbe		/BF scoresheet, the licence i	
306	INDONESIA, C.	6 sub		classification (See Example	
323	BRAZIL, D.			nce card is provided a '-' sho	
309 336	NIGERIA, E. RUSSIA, F.	8	ensure this car	not be added after the gam	e.
374	JAPAN, G.	10		Starting Ec and Captains	
366	MEXICO, H.	11	At least 10 minute	Starting 5s and Captains s before tip, the scorer shall	ask both coaches for
381	GERMANY, I. TURKEY, J.	12 15		ayers. This is recorded by in	
345	PORTUGAL, J.	21		player-in column.	
.'					
942	Coach AUSTRALIA, K.	KAustralía	The coach sha	II also inform the scorer of t	ne captain. This is
; 📃	Coach			inscribing '(CAP)' after the	
Team B:	STATISTIC	IANS			
TEAM	BLUE				
DETAILS	BLUL				
realit Fouls	Quarters 1	2	At this time the Co	ach shall check the informat	ion has been entered
Time-outs	Quarters 3	4		sheet correctly. Once satisfie	
Quarters 1	& 2 3 & 4	Overtime		scoresheet next to his nam	
` <b>、</b>					
Licence No	Players	No I 2 3 4 5	Coach A shall pro	ovide this information first fo	llowed by Coach B.
862	FRANCE, L.	3			
	ITALY, M.	4	If there is no co	ach the captain shall act as	Coach and shall be
806	SPAIN, N. KENYA, O.	6		h (CAP) after his name in the	
822	ARGENTINA, P.	7			
877	POLAND, Q.	8			
833 832	CANADA, R. (CAP)	9		Pon Colours	
832	PERU, S. MALAYSIA, T.		rer shall use 2 differen	Pen Colours t coloured pens, the Dark	Colour (Black or Bl
				and <b>Red</b> .	
				etails should all be comple	
933	Coach HOLLAND, U.		<sup>st</sup> and 3 <sup>rd</sup> quarters are	completed in <b>Red</b> . The 2 <sup>n</sup>	
977	Assistant GREECE, V.		compl	eted in the <b>Dark Colour</b> .	
, LI	C. NO NAME	signature	overtime be required, a	all of <mark>overtime</mark> shall be con-	mpleted using the D
	007 EUROPE, W.	C	olour as overtime is c	onsidered a continuation	bitthe 4 <sup>st</sup> quarter.
	033 AFRICA, X.		UVEI	······································	
	1071 ASIA, Y.	FOOTER	Final Score Team A	Team B	
4	1133 NORTH, M.	FUUTER	Name of winning team		
	1144 SOUTH, D.		Gamevended at (hh:mm)		
	1156 EAST, G. 1178 WEST, L.		Captain's signature in case of protest		
	all England, NSC - Etihad Campus - Ga	te 13 - Rowsley St – Manchester		ww.basketballengland.co.uk ORGA	NISER'S COPY
	Unused Player			CAGA	
At the first opportu	nity after the game starts		olour, rule through an	У	2
nused player, coa	ch and officials boxes. I	f there are more tha	n one blank entries, th	ie	
	all reach the first foul box				

# **The Four Types of Scoresheet**


# Basketball England Traditional Scoresheet



### **IWBF Scoresheet**



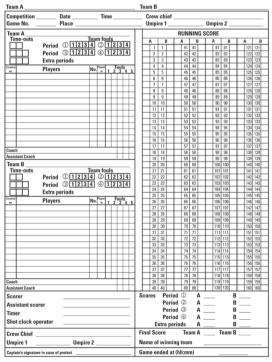
# Basketball England Running Scoresheet



### **FIBA Scoresheet**



FEDERATION INTERNATIONALE DE BASKETBALL INTERNATIONAL BASKETBALL FEDERATION SCORESHEET



# Which Scoresheet Will I Be Using?

All four formats of the scoresheet are used in Britain. The table below shows which format is used at different levels of the game.

Level of Game	Scoresheet(s) Used
FIBA International Games &	FIBA Scoresheet or
Tournaments	FIBA Digital Scoresheet (DSS)*
IWBF International Games & Tournaments	IWBF Scoresheet
British Basketball League (BBL)	BE Running Scoresheet
Women's British Basketball League (WBBL), Basketball England Senior National League (Men's Divisions 1-4 & Women's Divisions) & Basketball Wales Regional Leagues	BE Running Scoresheet or BE Traditional Scoresheet. Often if there is statistics provision at the game the BE Running Scoresheet is used, if this isn't the case then the BE Traditional Scoresheet is generally used. This is at the discretion of the Home Club.
Basketball England Junior National Leagues	BE Traditional Scoresheet. The BE Running Scoresheet can be used. This is rarely the case. This is, however, at the discretion of the Home Club.
British Wheelchair Basketball Senior National Leagues & Women's Leagues	BE Running Scoresheet or BE Traditional Scoresheet. This is at the discretion of the Home Club.
British Wheelchair Basketball Junior League	IWBF Scoresheet or BE Traditional Scoresheet
Local Leagues	BE Traditional Scoresheet. The BE Running Scoresheet can be used. This is rarely the case. This is, however, at the discretion of the local league organisers.
a computer software programme whi method of completing the scoresheet	used in all FIBA Europe international games and tournaments. This is ch produces an onscreen scoresheet which is then printed. This will not be discussed further in this manual however this software can <u>pe.mangospring.com/sf/iytFKVEk4Gz1</u> , and the accompanying User and downloaded from

https://fibaeurope.mangospring.com/sf/a0LK\_KrbeLjV.

In order to obtain a permanent licence key for the FIBA Digital Scoresheet, contact your National Instructor or your National Governing Body.

# **EXAMPLE SCORESHEET 1**

# **Table Officials V Technical Delegates**

This example introduces the basic processes of the Basketball England Traditional and Running Scoresheets. It includes recording baskets, free-throws, fouls and substitutions in addition to showing the general layouts and principles of the scoresheet.

SCORESHEET FORMATS					
Basketball England Traditional	Basketball England Running	FIBA Scoresheet	IWBF Scoresheet	FIBA Digital	
Scoresheet	Scoresheet			Scoresheet	
		$\mathbf{X}$	$\mathbf{X}$		

	MATCH INFORMATION					
Team A	Table Officials	Vest Colour: White				
Team B	Technical Delegates	Vest Colour: Black				
Competition	Officials' Cup 201 <mark>8</mark>					
Date	10 <sup>th</sup> September 201 <mark>8</mark>					
Tip-off Time	12:00					
Game No.	01					
Venue	EIS, Sheffield					
Commissioner	Control, I.N. (GBR)					
Crew Chief	North, M. (FRA) – Lic. No 16007					
Umpire 1	Midland, D. (GER) – Lic. No 16008					
Umpire 2	South, G. (NED) – Lic. No 16009					
Scorer	Precise, A. – Lic. No 16107					
Assistant Scorer	Assist, D. – Lic. No 16207					
Timer	Accurate, B. – Lic. No 16307					
Shot Clock Op.	Control, C. – Lic. No 16407					

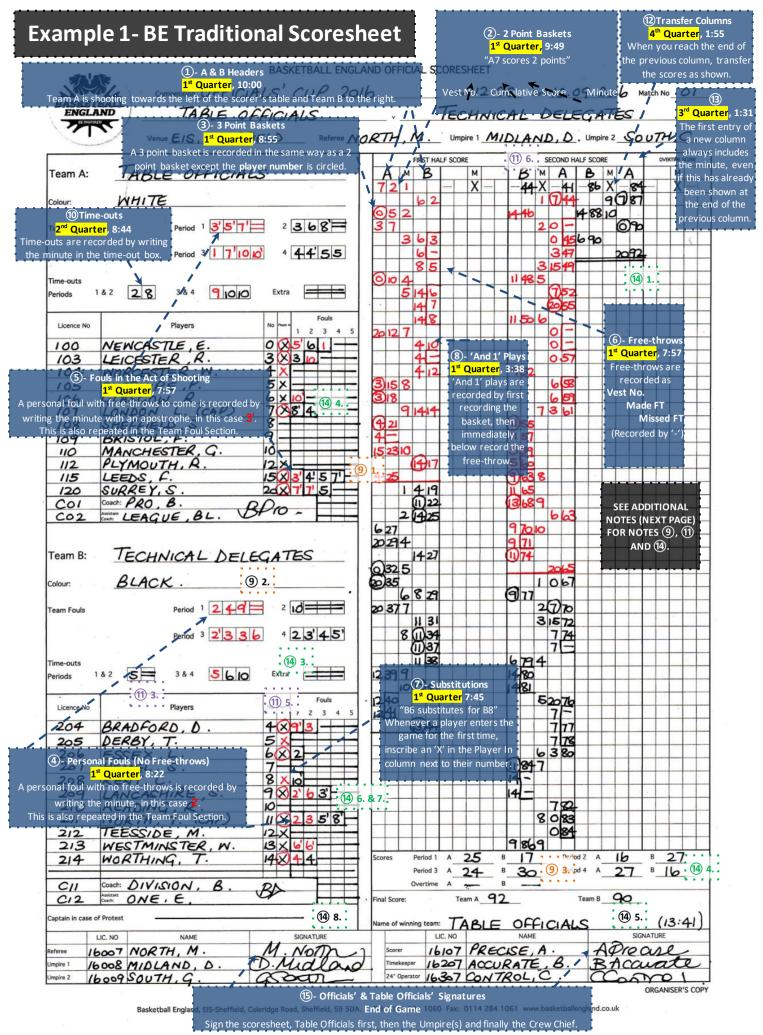
TEAM LISTS					
Licence No.	Player's Name	No.	Licence No.	Player's Name	No.
	TABLE OFFICIALS			TECHNICAL DELEGATES	
100	Newcastle, E.	0	204	Bradford, D.	4
103	Leicester, R.	3	205	Derby, T.	5
104	Worcester, W.	4	206	Essex, L.	6
105	Cheshire, P.	5	207	Hemel, S.	7
106	Glasgow, R.	6	208	Kent, C.	8
107	London, L.	7	209	Lancashire, S.	9
108	Sheffield, S.	8	210	Reading, R.	10
109	Bristol, F.	9	211	North, T.	11
110	Manchester, G.	10	212	Teesside, M.	12
112	Plymouth, R.	12	213	Westminster, W.	13
115	Leeds, F.	15	214	Worthing, T.	14
120	Surrey, S.	20			
C01	Pro, B.	Coach	C11	Division, B.	Coach
C02	League, BL.	A.Coach	C12	One, E.	A.Coach

	PLAY-BY-PLAY GAME SCRIPT	
Game Time	Action	Note No.
-40:00	Both coaches present their team lists to the Scorer	
-10:00	The scorer receives the following information:	
	Captains: Team A-7; Team B-11	See General
	Starting 5: Team A-0, 3, 7, 15, 20; Team B-4, 6, 9, 11, 14	Principles
	Both coaches sign the scoresheet	
	1 <sup>st</sup> Quarter	
10:00	The Teams line up for the tip-off in the directions Team A shooting towards the left of the scorer's	1
	table and Team B shooting to the right.	
	Game tips off, possession is controlled by Team A	
9:49	A7 scores 2 points	2
9:30	B6 scores 2 points	
8:55	A0 scores 3 points	3
8:22	A3 is fouled by B11	4
8:10	A3 scores 2 points	
7:57	B6 is fouled by A15 in the act of shooting a 2 point shot, the shot does not enter the basket	(5) (6)
	B6 scores the 1 <sup>st</sup> free-throw	6
	B6 misses the 2 <sup>nd</sup> free-throw	
7:45	B6 leaves the game and is substituted by B8 (Current players on court B4, 8, 9, 11, 14)	$\overline{\mathcal{O}}$
7:09	B8 scores 2 points	
6:20	A0 is fouled by B14	
6:03	A0 scores 3 points	
5:55	B14 is fouled by A0 in the act of shooting a 3 point shot, the shot does not enter the basket	
	B14 scores all 3 free-throws	
5:04	A0 leaves the game and is substituted by A4 (Current players on court A3, 4, 7, 15, 20)	
3:53	A20 scores 2 points	
3:38	B4 is fouled by A20 in the act of shooting a 2 point shot, the basket is successful	(8)
	B4 misses the free-throw	*Traditional only*
3:06	B4 scores 2 points	
2:28	A3 scores 3 points	
2:14	A3 scores 3 points	
1:28	B14 scores 2 points	
1:00	A4 is fouled by B4 in the act of shooting a 3 point shot, the basket is successful	
	A4 misses the free-throw	
0:42	A15 scores 2 points	
0:20	B14 scores 3 points	
0:02	A4 scores 2 points	

0:00	1 <sup>st</sup> Quarter Ends	(9)
0.00	Score: Team A-25; Team B-17	
	2 <sup>nd</sup> Quarter	
	A3, 6, 7, 15, 20 and B4, 8, 9, 11, 14 enter the court to begin Period 2	
10:00	2nd Quarter begins	
9:44	B4 scores 2 points	
9:21	B11 scores 3 points	
8:44	B14 scores 3 points	
	Team A is granted a time-out	(10)
8:03	A6 scores 2 points	
7:30	B14 is fouled by A3	
6:29	A20 scores 2 points	
6:20	B14 scores 2 points	
5:57	A15 leaves the game and is substituted by A0 (Current players on court A0, 3, 6, 7, 20)	
5:50	A0 scores 3 points	
5:04	A20 scores 3 points	
0.0.	Team B is granted a time-out	
4:40	B8 scores 2 points	
4:00	B11 is fouled by A0	
3:32	A20 scores 2 points	
3:11	B11 scores 2 points	
2:49	B11 scores 3 points	
2:11	B11 is fouled by A7 in the act of shooting a 3 point shot, the basket is successful	
	Team A is granted a time-out	
	B11 scores the free-throw	
1:33	A0, 7 and 20 are substituted for A4, 5 and 12 (Current players on court A3, 4, 5, 6, 12)	
1:29	A12 scores 2 points	
0:55	B9 and B14 are substituted for B12 and B13 (Current players on court B4, 8, 11, 12, 13)	
0:42	B12 scores 3 points	
0:20	A12 is fouled by B8 in the act of shooting a 2 point shot, the shot does not enter the basket A12 scores both free throws	
0:01	B13 scores 3 points on the half time buzzer	
0:00	2 <sup>nd</sup> Quarter Ends	
	Score: Team A- 41; Team B- 44	
	Half Time Interval	(11)
	ard Quarter	*Traditional or
	The starting 5s of both teams return to the court to be begin the second half	
10:00	3 <sup>rd</sup> Quarter Begins	
9:38		
9.50		
0.22	A7 scores 3 points	
9:22	A7 scores 3 points B11 is fouled by A0	
9:08	A7 scores 3 points B11 is fouled by A0 B14 scores 2 points	
	A7 scores 3 points B11 is fouled by A0 B14 scores 2 points A0 is fouled by B9 in the act of shooting a 2 point shot, the shot does not enter the basket	
9:08	A7 scores 3 points B11 is fouled by A0 B14 scores 2 points A0 is fouled by B9 in the act of shooting a 2 point shot, the shot does not enter the basket A0 misses the 1 <sup>st</sup> free-throw	
9:08 8:33	A7 scores 3 points B11 is fouled by A0 B14 scores 2 points A0 is fouled by B9 in the act of shooting a 2 point shot, the shot does not enter the basket A0 misses the 1 <sup>st</sup> free-throw A0 scores the 2 <sup>nd</sup> free throw	
9:08 8:33 8:00	A7 scores 3 points B11 is fouled by A0 B14 scores 2 points A0 is fouled by B9 in the act of shooting a 2 point shot, the shot does not enter the basket A0 misses the 1 <sup>st</sup> free-throw A0 scores the 2 <sup>nd</sup> free throw A3 scores 2 points	
9:08 8:33 8:00 7:24	A7 scores 3 points B11 is fouled by A0 B14 scores 2 points A0 is fouled by B9 in the act of shooting a 2 point shot, the shot does not enter the basket A0 misses the 1 <sup>st</sup> free-throw A0 scores the 2 <sup>nd</sup> free throw A3 scores 2 points A20 is fouled by B11	
9:08 8:33 8:00 7:24 7:17	A7 scores 3 points B11 is fouled by A0 B14 scores 2 points A0 is fouled by B9 in the act of shooting a 2 point shot, the shot does not enter the basket A0 misses the 1 <sup>st</sup> free-throw A0 scores the 2 <sup>nd</sup> free throw A3 scores 2 points A20 is fouled by B11 A7 is fouled by B4	
9:08 8:33 8:00 7:24 7:17 7:08	A7 scores 3 pointsB11 is fouled by A0B14 scores 2 pointsA0 is fouled by B9 in the act of shooting a 2 point shot, the shot does not enter the basketA0 misses the 1st free-throwA0 scores the 2nd free throwA3 scores 2 pointsA20 is fouled by B11A7 is fouled by B4A15 scores 2 points	
9:08 8:33 8:00 7:24 7:17 7:08 5:30	A7 scores 3 pointsB11 is fouled by A0B14 scores 2 pointsA0 is fouled by B9 in the act of shooting a 2 point shot, the shot does not enter the basketA0 misses the 1st free-throwA0 scores the 2nd free throwA3 scores 2 pointsA20 is fouled by B11A7 is fouled by B4A15 scores 2 pointsB11 scores 2 points	
9:08 8:33 8:00 7:24 7:17 7:08	A7 scores 3 pointsB11 is fouled by A0B14 scores 2 pointsA0 is fouled by B9 in the act of shooting a 2 point shot, the shot does not enter the basketA0 misses the 1st free-throwA0 scores the 2nd free throwA3 scores 2 pointsA20 is fouled by B11A7 is fouled by B4A15 scores 2 pointsB11 scores 2 pointsA7 scores 3 points	
9:08 8:33 8:00 7:24 7:17 7:08 5:30	A7 scores 3 pointsB11 is fouled by A0B14 scores 2 pointsA0 is fouled by B9 in the act of shooting a 2 point shot, the shot does not enter the basketA0 misses the 1st free-throwA0 scores the 2nd free throwA3 scores 2 pointsA20 is fouled by B11A7 is fouled by B4A15 scores 2 pointsB11 scores 2 pointsA7 scores 3 pointsA7 scores 3 pointsFeam B is granted a time-out	
9:08 8:33 8:00 7:24 7:17 7:08 5:30	A7 scores 3 pointsB11 is fouled by A0B14 scores 2 pointsA0 is fouled by B9 in the act of shooting a 2 point shot, the shot does not enter the basketA0 misses the 1st free-throwA0 scores the 2nd free throwA3 scores 2 pointsA20 is fouled by B11A7 is fouled by B4A15 scores 2 pointsB11 scores 2 pointsA7 scores 3 pointsFactores 3 pointsA7 scores 3 points	
9:08 8:33 8:00 7:24 7:17 7:08 5:30 5:21	A7 scores 3 pointsB11 is fouled by A0B14 scores 2 pointsA0 is fouled by B9 in the act of shooting a 2 point shot, the shot does not enter the basketA0 misses the 1st free-throwA0 scores the 2nd free throwA3 scores 2 pointsA20 is fouled by B11A7 is fouled by B4A15 scores 2 pointsB11 scores 2 pointsB11 scores 2 pointsA7 scores 3 pointsFeam B is granted a time-outThe following players enter the court after the time-out A0, 3, 5, 6 and 20 andB4, 5, 9, 11 and 13	
9:08 8:33 8:00 7:24 7:17 7:08 5:30 5:21 5:21	A7 scores 3 pointsB11 is fouled by A0B14 scores 2 pointsA0 is fouled by B9 in the act of shooting a 2 point shot, the shot does not enter the basketA0 misses the 1st free-throwA0 scores the 2nd free throwA3 scores 2 pointsA20 is fouled by B11A7 is fouled by B4A15 scores 2 pointsB11 scores 2 pointsA7 scores 3 pointsFeam B is granted a time-outThe following players enter the court after the time-out A0, 3, 5, 6 and 20 andB4, 5, 9, 11 and 13A20 scores 3 points	
9:08 8:33 8:00 7:24 7:17 7:08 5:30 5:21 5:12 4:58	A7 scores 3 pointsB11 is fouled by A0B14 scores 2 pointsA0 is fouled by B9 in the act of shooting a 2 point shot, the shot does not enter the basketA0 misses the 1st free-throwA0 scores the 2 <sup>nd</sup> free throwA3 scores 2 pointsA20 is fouled by B11A7 is fouled by B4A15 scores 2 pointsB11 scores 2 pointsA7 scores 3 pointsFeam B is granted a time-outThe following players enter the court after the time-out A0, 3, 5, 6 and 20 andB4, 5, 9, 11 and 13A20 scores 2 pointsB11 scores 2 points	
9:08 8:33 8:00 7:24 7:17 7:08 5:30 5:21 5:21	A7 scores 3 pointsB11 is fouled by A0B14 scores 2 pointsA0 is fouled by B9 in the act of shooting a 2 point shot, the shot does not enter the basketA0 misses the 1st free-throwA0 scores the 2nd free throwA3 scores 2 pointsA20 is fouled by B11A7 is fouled by B4A15 scores 2 pointsB11 scores 2 pointsA7 scores 3 pointsFeam B is granted a time-outThe following players enter the court after the time-out A0, 3, 5, 6 and 20 andB4, 5, 9, 11 and 13A20 scores 3 points	

4:26	A0 scores 2 points	
4:09	B9 scores 2 points	
4:01	A6 is fouled by B13. A6 shoots 2 free-throws as a result of team fouls.	
	A6 scores both free-throws	
3:49	A3 scores 2 points	
3:30	B11 scores 3 points	
3:22	B11 scores 2 points	
3:00	B5 is fouled by A20 in the act of shooting a 2 point shot, the basket is successful	
5100	B5 scores the free-throw	
2:22	B9 scores 3 points	
2:09	B11 scores 2 points	
1:44	B13 scores 3 points	
	Team A is granted a time-out	
1:22	A6 scores 2 points	
0:55	B13 is fouled by A3	
0:44	B9 is fouled by A6 in the act of shooting a 2 point shot (4 <sup>th</sup> team foul), the basket is successful	
	B9 scores the free-throw	
0:12	B11 scores 3 points	
0:03	A20 scores 2 points	
0:00	3 <sup>rd</sup> Quarter Ends	
	Score: Team A- 65; Team B- 74	
	4 <sup>th</sup> Quarter	
	The starting 5s of both teams return to the court to begin the 4 <sup>th</sup> quarter	
10:00	4 <sup>th</sup> Quarter Begins	
9:22	A0 scores 2 points	
9:02	B9 scores 3 points	
8:44	A15 is fouled by B6	
8:27	A7 scores 3 points	
7:57	A15 scores 2 points	
7:20	A7 is fouled by B9 in the act of shooting a 2 point shot, the basket is successful	
-	A7 misses the free-throw	
6:51	B6 scores 2 points	
6:33	B6 is fouled by A7	
6:21	B14 is fouled by A15 in the act of shooting a 2 point shot, the shot does not enter the basket	
	B14 scores both free-throws	
6:09	A15 is fouled by B14	
5:55	A20 scores 2 points	
5:33	A7 is fouled by B11 in the act of shooting a 3 point shot, the shot does not enter the basket (4 <sup>th</sup>	
	Team Foul to Team B)	
	A7 misses the 1 <sup>st</sup> free-throw	
	A7 scores the 2 <sup>nd</sup> and 3 <sup>rd</sup> free-throws	
5:12	B4 is fouled by A20	
5:03	B11 is fouled by A15 (4 <sup>th</sup> Team Foul to Team A)	
4:22	A3 scores 2 points	
	Team B is granted a time-out	
3:55	B11 scores 3 points	
3:39	B14 is fouled by A15. B14 shoots 2 free-throws as a result of team fouls.	
<u> </u>	B14 misses both free-throws	
3:19	A7 scores 2 points	
2:21	A0 is fouled by B11. A0 shoots 2 free-throws as a result of team fouls.	
	A0 scores both free-throws	
1:55	B9 scores 2 points	(12)
1.24		*Traditional on
1:31	A7 scores 3 points	(13) *Traditional on
0:55	B14 scores 2 points	
	Team A is granted a time-out	

	Team B is granted a time-out	
0:11	B6 scores 2 points	
	Team A is granted a time-out	
0:01	A20 scores 2 points	
0:00	Game Ends	14
	Score: Team A-92; Team B-90	
	Time: 13:41	
	Post-Game	
+2:00	The Table Officials sign the scoresheet	
+2:30	The Umpires sign the scoresheet	(15)
+3:00	The Crew Chief signs the scoresheet officially ending the officials' involvement in the game	



# **Procedures During Intervals and End of Game - Traditional Scoresheet**

### Pregame

Using DARK ink, complete the header, team lists and officials' and table officials' details in the footer of the scoresheet Using DARK ink, at the first opportunity after the game has started, rule through any unused player and coach spaces as described in General Principles.

### End of Period 1 and 3 Note (9)

Using **RED** ink, draw a **single** heavy line under the last entry

Using **RED** ink, draw an '=' in any unused team foul boxes

Using **RED** ink, write the number of points scored in that period by each team in the footer.

Note: It is no longer required to draw around player and coach fouls at the end of periods 1 and 3.

### End of Period 2 Note (11)

Using **DARK** ink, draw a **single** heavy line under the last entry Using **DARK** ink, draw an '=' in any unused team foul boxes Using **DARK** ink, draw an '=' in any unused time-out boxes Using DARK ink, write the number of points scored in that period by each team in the footer. Using DARK ink, draw a thick line between player and coach foul spaces that have been used and those that have not. This line should continue to the last player entry, for example:

Using DARK ink, reverse the A and B headings for each team. In this example, Team B now occupies the left two columns and Team A the right two columns as shown on the score sheet.

### **End of Game** Notes (14) and (15)

Using **DARK** ink, draw a **double** heavy line under the last entry

Using **DARK** ink, draw an '=' in any unused team foul boxes in Period 4/ extra periods

Using DARK ink, draw an '=' in any unused time-out boxes from the second half, including extra periods

Using DARK ink, write the number of points scored in that period by each team in the footer. Dash ('-') the overtime score if no overtime is played. Complete the final scores. Write the name of the Winning Team.

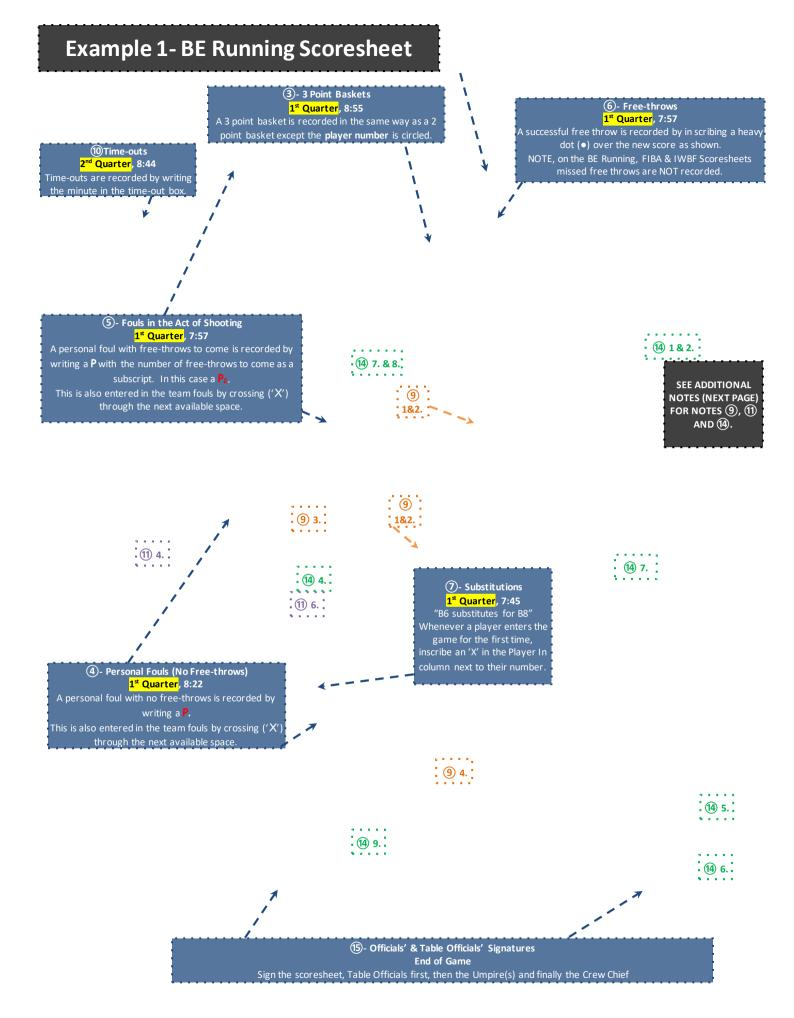
Using DARK ink, record in brackets after the name of the winning team, the time (to the nearest minute) in which the game ended

Using DARK ink, draw a thick line between player and coach foul spaces that have been used and those that have not. This line should continue to the last player entry.

Using DARK ink, rule through any unused player and coach foul boxes and any unused 'Player In' spaces

Using DARK ink, draw a line in the Captain's Signature Under Protest box if this is not used. Using DARK ink, table officials sign the scoresheet (Scorer last), followed by the umpires and finally the Crew Chief.

m A always c	①- A & B Hear <mark>1<sup>4</sup> Quarter</mark> , 10 occupies the left two columns and Tea	:00	f the direction	an of		1 <sup>st</sup> Q	Point Bas uarter, 9: ores 2 po	:49 into"
ENGLA	IND	FFICIALS			the player num			
7	TABLE C	FFICIALS	v	120	TNICHL	DELEC	4A10	5
	Venue EIS, SHEFF	IELD Referee	VORTH.	<u>ML</u> um	pire 1 <u>M/D/</u>	AND, D.	Umpire 2	SOUTH,
Team A:	TABLE OFFICIAL	5	] [	11	RUNNI	NG SC	ORE	
Team Fouls	Period 1			A B	A B	A	В	A B
	Period 3	4 XXXX		1 1	120 50	2 81	* 14	121 121
Time-outs			7	176		7 %	82	122 122
Periods 1	82 28 384 91010	Extra	· ·	4 4		30 -	83	123 123 124 124
	T	Fouls	6	8 8 8		85		125 125
Licence No	Players	No h 1 2 3 4 5		6 14	46 48	4 86	89	126 126
100	NEWCASTLE, E.	OXPBPP	- 3		- 3 47 47	Gr	87	127 127
103	LEICESTER, R.	3 Q P P	1 13	8 0 14	48 48	88	× 4	128 128
103	WORCESTER, W.	4 ×		9 9	15 48 49	89	/	129 129
107	CHESHIRE , P.	5 X	6	10 10 4		10×	06	130 130
106	GLASGOW, R.	6 X P.		11 11	51 51	91	91	131 131
107	LONDON, L. (CAP)	7 Q P P	20	12 12 4	1 52 52 0	1/20 @	92	132 132
108	SHEFFIELD,S.	8		13 13	53 53	93	93	133 133
109	BRISTOL, F.	9	1	14 14 14	54 54	.94	94 .	134 134
110	MANCHESTER, G.	10	. 3	15 15	20 55 55	95	95	135 135
112	PLYMOUTH, R.	12 X		16 16	56 56	96	96	136 136
115	LEEDS, F.	158P2P2P P2-		17 17 14	0 51 51 1	97	\$7	137 137
120	SURREY, S.	20 XPIPP	. (3	18 18	6 58 58	98	98	138 138
COL	Coach: PRO, B.	00		19 18 4	6 30 50 5	5 99	99	139 139
C02	Assistant LEAGUE, BL. V	stro -		20 20	60 🗰 🤮	5 100	100	140 140
Team B:			4	21 21	3 61 61	101	10	141 141
	TECHNICAL DELL	GATES		22 20 11	62 62	102	102	142 142
Team Fouls	Period 1	2 2	15	28 23	6 55 55	103	103	143 143
				24 24	64 64	104	104	144 144
	Period 3		4	25 20 (14	20 65 65	105	105	145 145
Time-outs				26 26	66 66	106		146 146
Periods 1	82 5 384 5610	Extra	6	2214	0 67 67	107		147 147
				28 28	68 86		108	148 148
Licence No	Players	No Player Fouls	20		69 69		109	149 149
LIGHTOC TRO		1 2 3 4 5		30 30	0 20 20		110	150 150
204	BRADFORD, D.	4 8 P. P		31 21 11			111	151 151
205	DERBY, T.	5 ×	0	-	15 72 72		112	152 152
206	ESSEX, L.	6 × P	1 1	33 33	73 73		113	153 153
207	HEMEL, S.	7		34 24 (1)			114	154 154
208	KENT, C.	8 × B	20		75 75		115	155 155
209	LANCASHIRE, S.	9 × P2 P B	4	36 36	20 78 76		116	156 156
210	READING, R.	10	20			<b>V</b> 111	117	157 157
211	NORTH, T. (CAP)	11 × PP P3P2	1 1	38 🛎 📗	7 1 78		118	158 158
212	TEESSIDE, M.	12 X	12	38 39			119	159 159
213	WESTMINSTER, W.	13 X P2 P2	1/2	40		TI	120	160 160
214	WORTHING, T.	148PP	-	ariod 1 A _ 2		Period 2 Period 4		
			-	ariod 3 A 2			A 2	<u>طا_</u> <sup>B</sup>
CII	Coach: DIVISION, B.	BA	Extra P		92	Team B		90
012	Assistant Coast: ONE, E.		Final Score	. realitA	_14	realine		
Captain in cas	se of Protest	2	Name of wi	nning team:	TABLE	ACEICI	ALS	(13:41
	IC. NO NAME	SIGNATURE		LIC. NO	NAM			IGNATURE
		M.North	Scorer		PRECISE			Prease
	DOOT NORTH, M.	DAL	Timekeeper		ACCURAT			cuat
		U.Maria	•				100	
Jmpire 2 /b	009 SOUTH, G.	Goot	24" Operator	162 -	CONTROL			000



# Procedures During Intervals and End of Game - Running Scoresheet

### Pregame

Using DARK ink, complete the header, team lists and officials' and table officials' details in the footer of the scoresheet Using DARK ink, at the first opportunity after the game has started, rule through any unused player and coach spaces as described in General Principles.

### End of 1<sup>st</sup> and 3<sup>rd</sup> Quarters Note (9)

Using **RED** ink, draw a **single** heavy line under the last entry for each team

Using **RED** ink, circle the score for each team

Using **RED** ink, draw an '=' in any unused team foul boxes

Using **RED** ink, write the number of points scored in that period by each team in the footer.

Note: It is no longer required to draw around player and coach fouls at the end of <mark>1<sup>st</sup> and 3<sup>rd</sup> quarters</mark>.

### End of <mark>2<sup>nd</sup> Quarter</mark> Note (1)

Using DARK ink, draw a single heavy line under the last entry for each team Using DARK ink, circle the score for each team Using DARK ink, draw an '=' in any unused team foul boxes Using DARK ink, draw an '=' in any unused time-out boxes Using DARK ink, write the number of points scored in that period by each team in the footer. Using DARK ink, draw a thick line between player and coach foul spaces that have been used and those that have not. This line should continue to the last player entry, for example:

### End of Game Notes 14 and 15

Using DARK ink, draw a double heavy line under the last entry for each team

Using **DARK** ink, circle the score for each team

Using **DARK** ink, draw an '=' in any unused team foul boxes

Using DARK ink, draw an '=' in any unused time-out boxes, including extra periods

Using **DARK** ink, write the number of points scored in that period by each team in the footer. Dash ('-') the overtime score if no overtime is played. Complete the final scores. Write the name of the Winning Team.

Using **DARK** ink, record in brackets after the name of the winning team, the time (to the nearest minute) in which the game ended

Using **DARK** ink, draw a thick line between player and coach foul spaces that have been used and those that have not. This line should continue to the last player entry.

Using DARK ink, rule through any unused player and coach foul boxes and any unused 'Player In' spaces

Using DARK ink, draw a line in the Captain's Signature Under Protest box if this is not used.

Using DARK ink, table officials sign the scoresheet (Scorer last), followed by the umpires and finally the Crew Chief. Draw a diagonal line from under the last entry for each team to the bottom of the current column occupied by each

team.

# **EXAMPLE SCORESHEET 2A, B, C and D**

### **Commissioners V Statisticians**

The 4 versions of this scoresheet explore 3 different situations regarding a tied score at the end of <mark>the</mark> 4<sup>th</sup> quarter.

Example 2A is tied at the end of the 4<sup>th</sup> quarter and requires 1 period of overtime.

Example 2B is tied at the end of the 4<sup>th</sup> quarter and at the end of the first overtime and therefore requires a second overtime.

Example 2C is tied at the end of the 4<sup>th</sup> quarter, at the end of the first and second overtimes and therefore requires a third overtime. This example also shows the process for a game which uses all available space on the BE Traditional Scoresheet and requires the scorer to go back into a previous column.

Example 2D is the first-leg of a two-legged (aggregate score) match, as a result no Overtime is played. Player Technical Fouls are also introduced in these examples.

	SCORESHEET FORMATS				
Basketball England Traditional Scoresheet	Basketball England Running Scoresheet	FIBA Scoresheet	IWBF Scoresheet	FIBA Digital Scoresheet	
			$\mathbf{X}$		

	MATCH INFORMATION				
Team A	Commissioners	Vest Colour: White			
Team B	Statisticians	Vest Colour: Blue			
Competition	Officials' Cup 201 <mark>8</mark>				
Date	10 <sup>th</sup> September 201 <mark>8</mark>				
Tip-off Time	14:15				
Game No.	02				
Venue	EIS, Sheffield				
Commissioner	Control, I.N. (GBR)				
Crew Chief	Europe, W. (GRE)				
Umpire 1	Africa, X. (RSA)				
Umpire 2	Asia, Y. (CHN)				
Scorer	North, M.				
Assistant Scorer	East, S.				
Timer	South, B.				
Shot Clock Op.	West, J.				

TEAM LISTS					
Licence No.	Player's Name	No.	Licence No.	Player's Name	No.
	COMMISSIONERS			STATISTICIANS	
304	China, A.	4	862	France, L.	3
319	India, B.	5	844	Italy, M.	4
306	Indonesia, C.	6	806	Spain, N.	5
323	Brazil, D.	7	811	Kenya, O.	6
309	Nigeria, E.	8	822	Argentina, P.	7
336	Russia, F.	9	877	Poland, Q.	8
374	Japan, G.	10	833	Canada, R.	9
366	Mexico, H.	11	832	Peru, S	11
381	Germany, I.	12	839	Malaysia, T.	14
344	Turkey, J.	15			
942	Australia, K.	Coach	933	Holland, U.	Coach
<u> </u>		Couch	977	Greece, V.	A.Coach

	PLAY-BY-PLAY GAME SCRIPT	
Game Time	Action	Note No.
-40:00	Both coaches present their team lists to the Scorer	
-10:00	The scorer receives the following information:	
	Captains: Team A-4; Team B-9	
	Starting 5: Team A - 4, 7, 9, 12, 15; Team B - 3, 6, 8, 9, 14	
	Both coaches sign the scoresheet	
	1 <sup>st</sup> Quarter	
10:00	The Teams line up for the tip-off in the directions Team B shooting towards the left of the scorer's	
	table and Team A shooting to the right.	
	Game tips off, possession is controlled by Team A	
9:20	A7 scores 2 points	
9:02	B3 scores 2 points	
8:30	A9 scores 3 points	
7:59	B6 scores 2 points	
7:50	A4 leaves the game and is substituted by A11 (Current players on court A7, 9, 11, 12, 15)	
7:31	A11 scores 2 points	
7:03	B6 scores 2 points	
6:39	A12 scores 2 points	
5:22	B6 is fouled by A9	
	B6 leaves the game and is substituted by B4 (Current players on court B3, 4, 8, 9, 14)	
5:09	B4 scores 2 points	
4:44	A7 is fouled by B3 in the act of shooting a 2 point shot, the shot does not enter the basket	
	A7 scores the 1 <sup>st</sup> free-throw	
	A7 misses the 2 <sup>nd</sup> free-throw	
4:22	B9 scores 3 points	
4:18	B3 leaves the game and is substituted by B11 (Current players on court B4, 8, 9, 11, 14)	
4:13	B8 is fouled by A15 in the act of shooting a 2 point shot, the shot does not enter the basket	
	B8 scores both free-throws	
	A7 and A9 are substituted for A5 and A10 (Current players on court A5, 10, 11, 12, 15)	
3:50	A10 scores 2 points	
3:39	B9 scores 3 points	
2:57	B11 scores 2 points	
2:39	B11 scores 2 points	
	Team A is granted a time-out	
1:40	A15 leaves the game and is substituted by A7 (Current players on court A5, 7, 10, 11, 12)	
1:30	A5 scores 2 points	

	A F sector 2 projecto	
1:02	A5 scores 3 points	-
0:28	B9 is fouled by A7 in the act of shooting a 2 point shot, the shot does not enter the basket	
	B9 misses the 1 <sup>st</sup> free-throw	
	B9 scores the 2 <sup>nd</sup> free-throw	
0:00	1 <sup>st</sup> Quarter Ends	
	Score: Team A-17; Team B-21	
	2 <sup>nd</sup> Quarter	
	A4, 6, 7, 10, 11 and B6, 7, 10, 11, 15 enter the court to begin the 2 <sup>nd</sup> quarter	
10:00	2 <sup>nd</sup> Quarter begins	
9:19	A4 scores 2 points	
8:44	B6 scores 2 points	
8:13	A7 scores 3 points	
7:42	B6 scores 3 points	
7:27	A10 is fouled by B6 in the act of shooting a 2 point shot, the shot does not enter the basket	
	A10 scores both free-throws	
	B6 leaves the game and is substituted by B4 and A6 leaves the game and is substituted by A9	
	(Current players on court A4, 7, 9, 10, 11 and B4, 7, 10, 11, 15)	
6:55	B4 is fouled by A9 in the act of shooting a 2 point shot, the shot does not enter the basket	
	B4 misses both free-throws	
6:24	A4 scores 2 points	
5:45	A7 leaves the game and is substituted by A15 and B10 leaves the game and is substituted by B9	
	(Current players on court A4, 9, 10, 11, 15 and B4, 7, 9, 11, 15)	
4:55	B11 scores 2 points	
4:40	A11 is fouled by B9 in the act of shooting a 2 point shot, the shot does not enter the basket	
	A11 scores both free-throws	
4:11	B11 is fouled by A15	
3:30	B7 scores 3 points	
3:00	A10 scores 2 points	
2:51	B9 scores 2 points	
2:25	A15 scores 2 points	
2:02	B11 leaves the game and is substituted by B6 (Current players on court B4, 6, 7, 9, 15)	
1:31	A11 is fouled by B6	
1:18	B9 scores 3 points	
	A11 scores 3 points	
1.00	2 <sup>nd</sup> Quarter Ends	
1:00		
1:00 <b>0:00</b>		
	Score: Team A- 35; Team B- 36	
	Score: Team A- 35; Team B- 36 Half Time Interval	
	Score: Team A-35; Team B-36 Half Time Interval 3 <sup>rd</sup> Quarter	
	Score: Team A- 35; Team B- 36         Half Time Interval         B <sup>rd</sup> Quarter         A4, 5, 7, 9, 11 and B3, 6, 8, 9, 14 enter the court to begin the second half	
0:00	Score: Team A- 35; Team B- 36         Half Time Interval         B <sup>rd</sup> Quarter         A4, 5, 7, 9, 11 and B3, 6, 8, 9, 14 enter the court to begin the second half         3 <sup>rd</sup> Quarter begins	
0:00 10:00 9:20	Score: Team A- 35; Team B- 36         Half Time Interval         3 <sup>rd</sup> Quarter         S <sup>rd</sup> Quarter         A4, 5, 7, 9, 11 and B3, 6, 8, 9, 14 enter the court to begin the second half         3 <sup>rd</sup> Quarter begins         A4 scores 2 points	
0:00 10:00 9:20 9:02	Score: Team A- 35; Team B- 36         Half Time Interval         B <sup>rd</sup> Quarter         S <sup>rd</sup> Quarter         A4, 5, 7, 9, 11 and B3, 6, 8, 9, 14 enter the court to begin the second half         3 <sup>rd</sup> Quarter begins         A4 scores 2 points         A11 scores 2 points	
0:00 10:00 9:20 9:02 8:30	Score: Team A- 35; Team B- 36         Half Time Interval         B <sup>rd</sup> Quarter         State of the second half         3 <sup>rd</sup> Quarter begins         A4 scores 2 points         A4 scores 2 points         A11 scores 2 points         B3 score 3 points	
0:00 10:00 9:20 9:02	Score: Team A- 35; Team B- 36         Half Time Interval         B <sup>10</sup> Quarter         B <sup>10</sup> Quarter         A4, 5, 7, 9, 11 and B3, 6, 8, 9, 14 enter the court to begin the second half         3 <sup>rd</sup> Quarter begins         A4 scores 2 points         A11 scores 2 points         B3 score 3 points         B8 is fouled by A5 in the act of shooting a 2 point shot, the shot does not enter the basket	
0:00 10:00 9:20 9:02 8:30	Score: Team A- 35; Team B- 36         Half Time Interval         3" Quarter         3" Quarter         A4, 5, 7, 9, 11 and B3, 6, 8, 9, 14 enter the court to begin the second half         3" Quarter begins         A4 scores 2 points         A11 scores 2 points         B3 score 3 points         B8 is fouled by A5 in the act of shooting a 2 point shot, the shot does not enter the basket         B8 scores both free-throws	
0:00 10:00 9:20 9:02 8:30	Score: Team A- 35; Team B- 36         Half Time Interval         3" Quarter         3" Quarter         A4, 5, 7, 9, 11 and B3, 6, 8, 9, 14 enter the court to begin the second half         3" Quarter begins         A4 scores 2 points         A11 scores 2 points         B3 score 3 points         B8 is fouled by A5 in the act of shooting a 2 point shot, the shot does not enter the basket         B8 scores both free-throws         A5 leaves the game and is substituted by A6 and B9 leaves the game and is substituted by B4	
0:00 10:00 9:20 9:02 8:30	Score: Team A- 35; Team B- 36         Half Time Interval         B <sup>rd</sup> Quarter         S <sup>rd</sup> Quarter         A4, 5, 7, 9, 11 and B3, 6, 8, 9, 14 enter the court to begin the second half         3 <sup>rd</sup> Quarter begins         A4 scores 2 points         A4 scores 2 points         A4 scores 2 points         B3 score 3 points         B8 is fouled by A5 in the act of shooting a 2 point shot, the shot does not enter the basket         B8 scores both free-throws         A5 leaves the game and is substituted by A6 and B9 leaves the game and is substituted by B4 (Current players on court A4, 6, 7, 9, 11 and B3, 4, 6, 8, 14)	
0:00 10:00 9:20 9:02 8:30 8:17	Score: Team A- 35; Team B- 36         Half Time Interval         3" Quarter         3" Quarter         A4, 5, 7, 9, 11 and B3, 6, 8, 9, 14 enter the court to begin the second half         3" Quarter begins         A4 scores 2 points         A11 scores 2 points         B3 score 3 points         B8 is fouled by A5 in the act of shooting a 2 point shot, the shot does not enter the basket         B8 scores both free-throws         A5 leaves the game and is substituted by A6 and B9 leaves the game and is substituted by B4	
0:00 10:00 9:20 9:02 8:30 8:17 7:40	Score: Team A- 35; Team B- 36Half Time Interval8" Quarter8" QuarterA4, 5, 7, 9, 11 and B3, 6, 8, 9, 14 enter the court to begin the second half3" Quarter beginsA4 scores 2 pointsA4 scores 2 pointsA11 scores 2 pointsB3 score 3 pointsB8 is fouled by A5 in the act of shooting a 2 point shot, the shot does not enter the basketB8 scores both free-throwsA5 leaves the game and is substituted by A6 and B9 leaves the game and is substituted by B4(Current players on court A4, 6, 7, 9, 11 and B3, 4, 6, 8, 14)A6 is fouled by B4 in the act of shooting a 2 point shot, the basket is successfulA6 is rouled by B4 in the act of shooting a 2 point shot, the basket is successfulA6 is rouled by B4 in the act of shooting a 2 point shot, the basket is successfulA6 is rouled by B4 in the act of shooting a 2 point shot, the basket is successfulA6 scores the free-throw	
0:00 10:00 9:20 9:02 8:30 8:17 7:40 6:20	Score: Team A- 35; Team B- 36Half Time Interval3" Quarter3" QuarterA4, 5, 7, 9, 11 and B3, 6, 8, 9, 14 enter the court to begin the second half3rd Quarter beginsA4 scores 2 pointsA4 scores 2 pointsA11 scores 2 pointsB3 score 3 pointsB8 is fouled by A5 in the act of shooting a 2 point shot, the shot does not enter the basketB8 scores both free-throwsA5 leaves the game and is substituted by A6 and B9 leaves the game and is substituted by B4(Current players on court A4, 6, 7, 9, 11 and B3, 4, 6, 8, 14)A6 is fouled by B4 in the act of shooting a 2 point shot, the basket is successfulA6 scores the free-throwB14 is fouled by A4	
0:00 10:00 9:20 9:02 8:30 8:17 7:40	Score: Team A- 35; Team B- 36         Half Time Interval         3" Quarter         A4, 5, 7, 9, 11 and B3, 6, 8, 9, 14 enter the court to begin the second half         3" Quarter begins         A4, 5, 7, 9, 11 and B3, 6, 8, 9, 14 enter the court to begin the second half         3" Quarter begins         A4 scores 2 points         A4 scores 2 points         A11 scores 2 points         B3 score 3 points         B8 is fouled by A5 in the act of shooting a 2 point shot, the shot does not enter the basket         B8 scores both free-throws         A5 leaves the game and is substituted by A6 and B9 leaves the game and is substituted by B4 (Current players on court A4, 6, 7, 9, 11 and B3, 4, 6, 8, 14)         A6 is fouled by B4 in the act of shooting a 2 point shot, the basket is successful A6 scores the free-throw         B14 is fouled by A4         A9 is fouled by A4	
0:00 10:00 9:20 9:02 8:30 8:17 7:40 6:20 5:51	Score: Team A-35; Team B-36Half Time Interval3" Quarter3" QuarterA4, 5, 7, 9, 11 and B3, 6, 8, 9, 14 enter the court to begin the second half3" Quarter beginsA4 scores 2 pointsA11 scores 2 pointsB3 score 3 pointsB3 score 3 pointsB8 is fouled by A5 in the act of shooting a 2 point shot, the shot does not enter the basketB8 scores both free-throwsA5 leaves the game and is substituted by A6 and B9 leaves the game and is substituted by B4(Current players on court A4, 6, 7, 9, 11 and B3, 4, 6, 8, 14)A6 is fouled by B4 in the act of shooting a 2 point shot, the basket is successfulA6 scores the free-throwB14 is fouled by A4A9 is fouled by B4B4 leaves the game and is substituted by B9 (Current players on court B3, 6, 8, 9, 14)	
0:00 10:00 9:20 9:02 8:30 8:17 7:40 6:20 5:51 5:25	Score: Team A- 35; Team B- 36Half Time Interval3" Quarter3" QuarterA4, 5, 7, 9, 11 and B3, 6, 8, 9, 14 enter the court to begin the second half3" Quarter beginsA4 scores 2 pointsA11 scores 2 pointsB3 score 3 pointsB3 score 3 pointsB8 is fouled by A5 in the act of shooting a 2 point shot, the shot does not enter the basketB8 scores both free-throwsA5 leaves the game and is substituted by A6 and B9 leaves the game and is substituted by B4(Current players on court A4, 6, 7, 9, 11 and B3, 4, 6, 8, 14)A6 is fouled by B4 in the act of shooting a 2 point shot, the basket is successfulA6 scores the free-throwB14 is fouled by A4A9 is fouled by B4B4 leaves the game and is substituted by B9 (Current players on court B3, 6, 8, 9, 14)B6 scores 2 points	
0:00 10:00 9:20 9:02 8:30 8:17 7:40 6:20 5:51 5:25 5:09	Score: Team A-35; Team B-36         Half Time Interval         3"Quarter         Score: 7, 9, 11 and B3, 6, 8, 9, 14 enter the court to begin the second half         3"Quarter begins         A4, 5, 7, 9, 11 and B3, 6, 8, 9, 14 enter the court to begin the second half         3"Quarter begins         A4 scores 2 points         A11 scores 2 points         B3 score 3 points         B8 is fouled by A5 in the act of shooting a 2 point shot, the shot does not enter the basket         B8 scores both free-throws         A5 leaves the game and is substituted by A6 and B9 leaves the game and is substituted by B4 (Current players on court A4, 6, 7, 9, 11 and B3, 4, 6, 8, 14)         A6 is fouled by B4 in the act of shooting a 2 point shot, the basket is successful         A6 scores the free-throw         B14 is fouled by A4         A9 is fouled by B4         B4 leaves the game and is substituted by B9 (Current players on court B3, 6, 8, 9, 14)         B6 scores 2 points         A7 scores 3 points	
0:00 10:00 9:20 9:02 8:30 8:17 7:40 6:20 5:51 5:25 5:09 4:46	Score: Team A- 35; Team B- 36         Half Time Interval         Structure         Structure         Structure         A4, 5, 7, 9, 11 and B3, 6, 8, 9, 14 enter the court to begin the second half         Structure         Structure         A4, 5, 7, 9, 11 and B3, 6, 8, 9, 14 enter the court to begin the second half         Structure         A4 scores 2 points         A11 scores 2 points         B3 score 3 points         B8 is fouled by A5 in the act of shooting a 2 point shot, the shot does not enter the basket         B8 scores both free-throws         A5 leaves the game and is substituted by A6 and B9 leaves the game and is substituted by B4 (Current players on court A4, 6, 7, 9, 11 and B3, 4, 6, 8, 14)         A6 is fouled by B4 in the act of shooting a 2 point shot, the basket is successful A6 scores the free-throw         B14 is fouled by A4         A9 is fouled by B4         B4 leaves the game and is substituted by B9 (Current players on court B3, 6, 8, 9, 14)         B6 scores 2 points         A7 scores 3 points         B6 score 2 points	
0:00 10:00 9:20 9:02 8:30 8:17 7:40 6:20 5:51 5:25 5:09	Score: Team A- 35; Team B- 36         Half Time Interval         8" Quarter         A4, 5, 7, 9, 11 and B3, 6, 8, 9, 14 enter the court to begin the second half         3" Quarter begins         A4 scores 2 points         A11 scores 2 points         B3 score 3 points         B8 is fouled by A5 in the act of shooting a 2 point shot, the shot does not enter the basket         B8 scores both free-throws         A5 leaves the game and is substituted by A6 and B9 leaves the game and is substituted by B4 (Current players on court A4, 6, 7, 9, 11 and B3, 4, 6, 8, 14)         A6 is fouled by B4 in the act of shooting a 2 point shot, the basket is successful A6 scores the free-throw         B14 is fouled by A4         A9 is fouled by B4         B4 leaves the game and is substituted by B9 (Current players on court B3, 6, 8, 9, 14)         B6 scores 2 points         A7 scores 3 points         B6 score 2 points         A7 scores 3 points         B6 score 2 points         A4 and A11 leave the game and are substituted by A5 and A8 (Current players on court A5, 6, 7, 8,	
0:00 10:00 9:20 9:02 8:30 8:17 7:40 6:20 5:51 5:25 5:09 4:46	Score: Team A- 35; Team B- 36         Half Time Interval         Structure         Structure         Structure         A4, 5, 7, 9, 11 and B3, 6, 8, 9, 14 enter the court to begin the second half         Structure         Structure         A4, 5, 7, 9, 11 and B3, 6, 8, 9, 14 enter the court to begin the second half         Structure         A4 scores 2 points         A11 scores 2 points         B3 score 3 points         B8 is fouled by A5 in the act of shooting a 2 point shot, the shot does not enter the basket         B8 scores both free-throws         A5 leaves the game and is substituted by A6 and B9 leaves the game and is substituted by B4 (Current players on court A4, 6, 7, 9, 11 and B3, 4, 6, 8, 14)         A6 is fouled by B4 in the act of shooting a 2 point shot, the basket is successful A6 scores the free-throw         B14 is fouled by A4         A9 is fouled by B4         B4 leaves the game and is substituted by B9 (Current players on court B3, 6, 8, 9, 14)         B6 scores 2 points         A7 scores 3 points         B6 score 2 points	

3:16	D2 is fauled by A0 in the est of chapting a 2 naint shot the shot does not enter the hasket	
3:10	B3 is fouled by A9 in the act of shooting a 3 point shot, the shot does not enter the basket B3 misses the 1 <sup>st</sup> free-throw	
	B3 scores the 2 <sup>nd</sup> free-throw	
	B3 scores the 3 <sup>rd</sup> free-throw	
	B3 leaves the game and is substituted by B7 (Current players on court B6, 7, 8, 9, 14)	
2:58	A6 is fouled by B7 in the act of shooting a 2 point shot, the shot does not enter the basket	
	A6 scores both free-throws	
	A5 leaves the game and is substituted by A12 (Current players on court A6, 7, 8, 9, 12)	
1:47	B8 scores 2 points	
1:39	B8 scores 2 points	
0:51	A12 scores 3 points	
0:28	B9 scores 2 points	
0:00	3 <sup>rd</sup> Quarter Ends	
	Score: Team A- 52; Team B- 56	
	4 <sup>th</sup> Quarter	
	No substitutions are made during the interval between the 3 <sup>rd</sup> and 4 <sup>th</sup> quarters	
10:00	4 <sup>th</sup> Quarter begins	
9:27	A6 is fouled by B8	
5.27	A6, A7 and A8 leave the game and are substituted by A5, A10 and 11 and B7 leaves the game and is	
	substituted by B3 (Current players on court A5, 9, 10, 11, 12 and B3, 6, 8, 9, 14)	
8:42		
	B3 scores 2 points	
8:31	B14 is fouled by A5	
	B8 leaves the game and is substituted by B11 (Current players on court B3, 6, 9, 11, 14)	
8:10	A10 scores 2 points	
7:53	A11 scores 3 points	
7:44	B11 scores 2 points	
7:30	B6 is fouled by A9	
	A9 leaves the game and is substituted by A7 (Current players on court A5, 7, 10, 11, 12)	
7:22	A12 scores 3 points	
7:01	A7 scores 3 points	
	Team B is granted a time-out	
	B3 leaves the game and is substituted by B8 (Current players on court B6, 8, 9, 11, 14)	
6:20	B9 scores 2 points	
5:53	B9 scores 3 points	
5:22	A10 scores 2 points	
4:36	B11 scores 2 points	
4:11	B9 is fouled by A11	
	B9 leaves the game and is substituted by B4 (Current players on court B4, 6, 8, 11, 14)	
3:42	A7 scores 2 points	
3:27	A10 is fouled by B4	
1:59	B8 scores 3 points	~
	Team A are granted their first time-out of the second half	1
1:35	A7 is fouled by B11 in the act of shooting a 2 point shot, the shot does not enter the basket	
	A7 scores both free-throws	
0:46	B4 scores 2 points	
0:23	A11 scores 3 points	
	Team B is granted a time-out	
	A12 leaves the game and is substituted by A15 (Current players on court A5, 7, 10, 11, 15)	
0:03	B6 is fouled by A15 in the act of shooting a 2 point shot, the shot does not enter the basket (4 <sup>th</sup>	
0.05	Team Foul to Team A)	
	Team B is granted a time-out	
	B6 scores both free-throws	
	Team A is granted their second time-out of the second half and A5 leaves the game and is substituted by A4 (Current players on court A4, 7, 10, 11, 15)	

1	Example 2A, B & C The game continues into Overtime			<b>Example 2D</b> D is the first-leg of a two-legged (a match, as a result no Overtime is p	
			0:00	Game Ends Score: Team A- 74; Team B- 74 Time: 15:40	9
				Post-game	
0:00	End of <mark>4<sup>th</sup> Quarter</mark> Score: Team A- 74; Team B- 74	2	+2:00	The Table Officials sign the scoresheet	
			+2:30	The Umpires sign the scoresheet	
			+3:00	The Crew Chief signs the scoresheet officially ending the officials' involvement in the game	

		Overt				
	A5, 6, 9, 10, 11 and B3, 4, 6, 11, 14	enter the cour	t to begin Ove	rtime		
5:00	Overtime 1 Begins					
4:20	A5 scores 2 points				(3)	
3:38	B11 scores 3 points					
3:12	A6 is fouled by B4 in the act of shoo	oting a 2 point	shot, the ball o	does not enter the basket (4 <sup>th</sup> team		
	foul)					
	A6 scores the 1 <sup>st</sup> free-throw					
	A6 misses the 2 <sup>nd</sup> free throw					
2:25	B3 scores 3 points					
2:03	A9 scores 3 points					
1:48	A10 scores 2 points					
1:27	B6 is fouled by A5 in the act of shoe	oting a 2 point	shot, the bask	et is successful		
	B6 scores the free-throw					
1:10	Team B is granted a time-out					
0:44	A5 scores 3 points					
0:29	A11 scores 2 points				(4)	
	Coach B requests a time-out					
0:22	B6 scores 2 points					
0:00	B6 releases a shot on the buzzer, the officials are unsure as to whether the shot was released in					
	time. The Crew Chief refer to the Ir	nstant Replay S	System (IRS) fo	or clarification.		
	<u>Example 2B &amp; C</u>			Example 2A		
			0:00	The Instant Replay System shows		
				that the basket was released		
				after the buzzer to end the		
	The lastest Deciles Custom shows			period. The Crew Chief rules that		
	The Instant Replay System shows that the basket was released			the basked does not count.	5	
	<b>before</b> the buzzer to end the					
	period. The Crew Chief grants			Game Ends		
0:00	the basket.	(6)		Score: Team A-87; Team B-85		
0.00	the basket.	U		Time: 16:08		
	End of Overtime 1			Post-game		
	Score: Team A- 87; Team B- 87		+2:00	The Table Officials sign the		
				scoresheet		
			+2:30	The Umpires sign the scoresheet		
			+3:00	The Crew Chief signs the		
				scoresheet officially ending the		
				officials' involvement in the game		

		Overt	ime 2			
	A5, 7, 9, 10, 11 and B3, 4, 6, 11, 14			rtime 2		
5:00	Overtime 2 Begins					
4:31	A7 scores 2 points					
4:19	B6 scores 3 points					
4:00	A11 scores 3 points					
3:40	A7 is fouled by B4 in the act of shoe	oting a 2 point	shot, the shot	does not enter the basket		
	B4 leaves the game and is substitut	ed by B9 (Curr	ent players on	court B3, 6, 9, 11, 14)		
	A7 scores the 1 <sup>st</sup> free-throw					
	A7 misses the 2 <sup>nd</sup> free-throw					
2:55	B14 is fouled by A5. B14 shoots 2 f	ree-throws as	a result of tear	n fouls.		
	B14 scores both free-throws					
	A7 leaves the game and is substitut	ed by A4 (Curi	rent players on	court A4, 5, 9, 10, 11)		
2:26	A4 scores 3 points					
2:01	A9 charges into B9. Team in contro					
1:40	A11 is heard swearing at the officia	l and is charge	d with a techn	ical foul	$\overline{\mathcal{O}}$	
	B3 scores the free-throw					
4.24	B6 and B14 are substituted for B7 a					
1:31	B9 is fouled by A11. B9 shoots 2 fre	ee-throws as a	result of team	touis.		
	B9 scores both free-throws	ad by A7 (Curr	cont playors on	court A 4 E 7 10 11		
1.00	A9 leaves the game and is substitut					
1:09	A10 is fouled by B8 in the act of sho A10 scores both free-throws	boung a 2 poin	t shot, the sho	t does not enter the basket		
1:00	B7 is fouled by A7 in the act of shoe	nting a 3 point	shot the bask	atis successful		
1.00	B7 scores the free-throw	ung a 5 point	Shot, the basic			
	A11 leaves the game and is substitu	ited by A12 (C	urrent players	on court A4 5 7 10 12)		
0:51	A5 scores 2 points		an enepityers			
0:42	B3 scores 3 points					
0:30	A7 scores 3 points					
	Team B is granted a time-out					
	B7 leaves the game and is substitut	ed by B6 (Curr	ent players on	court B3, 6, 8, 9, 11)		
0:27	A4 is fouled by B6 in the act of shoo					
	A4 scores the 1 <sup>st</sup> free-throw					
	A4 misses the 2 <sup>nd</sup> free-throw					
0:20	B9 scores 3 points					
	Team A is granted a time-out					
0:15	A7 is fouled by B11. A7 shoots 2 fr	ee-throws as a	resultofteam	fouls.		
	A7 scores both free throws					
0:10	B3 is fouled by A4. B3 shoots 2 free	e-throws as a r	esult of team f	ouls.		
	B3 scores both free-throws					
0:01	A7 is fouled by B6. A7 shoots 2 free	e-throws as a r	esult of team f	ouls.		
	A7 scores the 1 <sup>st</sup> free-throw					
	<u>Example 2C</u>			<u>Example 2B</u>		
0:01 (cont.)	A7 misses the 2 <sup>nd</sup> free throw		0:01 (cont.)	A7 <u>scores</u> the 2 <sup>nd</sup> free throw		
· · ·			0:00	Game Ends		
				Score: Team A- 108; Team B- 107		
				Time: 16:32		
	Find of Quanting 2			Post-game		
0.00	End of Overtime 2		+2:00	The Table Officials sign the		
0:00	Score: Team A- 107; Team B- 107			scoresheet		
			+2:30	The Umpires sign the scoresheet		
			+3:00	The Crew Chief signs the		
			_	scoresheet officially ending the		
				officials' involvement in the game		

	Overtime 3	
	A4, 6, 7, 9, 10 and B3, 6, 8, 11, 14 enter the court to begin Overtime 3	
5:00	Overtime 3 Begins	
4:50	A9 scores 2 points	
4:24	B3 scores 3 points	
4:02	B14 scores 2 points	
3:38	A7 is fouled by B8. A7 shoots 2 free-throws as a result of team fouls	
	A7 misses both free-throws	
3:10	B6 is fouled by A7 in the act of shooting a 2 point shot, the shot does not enter the basket	
	B6 scores the 1 <sup>st</sup> free-throw	
	B6 misses the 2 <sup>nd</sup> free-throw	
2:50	A10 scores 2 points	
2:41	B3 is fouled by A4 in the act of shooting a 2 point shot, the shot does not enter the basket	
	B3 scores the 1 <sup>st</sup> free-throw	8
	B3 misses the 2 <sup>nd</sup> free-throw	*Traditional
2:37	B8 leaves the game and is substituted by B9 (Current players on court B3, 6, 9, 11, 14)	Only*
2.57		
2:29	A10 leaves the game and is substituted by A12 (Current players on court A4, 6, 7, 9, 12) A4 scores 2 points	
2:29	B6 is fouled by A7. B6 shoots 2 free-throws as a result of team fouls.	
2.20	B6 misses both free-throws	
2:11	B9 is fouled by A12 in the act of shooting a 3 point shot, the shot does not enter the basket.	
2.11	B9 scores the 1 <sup>st</sup> free-throw	
	B9 misses the 2 <sup>nd</sup> free-throw	
	B9 scores the 3 <sup>rd</sup> free-throw	
2:00	A7 is fouled by B3 in the act of shooting a 3 point shot, the shot does not enter the basket	
	A7 scores all 3 free-throws	
	A7 leaves the game and is substituted by A5 (Current players on court A4, 5, 6, 9, 12)	
1:40	B6 scores 3 points	
1:22	B11 is fouled by A5. B11 shoots 2 free-throws as a result of team fouls.	
	A5 leaves the game and is substituted by A15 (Current players on court A4, 6, 9, 12, 15)	
	B11 scores both free-throws	
	Team A is granted a time-out	
0:50	A6 scores 3 points	
0:20	A9 scores 3 points	
	Team B is granted a time-out	
0:03	B11 scores 3 points	
0:00	Game Ends	
	Score: Team A-122; Team B-124	
	Time: 16:49	
	Post-Game	
+2:00	The Table Officials sign the scoresheet	
+2:30	The Umpires sign the scoresheet	
+3:00	The Crew Chief signs the scoresheet officially ending the officials' involvement in the game	

Example 2A-	CLAND OFF ②- Game Continuing into Overtime End of 4 <sup>th</sup> Quarter uld the scores be tied at the end of <mark>the 4<sup>th</sup> quarter, overtime(s)</mark> of 5 minutes are played until the tie can be broken.
Image: Construct of the second half         Image: Consecond half <td< td=""><td>Draw a heavy line under the last entry of the 4<sup>th</sup> Quarter. Note that this is a single line as the game has not ended. DO NOT draw round any player and coach fouls in the 4<sup>th</sup> Quarter. Overtime periods are considered as an extension of the 4<sup>th</sup> quarter, so; DO NOT draw a '=' in any unused team foul boxes Time-outs however DO NOT carry over into Overtime, so, using the Dark Colour, draw an '=' in any unused time-out boxes Write the number of points scored in the 4<sup>th</sup> Quarter in the footer at the bottom of the scoresheet Overtime always begins in the 'Overtime Score' column, so transfer the scores into this column in the same was as half time. NOTE: The teams do not swan baskets at the beginning of</td></td<>	Draw a heavy line under the last entry of the 4 <sup>th</sup> Quarter. Note that this is a single line as the game has not ended. DO NOT draw round any player and coach fouls in the 4 <sup>th</sup> Quarter. Overtime periods are considered as an extension of the 4 <sup>th</sup> quarter, so; DO NOT draw a '=' in any unused team foul boxes Time-outs however DO NOT carry over into Overtime, so, using the Dark Colour, draw an '=' in any unused time-out boxes Write the number of points scored in the 4 <sup>th</sup> Quarter in the footer at the bottom of the scoresheet Overtime always begins in the 'Overtime Score' column, so transfer the scores into this column in the same was as half time. NOTE: The teams do not swan baskets at the beginning of
Time-outs         Periods $1\&2$ $3\&4$ $9/0$ Extra         Elcence No       Players       No       Fould $3@4$ $CHINA$ , A. (CAP) $4X4$ $7$ $304$ $CHINA$ , A. (CAP) $4X4$ $7$ $304$ $CHINA$ , B. $5X2'2'4'$ $7$ $319$ $INDaNESIA, C.$ $6X$ $2'2'4'$ $306$ $INDaNESIA, C.$ $6X$ $2'2'4'$ $306$ $INDaNESIA, C.$ $6X$ $2'2'4'$ $323$ $BRAZIL, D.$ $7'X0$ $7''$ $309$ $NIGERIA, E.$ $8''$ $7'''$ $336$ $RUSSIA, F.$ $9''X54''''$ $7''''$ $374$ $7APAN, G.$ $10X$ $7''''''''''''''''''''''''''''''''''''$	overtime. They remain shooting in the same direction regardless of how many overtime periods are played.
942       Coach: AUSTRALIA, K. KAUJINDO         Team B:       STATISTICIANS         Colour:       0vertime 1, 0:29         "Coach B requests a time-out"         Team B have already used their 1 permitted time-out for this period of overtime. He therefore cannot be granted another.       2 3 6 9         Time-outs       0         Time-outs       2         B have already used their 1 permitted time-out for this period of overtime. He therefore cannot be granted another.       4         Time-outs       2         B have already used their 1 permitted time-out for this period of overtime. He therefore cannot be granted another.       4         Time-outs       2         B have already used their 1       2         B have already used	9869
Licence No Players No we 1 2 3 4 5 862 FRANCE, L. 3 X 4 844 ITALY, M. 4 X 3 5 7 12 806 SPAIN, N. 5 811 KENYA, O. 6 X 3 9 822 ARGENTINA, P. 7 X 8 877 POLAND, Q. 8 X 1 823 CANADA, R. (CAP) 9 X 6 832 PERU, S. 11 X 9 839 MALAYSIA, T. 14X	points scored in overtime in the
933 Coach: MOLLAND, U. UMOUAND, 977 Mathew GREECE, V. UMOUAND, Capitain in case of Protest LIC. NO NAME , SIGNATURE Reforce 1007 EUROPE, W. WEUMODE Umpiro 1 1033 AFRICA, X. OF HELDO Umpiro 2 1077 ASIA, Y. YACIA	Overtime       A       A       B       II

Basketball England, EIS-Sheffield, Coleridge Road, Sheffield, S9 5DA. Tel: 0114 284 1060 Fax: 0114 284 1061 www.basketballengland.co.uk

	Yt			BASKETB	ALL EI	NGLA	ND OFF	ICIAL	sco	DRE	SHEE	T - RI	ли	ING S	COF	RE \	/ER	SIO	N		
	ETBI	LL Con	npetition	OFFICIA	LS	CUP	2016	Tim	e	14:	15	_ 0	Date	10.0	9.	201	6 N	latch	No_C	02	,
	GLAN	r/	С	OMM,S	sian	IER	S	v			S	TAT	īs	Ticu	An	IS					
1	and the second	Venu	ue <u>E/S</u>	SHEFF	ELD		Referee <u>(</u>	URO	PE	, W	Um	pire 1	AF	RICA	X	. ı	Jmpi	ire 2	Asi	A,	Y.
Team	A:	COMM	ISSIC	ONERS				1	Γ			F	RUN	ININ	GS	CC	R	E		19	
Team Fo	ouls		Period		2	X				A	В	A		В	1	4	E	3	Α	E	3
Time-ou	ts		Period	3	4	$\Delta$	$\propto$		7	1	1	6	41	<b>4</b> 8	10	81	81	6	121	121	_
Periods	1&2	2 8=	3 & 4	=910	Extra				-	3	3	2	43 44	48 6		83 84	<b>8</b> 4	6	123	123 124	
Licence	No	27	Players		No Page	1	Fouls 3 4 5		9	6	5	0	45 46	46 6	6	<b>86</b>	88	6	125	125 126	-
304		HINA .		AP)	48	P-			11	2	7	5	47	47	//	Ø	87		127	127	
319		NDIA.	B.		5 ×	P2P	11		12	8	9	- 6	-	48 9		88 89	88 89	-	128	128	-
323		RAZIL,			70	P2 -		-	4		10	10	50	50 3		90	90	-	130	130	
309		IIGERIA			8					11	y G		51	51		91	91		131	131	
336		USSIA,			98	PP	BP-	1	10	12	18 8	(12)		\$2 8		92	92	-	132	132	
374		TAPAN,			10×				-	13	18 8		-	53		93	\$3	_	133	133	
366		EXICO.			IX	P -		-	5	14	14	10	-	54 8	$\mathbb{H}$	94 95	94		134	134 135	-
381		ERMAN			12X	00	B	-		15	15			56 9	H	95 96	98	-	135	135	-
371	- /	URFEI	. J.		15X			1 .	6	GT	17	G	-	57	H	97	97		137	137	-
									2	18	18 11	1 er		\$ 3		98	98		138	138	-
94	2 Co	ach: AUS	TRALI	A, K.	1	-i			4	10	19		59	59		99	99		139	139	
	Assi	stanl.		K	Aun	alo		-		20	20 1	2	ø	00 11		100	100		140	140	
Team	B:	STATIS	TICIA	tals			•	1	-	21	09			61		101	101		141	141	
		<u></u>		<b>N</b>		NA.			Q	2	22	5	-	29	-		102	_	142	142	_
Team Fo	uls		Period		2	XX	XF		10		24	D.		63 64	-		103 104		143	143	_
			Period			M	$\sim$		10	25	25	10	-	-19)			104		144	144	-
Time-out	te .		Period	• WWF	₫ *.	$\sim$	$\mathbf{n}$		4		26			66			105	H	146	146	
Periods	1&2		3 & 4	21010	Extra	10			1	-	27	7		11	-	1	107	H	147	147	-
renous				500		4	1		1		28 1	17		68			108	Ħ	148		
							Fouls	1	1"	29	29	7		69		09	109	$^{++}$	149	149	
Licence	No		Players		No In	1 2	3 4 5		10	38	30	11	70	28		10	110	$\mathbf{T}$	150	150	
862	F	RANCE	, L .		3X	P2-				31	* (7		71	71		111	111		151	151	
844		TALY. 1	м.		4×	PIP	PB		15	32	32	W	7	4		12	112	11	152	152	
806		PAIN, M			5-			•		33	29		-	- 6		-	113	-11	153	153	-
811		ENYA.		~	68	BP		4	0	34	34		-	96	_	-++	114	+	154		_
822		RGENTI		Ρ	TX	12-		1	W.	Ø	35		-	75	-	115	-+	+	155	155	
87		OLAND		[cac]	88	e E		3	1	36	37			76	-		116	-	156	156 157	
833		ANADA		CAPJ		P2-		5	4		38		- 1	78	-		118	-#	157	158	
832		ERU , S	AT		140	12			11	38	30 3			79		119	-	-	159	159	
_ 60-1		ALAISI	A. I.					1	"	40		9	80	13		120			160	160	
								Scores	Per	iod 1	A /	7	в	21	Peri	od 2	A	18	В	15	
								1	Per	iod 3	A	7	в	20	Peri	od 4	A	22		18	
933 97	Co	ach: HOL	ECE	V. U	Tolla	ad		Ext Final Sc	ra Pe			3	B 87	71	Tea	m B			85		_
Captain in								Name o	fwin	nina te	eam: (			SSIC	าง	FK	2.5			:08	:\
	LIC. N	NO	NAME		SI	GNATU	RE	1			C. NO		1-11	NAME		-	.4	SI	GNATUR	_	-
Referee	-	7 EURO	04 M 10 10 10 10 10 10 10 10 10 10 10 10 10			un		Scorer		11	33	No	RTI	H, M				11	Vol	2	-
Umpire 1		3 AFRI			XA	<i>ffr</i>	A .	Timekeep	ber		44			4.0			X	18	sal	_	
Umpire 2	1	7 ASIA		-	YA	SIA		24" Opera	ator		56			G.			F	ta	0	-	•
					7									-		-	Ċ	RG	ANISER	s co	PY

## Example 2A-**BE Running Scoresheet**

### <u>1</u>- Time-outs 4<sup>th</sup> Quarter, 1:59

"Team A are granted their first time-out of the second half" If a team does not use their first time-out before 2:00 remaining in the 4<sup>th</sup> Quarter, they lose their right to this time

This is recorded by inscribing an '=' in the first time-out box of the second half, as shown. 

2- Game Continuing into Overtime End of the 4<sup>th</sup> Quarter

Should the scores be tied at the end of the 4<sup>th</sup> quarter, periods of 5 minutes are played until the tie can <u>be bro</u>ken.

Draw a heavy line under the last entries of the 4<sup>th</sup> Quarter. Note that this is a single line as the game has not ended.

Circle the score at the end of the 4<sup>th</sup> Quarter

DO NOT draw round any player and coach fouls in the 4<sup>th</sup> Quarter. For the purposes of fouls, all Overtimes are considered as an extension of the 4<sup>th</sup> Quarter, so; **DO NOT** draw a '=' in any unused team foul boxes Time-outs however **DO NOT** carry over into Overtime, so, using the Dark Colour, draw an '=' in

any unused time-out boxes

Write the number of points scored in Period 4 in the footer at the bottom of the scoresheet



24.

2 1. & 2.

¥

### Overtime is considered as a continuation of the 4<sup>th</sup> Quarter, therefore overtime minutes continue from the end of the 4<sup>th</sup> Quarter; minute 1 of OT1 is therefore the 11<sup>th</sup> minute and so

(3)- Overtime Minutes

(5)- End of Game Procedures for a Game Requiring Overtime Completing the scoresheet for a game that required overtime is the same as completing the scoresheet for a game in which Overtime was not required, with the following exceptions:

Write the **<u>combined</u>** number of points scored in overtime in the footer of the scoresheet, the final score, the Winning Team and the time at which the game ended in brackets after the name of the winning team.

See Example 1 for End of Game nrocedures



(4)- Time-outs Overtime 1, 0:29

"Coach B requests a time-out" Team B have already used their 1 permitted time-out for this overtime. He therefore cannot be granted another.

BE Traditional Scoresheet RS STATISTICIANS	216 Match No 02
BE Traditional Scoresheet RS STATISTICIANS	
Team A: COMMISSIONERS	OVERTIME SCORE
Colour:       WHITE         Team Fouls       Period 1 5600 2 46 40 40 40 40 40 40 40 40 40 40 40 40 40	611
Period 3 2 4 7 4 4 2 3 6 0 Rule under the last entry with a single Time-outs Periods 1 & 2 3 & 4 9 0 Extra 20 4 1 0 the allocated time-out box, if this is not	980
Licence No     Players     Fouls       304     CHINA A. (CAP)     4X       4X     12     3       4X     10	5)8515 11,87 6 8
306       INDONESIA.C.       In that overtime         323       BRAZIL.D.       7 X019         309       NICERIA.E.       B	78916 (1)92
336 RUSSIA, F. 722473 374 JAPAN, G. 162 366 MEXICO, H. 112679 381 GERMANY, I. 128 128 128 128 128 128 128 128	7 - 18 14 91 (4) 96
344       TURKEY, J.       15 8 6 6 10       1 4 19       9 5 6         02       0       2 3 58       0 22       0 5 7 3         2 <sup>nd</sup> Overtime, 1:40       2 6 28       0 28       0 57 3	9313 974 975
A player technical foul is recorded by writing the minute with an superscript 'T', in this case 4 <sup>T</sup> . This is also repeated in the Team Fouls Section, if space	1097 1098 7199
allows. Colour: BLUE 1065 1065 1065	510020 3102
Team Fouls         Period         1         2         3         6         9         7         7         9         8         70         10         9         8         70         10         9         8         70         10 <td>4.10<del>1</del> 4 9.105</td>	4.10 <del>1</del> 4 9.105
Time-outs Periods 1 & 2 3 & 4 3 10 10 Extra 1420  Fouls  9 338  9 338  7 6  10 4-72  007  0072  007 007  007  007 007  0	7 105 7 106 3 106 3 107
Licence No Players No Puer 1 2 3 4 5 6 4 74 -	7 107 7108
844 ITALY, M. 4×3571217 806 SPAIN, N. 5 811 KENYA. O. 6×397822- \$22 ABGENTINA. P. 7×18	
\$22. ARGENTINA, P.       7 X8         877 POLAND, Q.       8 X1 M         823 CANADA, R. (CAP)       9 X6         \$32. PERU, S.       11 × 920         \$39 MALAYSIA, T.       148	
Scores Period 1 A <u>17</u> B <u>21</u> Period 2 A <u>1</u> Period 3 A <u>17</u> B <u>20</u> Period 4 A <u>2</u> Overtime A <u>34</u> B <u>33</u>	12 1/8
977     Anderset     GREECE, V.     UMOUAnd     Final Score:     Team A 108     Team B 1       Captain in case of Protest     Name of winning team:     COMMISSIONERS	07 (16:32)
LIC. NO     NAME     SIGNATURE     LIC. NO     NAME       Referee     1007     EUROPE. W.     WEUNDE     Scorer     1133     NORTH. M.     M       Umpire 1     1033     AGRICA, X.     XAME     Timesteeper     1144     SOUTH, D.     U       Umpire 2     1077     ASIA, Y.     YACIA     24" Operator     1156     WEST, G.     C	SIGNATURE MOM POUCH

Basketball England, EIS-Sheffield, Coleridge Road, Sheffield, S9 5DA. Tel: 0114 284 1060 Fax: 0114 284 1061 www.basketballengland.co.uk

Example 2B-	US' CUP 20th	CIAL SCO	4:15	G- Entering Multiple     Date     Action of the still tied at the end	Overtime <mark>s</mark> 6 Match No <u>02</u>
BE Running Scoresh	STONERS	v		Overtime of 5 minutes mu order to record this, complete	
Venue EIS, SHEFF	IELD Referee	UROPE,		Rule under the last en Inscribe an '=' in the a	
Team A: COMMISSIONERS			Do N	this is not taken. NOT:RUNNING SCO	DRE
Team Fouls Period 1	2	11	В		sed team foul spaces
Period 3				overtime (Since Overtime i	
Time-outs Periods 1&2 8 3&4 910	Extra 20	7	2 2 3	continuation of the 4 <sup>th</sup> quar Write the number of p	100 100
			4/6	overtime in the footer	84 124 124
Licence No Players	No Puger h 1 2 3 4 5	y y	6 8 6	46 46 86	127         125           86         126         126
304 CHINA, A. (CAP)	4XPB	11	7 7	5 97 47 11 8	88 127 127
319 INDIA, B.	5×12 P 1, 12-		8 8 4	6 48 45 9 88	88         128         128           89         129         129
306 INDONESIA, C. 323 BRAZIL, D.	7XBB	7	10	50 50 3 90	90 6 130 130
309 NIGERIA, E.	8		11 11 9	51 51 91	<b>4</b> 131 131
336 RUSSIA, F.	9 XPBBP-	10	12 18 8	12 52 82 8 (1) 2	<ul> <li>■ 14</li> <li>132</li> <li>132</li> </ul>
374 JAPAN, G.	10×		13 18 8	53 53 7 •	<b>3</b> 133 133
366 MEXICO. H.	II × PTIP	5	14 14	10 5 55 94 55 55 95	<b>9</b> 134 134 <b>5 9</b> 135 135
381 GERMANY, 1.	12 2 0 0 0		15 15 16 16 9	55 55 95	96 136 136
344 TURKEY, J.	13 12 12	(R)	17 17	(1) 57 10 -	97 137 137
			18 18 //	58 58 3 10 3	98 7 138 138
942 Coach: AUSTRALIA, K.		4	19 19	59 59 99	• <b>7</b> 139 139
Assistant Country	Autrala		20 20 11	12 0 00 11 5 100	100 140 140
Team B: STATISTICIANS,			21 2 9	61 61 101	101 141 141
		$\Box$	2 22	62 68 9 102	102 3 142 142
Team Fouls (7)- Player Technical Fouls In 2 <sup>nd</sup> Overtime, 1:40		10		7 2 63 (7) 123	103 143 143
A player technical foul is recorded by writing 'T', follow	red .	10	24 25 25	64 64 <b>4 4</b>	104 144 144 105 (9) 145 145
by the number of free-throws, in this case $T_1$ .			26 26		16 3 146 146
This is also recorded in the Team Foul Section. *NOTE*	Extra 1420	4	27	7 8 8 11 7 -	2 147 147
The penalty for a player technical foul in FIBA is normall			· 28 11	7 8 68 7 6	108 148 148
free-throw and possession of the ball.	Fouls	1 1"	29 29	7 • 69 109	109 149 149
However, under the IWBF Wheelchair Basketball rules there are circumstances when a player technical foul h	1 1 1 2 3 4 5	10	38 30	70 20 8 110	10 150 150
higher penalty (Lifting Fouls). As a result, in a game of			31 21 2	71 71 111	1 1 151 151
8 Wheelchair Basketball a $T_2$ or a $T_3$ is possible.	4×PPPBB	15	32 32	112 7 4 112	
806 SPAIN, N.	5		33 38 9		113 153 153
The only exception to this is during the cancelling of eq			34 34	4006 114 75 75 115	
penalties, in which there will be no free-throws.	7 × /2		36 (36) (9) 36 (36) (9)		
877 POLAND, Q.	8×P.P2	4	37 37	6 - 7 0 17	117 157 157
833 CANADA. R. (CAP)	11×P2P2		38 38	78 78 118	
832 PERU, S. 839 MALAYSIA, T.	14 8 12 12	11	38 38 3	79 79 119	
657 MALAISIA, T			40 0 8	9 20 3 120	120 160 160
		Scores Peri	od 1 A /	7 B 21 Period 2	A 18 B 15
		Peri	od 3 A /	7 B 20 Period 4	A 22 B 18
933 Coach: HOLLAND, U. 11	Molland	Extra Per		4 8 33	/47
977 Count: GREECE, V.	10 maar	Final Score:	Team A	108 Team B	
Captain in case of Protest		Name of winn		OMMISSIONE	
LIC. NO NAME	SIGNATURE		LIC. NO	NAME	SIGNATURE
Referee 1007 EUROPE, W.	NEUROPE	Scorer	1133	NORTH, M.	KINOL
	1. ACA 200	Timeters		CAUTHA	
Umpire 1 1033 AFRICA . X . Umpire 2 1077 ASIA, Y.	XAFPRA	Timekeeper 24" Operator	1144	SOUTH .D. WEST.G.	work .

COPY

-	BASKETBALL ENG	LAND OFFICIAL SO	CORESHEET	2 · · · ·
200	Competition OFFICIALS OUP 2	016	Time 14:15 Date 10.0	9.2016 Match No 02
ENG	Example 2C-115510N E	v <u>· · · · · · · · · · · · · · · · · · ·</u>	STATISTICIANS	3
BE	Traditional Scoresheet Referee	EUROPE, W.	Umpire 1 AFRICA, X.	Umpire 2 ASIA, Y.
[ <b>!</b>		FIRST HA	LF SCORE SECOND HAI	LF SCORE OVERTIME SCORE
Team A:	COMMISSIONERS	B M A	A M B A M B -116X-119-35X-36-	- X 774 X - 74
Colour:	WHITE	32	2411 12 4 37 1	576 //
Team Fouls	Period 1 56 10 2 4 6	643	CU25 11 21 11 39	677
		11 70	322 840	6- 230
	Period 3 2' 4 7' 4 2 3 6 10	<b>66</b> <b>4</b> 12 Ve	8- Returning to a Pr ry rarely a situation occurs when the	
Time-outs	1&2 8 3&4 9/0 Extra 2024	485	the scoresheet. When this oc If during the first half, the first two	
Periods	1&2 8 3&4 9/0 Extra 2024		into the third column	68
Licence No	Players No news 1 2 3 4 5	911	If during the second half, the third and	1187
304	CHINA, A. (CAP) 4X42023-	813		maining space in the first two i.e. do not enter the Overtime
319 306	INDIA, B. 5×2244824 INDONESIA, C. 6×	916 7102	column)	remaining space in the first
323	BRAZIL, D. 7 2019 223	11 18 8	two columns then enter	er the Overtime column
309	NIGERIA, E. 8	• <u>   20</u>	If during Overtime, the Overtime the case in this example), return to the case in this example.	
336	RUSSIA, F. 985473	954	Be careful as the teams may be s	
374	JAPAN, G. IOX	9-10	direction. Should this be the case	
366	MEXICO, H. 11 × 61919 GERMANY, I. 12×	921	Colour, the column headings as sl	hown.
344	TURKEY, J. 15X660		94	A96
- 517		6231 Sh	ould a situation occur where there is presheet then a new scoresheet mus	no remaining space on the
		$\overline{0}$	Continue recording points in the f	<b>St De Stalteu</b> . In this case.
942	Coach: AUSTRALIA, K. MAUSTRALIA	6263	scoresheet513	925
	Coade		Complete the header of the score	sheet (this may need to be
	· · · ·	1024	done after the game has ended) Complete the officials details in the	ne footer
Team B:	STATISTICIANS	4-	Continue to record all fouls on the	
1			the end of the game: Compete the first scoresheet as w	vith any other scoresheet, also;
Colour:	BLUE .	11 28 6	<ul> <li>Ensure the officials sign <u>BOTH</u> sco Complete the scores section, inclu</li> </ul>	
Team Fouls	Period 1 69		BOTH scoresheets.	404
	Period 3 3' 5 8' 4 1 7 9'12	7 181	Ensure both scoresheets are attac	ched together.
		9 33 8 Int	he game requires more than 3 overt	time <mark>s</mark> , continue recording time-
Time-outs	1 & 2 3 & 4 3 10 10 Extra 14.20 5	9369	ts underneath the existing 3 Overtim	he time-out boxes.
Periods	1 & 2 3 & 4 3 10 10 Extra 14 20 25	and mes	673	30
•	- Fouls	AMB	674	7407
Licence No	Players No have 1 2 3 4 5	- 111 × - 114	4-74	7-
862	FRANCE, L. 3X63	4-11323		9 10921
844	ITALY, M. 4 X3 57 12 17	6-		(3)40
806	SPAIN, N. 5	6-		7-22
811	KENYA. O. 683'90'20-	95	<del>╶┼┼┽┥┨┥┊╿┥╿╹</del>	
822 877	ARGENTINA, P. 7 X8 POLAND, Q. 8 X1 42	9116	<del>-}-}-}-}-}-</del>	610
833	CANADA, R. (CAP) 986	7 44		67
832	PERU, S. 11 × 9'20	745		10 1/123
839	MALAYSIA, T. 148	7416		3#
		24(6)19		
		Scores Period 1	A 17 B 21 Period i	
0.00		Period 3	A 17 B 20 Period 4 A 48 B 50	4 A 22 B 18
933	CORCE V UHOURA	Overtime	10-	am R 124
977	Counter GREECE, V. UNOUCH.	Final Score:		earn B_ <u>124</u>
Captain in case	e of Protest	Name of winning team:	STATISTICIANS	(16:49)
1	LIC. NO NAME . SIGNATURE		C. NO NAME	SIGNATURE
	1007 EUROPE, W. WELLODE		33 NORTH, M.	M.Nom.
Umpire 1	1033 AFRICA, X. XAARDA		44 SOUTH, D.	grough .
Umpire 2	1077 ASIA, Y. YACTA.	24" Operator 11	56 WEST, G.	GAGST
				ORGANISER'S COPY

. The	Example 2C-	ALL ENGLAND OFF	CIAL SCO	ORESHEET	- RUNNING SCORE	VERSION
BASKET	BALL Competition OFFICIA	LS'CUP2016	Time	14:15	Date 10.09.201	6 Match No 02
BE	Running Scoreshe	et		~	Team Scoring More than 160	0 Points
1.77		STONERS.	Ver		m may score 160 points in th	
	Venue EIS, SHEFFI	ELD Referee E	UROPE		new scoresheet must be sta cording points <u>starting at 61</u>	
Team A:	COMMISSIONERS			done after t	e header of the scoresheet ( he game has ended)	DRE
Team Fouls	Period 1	2	A+++	-	e officials details in the foot record all fouls on the first s	
Time-outs	Period 3	4	7	Compete the	e first scoresheet as with any officials sign <u>BOTH</u> scoreshee	
Periods 1	82 <b>8</b> 384 <b>9</b> 10	Extra 2024		BOTH scores	44 44 04	84 124 524 (1)
Licence No	Players	No Payer Fouls 1 2 3 4 5	<b>9</b>	6 8 6	scoresheets are attached to es more than 3 overtime <mark>s</mark> , c	86 125 125 . 86 126 126
304	CHINA, A. (CAP)	4 XP BB			the existing 3 Overtime time:	
319	INDIA, B.	5×P2P P1 P2P2		8 8 4	6 48 48 9 88	88 128 128
306	INDONESIA, C.	6 2 0 0 0	14	<b>1</b> 0		89 129 29
323	BRAZIL, D. NIGERIA, E.	$7 \times P_2 B_2 P_2 P_2 -$	1 1	11 11 9	50 <b>30 3</b> 90	90 6 130 30 3 14 131 131
336	RUSSIA, F.	9 XP P2 P2 P-		12 18 8	12 52 52 8 10 2	<b>9</b> 14 132 182
374	JAPAN, G.	10×		13 18 8	53 53 7 8	<b>3</b> 133 133
366	MEXICO, H.	II × PTIP	5	14 14	10 54 54 8 94	<b>9</b> 134 134
381	GERMANY, 1.	120		15 15	55 55 95	<b>5 9</b> 135 135
344	TURKEY, J.	150 BPB		16 16 9	56 56 9 4 %	96 136 136
			5	27 17	(I) 57 57 IO T	97 137 137
			4	18 18 11	58 58 3 10 9	98 (7) 138 138
942	Coach: AUSTRALIA, K.	Autralia	4	19 19	59 59 99	■ <b>7</b> 139 139
		oncorrent		20 20 11	(2) 0 0 11 5 10	100 140 140
Team B:	STATISTICIANS.		G	21 <b>2 9</b> 2 <b>7</b> 22	61 61 101 62 62 9 102	101 141 141 192 3 142 142
Team Fouls	Period 1		10			103 143 143
φ.	Period 3		10	24 25 25	10 58 pt 9 7 10	104         144         144           105         9         145         145
Time-outs		(	4	28 28 6	66 66 7 166	16 3 46 146
Periods 1	82 384 31010	Extra 14 20 25		27	7 2 2 11 7 🕑	<b>3</b> 47 147
						108 148 148
Licence No	Players	No Player In 1 2 3 4 5		29 29 38 30	7 • 69 9 189	109 149 149 140 3 150 150
862	CRANCE	3 × B B	סון ו	31 31 7	70 70 8 110 71 71 10 11	
844	FRANCE, L. ITALY, M.	4×PPPBB	15			112 14 152 152
806	SPAIN, N.	5		33 38 9	73 - 64 13	<b>10</b> 3 6 153 153
811	KENYA, O.	6 × P2 PB P2-		34 34	40067 .	104 3 154 154
822	ARGENTINA, P.	7 × P2	a Ci	35 35	75 75 7 16	<b>16 9</b> 15 <b>5</b> 155
877	POLAND, Q.	8×P P2P2-		36 08 9	5 76 7 16	166 9 156 156
833	CANADA, R. (CAP)	9×12	4	37 37		117 157 157
832	PERU, S.	11 × P2 P2	10	38 38		118 158 158
839	MALAYSIA, T.	148	11	38 38 3	79 79 6 14	149 6 159 159
-				40 40 8	9 8 8 3 120	100 11 160 160
			Scores Per	riod 1 A	7 B 21 Period 2	10 .0
			Per	riod 3 A /	7B20Period 4	A 22 B 18
933 977	Coach: HOLLAND, U. Assistant GREECE, V.	Molland	Extra Pe Final Score:		-8 в 50 _/22 Теат В	124
Captain in cas			Name of win	ning team:	STATISTICIANS	
	IC. NO NAME	SIGNATURE		LIC. NO	NAME	SIGNATURE
	007 EUROPE, W.	NEurope	Scorer	//33	NORTH, M.	MAVOTAL
	D33 AFRICA, X.	XALLICA .	Timekeeper		SOUTH , D.	Loon
Umpire 2 / (	ASIA, Y.	YASIA .	24" Operator	1156	WEST,G.	Ghat .
		/				ORGANISER'S COPY

ORGANISER'S COPY

BASKETBALL ENGL	and official so	ORESHEET		135
Example 2D-CIALS' OUP 20	116	Time 14:15 Date 1	0.09.2016	Match No 02
ENGLAND		STATISTICIA		
BE Traditional Scoresheet	UROPE, W.	Umpire 1 AFRICA	X. Umpire 2	ASIA.Y.
	FIRST HAI	LF SCORE SEC	OND HALF SCORE	OVERTIME SCORE
Team A: COMMISSIONERS	BMA 172	— X — - <b>35</b> X –	B M B X-1	M - X-
Cataur: WHITE	32	4-371		
Team Fouls Period 1 5 6 10 = 2 4 6 ===	643	23	3	·
Period 3 2 4 7 4 2 3 6 10		8	40	
	4129	643		
Time-outs Periods 1 & 2 8 3 & 4 9 10 Extra	485	56	4	<del>}-}-}-</del>
Fouls	7-	248		$\left $
Licence No Players No tauth 1 2 3 4 5	8/2	567		
304 CHINA, A. (CAP) 4X4 319 INDIA, B. 5X22	S 13 7 10 12		-	
306 INDONESIA, C. 6X	216	3	19 ·	
309 NIGERIA, E. 8	11 20	6488		
336 RUSSIA, F. 925473	9 5 4	98	52	
(9)- Completing the Scoresheet for two-legged (aggregate score)	9-10	12000	54	· · ·
Match According to FIBA Rules, for matches played over two legs, no overtime is played should the score be tied at the end of the first leg.	1419	9		
In such situations the scoresheet is completed in exactly the same	623 1 722	1054	586	┝┽┼┼┤
way as any other game however the name of the winning team is entered as '.' in the footer of the scoresheet.	6263	1054 (1)573		
Completing the scoresheet for the second leg of a two-legged	1028	1260	2Q	
match.	4-4	(2)63	62	$\left  - \right  - \left  - \right  - \left  - \right $
responsibility of the organising body to calculate the aggregate total	426	59	65	
Colour: score for each team. Therefore, regardless of the aggregate score, the name of the team that won the <u>second leg</u> is entered in the	11 28 6	1065	67	
Team Fouls footer of the scoresheet. 2 3 6 9 Example	7317 128	7677	70	
1 <sup>st</sup> Leg: Commissioners 80-75 Statisticians 2 <sup>nd</sup> Leg: Statisticians 94-92 Commissioners	1 1030	768		
(Aggregate Score: Commissioners 172-169 Statisticians)	9388	76	72	
is still entered as the name of the winning team on the scoresheet for	9369	072 61	72	
the second leg. Fouls		6	24	
Entering Overtime when the score is NOT tied		4-74	<b>≠</b>	
1 <sup>st</sup> Leg: Commissioners 73-80 Statisticians				
8/ (Aggregate Score: Commissioners 157-157 Statisticians)				
The second-leg will enter overtime at a score of 77-84.				
82 score was tied at the end of the 4 <sup>th</sup> quarter. 82 Still record the name of the winning team as the team that won the		┥┥┥┥┥		
COMPARENT Second leg.		<del>┫┥┥┥╷╹┥╋╶╋╸</del>		
	Scores Period 1	C 17 B 21	Period Z A 18	B 15
9.33 Conch: HOLLAND, U. 11/4 11	Period 3	<u>17</u> <u>B</u> 20 F	Period 4 A 22	B_18
9.33 Coach: HOLLAND, U. UMolland	Final Score:	Team A_74_	Team 8 74	
Captain in case of Protest	Name of winning team:			(15:40)
LIC. NO NAME . SIGNATURE Refored 1007 EUROPE, W. WEURODE	LIC. Scorer 1/3		SIGN M N/F	NATURE
Umpire 1 1033 AFRICA, X. WARDER	Timekeeper 114	4 SOUTH, D.	Qfor	gh .
Umpire 2 1077 ASIA, Y. YACA	24" Operator 115	WEST, G.	GAG	ORGANISER'S COPY

2

BASK	BE R	Example unning So	BASKETBA 2D- OFFICIA Coresho		CONTRACTOR AND ADDRESS				5	Date		9201		ON ch No <u>C</u>	12
		Venue <u>E/S</u> ,					ΡE,	W.					Jmpire	2_AS	A,Y.
Team	A: C	OMMISSIC	NERS			1				RU	NNING	s sco	DRE		
Team Fou	uls	Period		2	X		A		В	Α	В	Α	В	A	В
		Period	3	4 🗙	XXX			1	1	6 4	• 8	81	81	121	121
Time-outs	S						7		23	6 •	42	82	82	122	
Periods	1&2	3&4	=910	Extra			ŀ	3 3	3	43	48 6	83	83 84	123	
		21		AL Pare	Fouls	1	9	-	5	7 15	156	85	85	125	
<sup>*</sup> Licence N	NO .	Players		No in 1	2 3 4 5			6	6	46	46	86	86	126	
304		NA. A. (C)	4 <i>P)</i>	40P			11		7	5 1	47	87	87	127	127
319		NA, B.		5×B	2	3		8	4	6 *	18 14	88	88	128	
306		ONESIA, C		64		-	12		9	6 · · · · · · · · · · · · · · · · · · ·	49 <u>3</u> 50 <u>3</u>	89	89 90	129	
323		AZIL, D. ERIA, E.		8-				-	19	50	51	91	91	130	
336		SSIA, F.		9 QP	BBP		10	-	. 8	1202	52 8	92	92	132	132
374		PAN.G.		10×				13 1	. 8	53	53	93	93	133	133
366		ICO, H.		IXP			5	14 1	4	10\$	54 8	94	94	134	134
		pleting the Scoreshe	eet for two-lege	red (aggrega	te score)			15 1	5	55	55	95	95	135	135
344	TUA		match			•		16 1	69	56	58 9	96	96	136	136
	Accord	ing to FIBA Rules, for	r matches playe	d over two l	egs, no		5)	4	7	(I) F	57	97	97	137	
		played should the s							8 11	58	\$3	98	98	138	
942		tuations the scoresh ny other game howe					4		9	59	59	99	99	139	
_	Contin	entered as '-' in the				1		20 2		12 0	61	100	100	140	
Team	<del>۵:</del> د	TATISTICIA	tas.		}			-	2	61	\$ 9	101	101	141	
	Comple	ting the scoresheet		leg of a two	-legged	1	L'A	2 2	11	-	63 7	102	102	142	
Team Fou			match.			Ń		2 2		64	64	104	104	144	144
		oresheet is a record lity of the organising				1		25 2		10 58	\$9)	105	105	145	
		each team. Therefo				1	4	28 2	16	66	66	106	106	146	146
Periods	the nam	ne of the team that w	von the <u>second</u>	leg is entere	ed in the		1	. 2	-	7 1	11	107	107	147	147
renous			f the scoresheet				11	. 2	8 11	7 .	68	108	108	148	148
		1 <sup>st</sup> Leg: Commissi	<u>Example</u> iopore 80 75 Sta	tisticians	Fouls	1 '		29 2		7.	69	109	109	149	149
Licence	NO	2 <sup>nd</sup> Leg: Statisticia			2 3 4 5		10	38 3	0	70	28	110	110	150	150
862	(Ag	gregate Score: Comr	missioners 172-1	169 Statistici	ans)		1	31 3	10	71	71	111	111	151	151
844	ven thoug	h Commissioners wo	on on aggregate	e score, 'STA	TISTICIANS'		15	32 3	-	WX	74		112	152	
	s still ente	red as the name of the	he winning tean second leg.	n on the sco	resheet for	1		33 3		73		113		153	
811	KE	NYA, O.	second leg.	6XB				34 3		40	06	114	114	154	
822	AR	Entering Overtime	when the score	is NOT tied		1		30 3	_	75	75	115	115	155	
871		AND, Q.	Example	PAC.				36 37 3	<u> 1</u> 0	76	77		116	150	156
833	CAN	1 <sup>st</sup> Leg: Commissi	ioners 73-80 Sta	atisticians				38 3		78	78	118			158
832		2 <sup>nd</sup> Leg: Statisticia gregate Score: Comr						38 3	13	No	79	119			159
839		e second-leg will enter			the state of the local division in which the local division in which the local division in the local division	1	11	40		80	80	120	120		160
		tion, continue the s	coresheet as no	rmal and as		Scores	Perio	d 1	A /	7 в	21	Period 2	A /	8 B	15
		score was tied at t					Perio	d 3	A	7 в	20	Period 4	A 2		18
933	Still recor	d the name of the w se	inning team as t cond leg.	ne team tha	it won the	Ext	ra Peri	ods	A -	В				-	
977	Coach:	GREECE .	V. 07	101100		Final Sc	ore:	Team	A	7.	4	Team B	_	14	_
Captain in	case of Pr	otest			-	Name o	fwinn	ina tes	im:	·				(15	:40)
	LIC. NO	NAME		SIGNA	TURE	iname u	1	LIC.			NAME			SIGNATUR	
Referee		EUROPE , W		WE.	mo.	Scorer	-+	113		NOR	TH, M		M	Non	2
Umpire 1		AFRICA X		NACO	rea .	Timekeep	er	114			TH .D		Ø	bul	-
Umpire 2		ASIA. Y.		VASI	4.	24" Opera	ator	115		WES			GI	ALC)	- ·
		the second s		1									OR	GANISER	S COPY

# **EXAMPLE SCORESHEET 3**

# **Tournament Directors V Members of the Jury**

This example is an example of a Complex Game Scenario.

In this example a team does not present five players ready to play 15 minutes after the scheduled start time.

	S	CORESHEET FORMAT	S	
Basketball England	Basketball England			FIBA
Traditional	Running	FIBA Scoresheet	IWBF Scoresheet	Digital
Scoresheet	Scoresheet			Scoresheet
$\mathbf{\mathbf{X}}$		$\mathbf{X}$	$\mathbf{X}$	$\mathbf{X}$

	MATCH INFORMATIO	N
Team A	Tournament Directors	Vest Colour: White
Team B	Members of the Jury	Vest Colour: Brown
Competition	Officials' Cup 201 <mark>8</mark>	
Date	10 <sup>th</sup> September 201 <mark>8</mark>	
Tip-off Time	19:45	
Game No.	03	
Venue	EIS, Sheffield	
Commissioner	Ireland, D. (IRE)	
Crew Chief	England, L. (GBR)	
Umpire 1	Scotland, E. (GBR)	
Umpire 2	Wales, C. (GBR)	
Scorer	North, M.	
Assistant Scorer	East, S.	
Timer	South, B.	
Shot Clock Op.	West, J.	

		TEAN	1 LISTS		
Licence No.	Player's Name	No.	Licence No.	Player's Name	No.
	TOURNAMENT DIRECTORS	5		MEMBERS OF THE JURY	
950	Blue, A.	2			
951	Red, B.	7			
952	Green, C.	11			
953	Yellow, D.	13			
954	Purple, E.	17			
955	Brown, F.	26			
956	Black, G,	42			
957	White, H.	96			
996	Gold, I.	Coach			Coach
		A.Coach			A.Coach

	PLAY-BY-PLAY GAME SCRIPT	
Game Time	Action	Note No
-40:00	Team A present their team list to the Scorer	
-10:00	The scorer receives the following information:	
	Captains: Team A-11 (Court Captain: No. 2)	
	Starting 5: Team A- 2, 13, 26, 42, 96.	
	Coach A signs the scoresheet	
19:45	SCHEDULED TIP-OFF TIME	
+15:00	At 20:00, 15 minutes after the scheduled tip-off time, and after receiving no communication from Team B, the Crew Chief awards the game to Team A due to Team B being unable to field five players ready to play 15 minutes after the scheduled tip-off time.	
	Game Ends Score: Team A- 20; Team B- 0	
	Time: 20:00	
	Post-Game	
+2:00	The Table Officials sign the scoresheet	
+2:30	The Umpires sign the scoresheet	
+3:00	The Crew Chief signs the scoresheet officially ending the officials' involvement in the game	

### NOTE:

For this example, only the Basketball England Scoresheet is shown. Completing the other scoresheet versions are completed identically to the one shown on the next page.

BASKET	BALL NND	Competition OFFIC		2016	Time	20	:00	2 Date	10.0	9.20/	6 Mate	h No	
1.2.	1	Venue EIS SHEA	FIELD	Referee E	NGLA	ND.L	Um	pire 1	OTLA	ND. E.	Jmpire 2	WALE	ES,
Team A:	To	URNAMENT	DIRECTO	RS	] [		i di	RU	NNIN	G SCC	RE		
Team Fouls		Period 1 1 21	3 4 2 1	2 3 4	10	A	B	A	В	A	B	A	1
1.1	1 1	Period 3 1 2	3 4 4 1	2 3 4	l· t	1	1	41	41	- 81	81	121	121
Time-outs		÷			1. 1	2	2,	42	42	82	82	122	.122
Periods 1	&2	3&4	Extra			3	3	43	43	83	83 84	123	123
	1		Planer	Fouls		5	5	45	45	85	85	125	125
Licence No	1	Players		2 3 4 5		6	6	46	46	86	86	126	128
950		, <u>A</u> .	28			7	7	47	47	, 87	87	127	127
951	RED	B.	7			8	8	48	48 49	88	88	128	128
952		EN, C. (CAP) OW, D.	(1)		3.	. 10	10	50	50	90	90	130	130
954		PLE, E.	17		1 1	11	11	51	51	91	91	131	131
955	BRO	WN.F.	260		1 [	12	12	52	52	92	92	132	132
956		K.G.	428		1 1	13	13	53	53 54	93	93 94	133	133
957	WHIT	е, п.	968	+++		14	14	55	55	94	94 95	134	134
	1		IN		1 1	16	16	56	56	96	96	136	136
				N	1	17	17	57	57	97	97	137	137
	-	~				18	18	58	58	98	98	138	138
996	Coach:	GOLD, 1. 4	nord .			19	19	59	59 60	99	99	139	139
Team B:	Ceach			V		20	20	61	61	100	101	140	140
	М	EMBERS OF		-		22	22	62	62	102	102	142	142
Team Fouls		Period 1 1 2	3 4 2 1	2 3 4		23	23	63	63	103	103	143	143
		Period 3 1 2	3 4 4 1	2 3 4	1 1	24	24	64	64 65	104	104	144	144
Time-outs			<u> </u>			26	26	66	66	105	106	146	146
	&2	3&4	Extra		1	27	27	67	67	107	107	147	147
	-				4	28	28	68	68	108	108	148	148
Licence No		Players	No han	Fouls		29	29 30	69	69 70	109	109	149	149 150
	1	1.1.1.1.1.1			1 1	31	31	71	71	111	111	151	151
	T	6			1 [	32	32	72	72	112	112	152	152
1	1				1	33	33	73	73	113	113	153	153
	-					34	34 35	74	74	114	114	154	154 155
		S			1 1	36	36	76	76	116	116	156	156
	1.2	~~			1 1	37	37	77	77	117	117	157	157
	-	5			1	38	38	78	78	118	118	158	158
	1.4	b		+++-	4 1	39	39 40	80	79 80	119	119	159	159 160
	A	Y			Scores	Period 1	40 A	80 B		Period 2	A	B	100
	1				1	Period 3		B	_	Period 4		в	
	lo				Extra	a Periods	A	В	-				
	Coach:	Distance -			Final Sco	ore: Tea	A ma	2(	2	Team B	-	0	
	Assistant Coach:					winning	team:	TOURI	VAM	ENT		ECTO	
Captain in cat	Assistant Coech:	and the second		1.5	Name of								
1	Assistant Coech: se of Prote	NAME	SIGNAT				IC. NO	1	NAME	-	-	SIGNATUR	E
L Referee	Assistant Coech se of Prote	and the second		gland.	Scorer	13			XON,	E. GH.S.	EL	2	E

Basketball England, EIS-Sheffield, Coleridge Road, Sheffield, S9 5DA. Tel: 0114 284 1060 Fax: 0114 284 1061 www.basketballengland.co.uk

AT 20:00, 15 MINUTES AFTER THE SCHEDULED TIP-OFF TIME OF 19:45, AND AFTER RECEIVING NO COMMUNICATION FROM TEAM B (MEMBERS OF THE JURY), THE MATCH, 03, WAS AWARDED TO TEAM A (TOURNAMENT DIRECTORS) DUE TO TEAM B BEING UNABLE TO FIELD 5 PLAYERS READY TO PLAY 15 MINUTES AFTER THE SCHEDULED TIP-OFF TIME.

THE RESULT WAS ENTERED AS 20-0 TO TEAM A IN ACCORDANCE WITH FIBA RULES ARTICLE 20.

LEngland

REFEREE

**Reverse of Scoresheet** 

# **EXAMPLE SCORESHEET 4**

# **Classifiers V Referee Supervisors**

This example is based on an international wheelchair basketball game.

It explains a couple of slight differences when completing the scoresheet for a wheelchair basketball game.

A number of new principals are introduced in this slightly more complicated scoresheet. These include: unsportsmanlike fouls, technical fouls on Team Bench Personnel, technical fouls during intervals of play, cancelling of equal penalties and game disqualifications.

SCORESHEET FORMATS										
British Wheelchair Basketball Traditional Scoresheet	Basketball England Running Scoresheet	FIBA Scoresheet	IWBF Scoresheet	FIBA Digital Scoresheet						
	$\mathbf{X}$	$\mathbf{X}$								

MATCH INFORMATION										
Team A	Classifiers	Vest Colour: Yellow								
Team B	Referee Supervisors	Vest Colour: Purple								
Competition	Officials' Cup 201 <mark>8</mark>									
Date	10 <sup>th</sup> September 201 <mark>8</mark>									
Tip-off Time	15:30	15:30								
Game No.	04									
Venue	EIS, Sheffield									
Commissioner	Commissioner, Z. (GBR)									
Crew Chief	Referee, A. (AUS)									
Umpire 1	Referee, B. (USA)									
Umpire 2	Referee, C. (FRA)									
Classifier	Classifier, Y. (ESP)									
Scorer	North, M.									
Assistant Scorer	East, S.									
Timer	South, B.									
Shot Clock Op.	West, J.									

TEAM LISTS										
Licence No.	Player's Name	No.	Licence No.	Player's Name	No.					
	CLASSIFIERS			REFEREE SUPERVISORS						
304	Wayne, B. (1- Junior Player)	4	504	Hill, A. (1)	4					
305	Kent, C. (1.5)	5	505	Wood, V. (1.5)	5					
306	Banner, B. (2)	6	506	Flannigan, M. (2)	6					
307	Parker, P. (2.5)	7	507	French, D. (2.5)	7					
308	Napier, J. (3)	8	508	Carr, A. (3)	8					
309	Kyle, S. (3.5)	9	509	Foster, T. (3.5)	9					
310	Jordan, H. (4)	10	510	Ferrel <i>,</i> W. (4)	10					
311	Prince, D. (4.5)	11	511	Richardson, J. (4.5)	11					
312	Allen, B. (1)	12	512	Izzard, E. (1)	12					
313	Grayson, D. (2)	13	513	Davidson, J. (2)	13					
314	Luther, L. (3)	14	514	Bishop, J. (3)	14					
315	Cobblepot, O. (4)	15	515	Williams, R. (4)	15					
C71	Pennyworth, A.	Coach	C81	Milligan, S.	Coach					
C72	Cleese, J.	A.Coach								
	Player	s Classificatio	n is shown in	brackets						

	PLAY-BY-PLAY GAME SCRIPT				
Game Time	Action	Note No.			
-40:00	Both coaches present their team lists to the Scorer	(1)			
-10:00	The scorer receives the following information:				
	Captains: Team A- 8; Team B- 5				
	Starting 5: Team A- 5, 8, 10, 11, 12; Team B- 5, 6, 8, 10, 14.				
	Both coaches sign the scoresheet				
	1 <sup>st</sup> Quarter				
10:00	The Teams line up for the tip-off in the directions Team B shooting towards the left of				
	the scorer's table and Team A shooting to the right.				
	Game tips off, possession is controlled by Team A				
9:51	A10 scores 2 points				
9:34	B6 is fouled by A8 in the act of shooting a 2 point shot, the basket is successful				
	B6 misses the free throw				
8:46	Technical fouls are called on A10 and B14 for verbally abusing each other	$\overline{\mathcal{I}}$			
7:59	Team A is granted a time-out				
7:44	A8 scores 3 points				
5:26	A10 scores 2 points				
5:02	B6 scores 2 points				
4:42	B8 leaves the game and is substituted by B7 and B14 leaves the game and is substituted by				
	B15				
	(Current players on court B5, 6, 7, 10, 15)				
4:11	A11 scores 3 points				
3:52	Coach A is charged with a technical foul for swearing at the official	(2)			
	B15 scores the resulting free-throw				
3:22	B6 scores 2 points				
2:53	B12 is fouled by A10				
2:31	B7 scores 2 points				
2:12	A10 leaves the game and is substituted by A15 (Current players on court A5, 8, 11, 12, 15)				
2:00	A12 scores 2 points				
1:52	Team B is granted a time-out				
1:20	B7 is fouled by A5 in the act of shooting a 2 point shot, the basket is successful (4 <sup>th</sup> team				
	foul)				
	B7 misses the free-throw				
0:47	A8 is fouled by B10 in the act of shooting a 2 point shot, the shot does not enter the basket				

	A8 misses the 1 <sup>st</sup> free-throw	
	A8 scores the 2 <sup>nd</sup> free-throw	
0:20	A8 scores 2 points	
0:00	<mark>1<sup>st</sup> Quarter</mark> Ends Score: Team A- 15; Team B- 11	
	Interval between 1 <sup>st</sup> and 2 <sup>nd</sup> Quarters	
	Frustrated with his team's performance during the 1 <sup>st</sup> Quarter, B5 damages an advertising board	6
	and is charged with a technical foul	U
	2 <sup>nd</sup> Quarter	
	There are no substitutions during the interval between the 1 <sup>st</sup> and 2 <sup>nd</sup> Quarters	
10:00	A15 misses the free-throw as a result of the technical foul on B5 <sup>2nd</sup> Quarter begins with Team B possession at the centre line from the alternating possession arrow.	
9:50	A8 scores 2 points	
9:22	B10 scores 2 points	
9:01	A12 is fouled by B6 in the act of shooting a 3 point shot, the basket is successful	
0.5.1	A12 misses the free throw	
8:54	A5 leaves the game and is substituted by A4 (Current players on court A4, 8, 11, 12, 15)	
8:39	B7 scores 2 points A4 is fouled by B6 in the act of shooting a 2 point shot, the shot does not enter the basket	
8:11	A4 is rouled by B6 in the act of shooting a 2 point shot, the shot does not enter the basket A4 scores the 1 <sup>st</sup> free throw A4 misses the 2 <sup>nd</sup> free-throw	
7:48	Team A is granted a time-out	
7:22	B10 is fouled by A12 in the act of shooting a 2 point shot, the basket is successful	
	B10 misses the free-throw	
7:02	B6 leaves the game and is substituted by B13 (Current players on court B5, 7, 10, 13, 15)	
6:55	B13 scores 3 points	
6:38	A15 is fouled by B7 whilst making no attempt for the ball, an unsportsmanlike foul is called (4 <sup>th</sup> team foul) A15 makes both free-throws A4, 11, 12 and 15 are substituted for A5, 6, 9 and 10 (Current players on court A5, 6, 8, 9, 10)	(4)
5:22	B10 is fouled by A8	
4:22	Team B is granted a time-out	
4:09	B13 is fouled by A8 in the act of shooting a 2 point shot, the basket is successful B13 scores the free-throw	
3:30	B5 scores 2 points	
3:20	A10 scores 2 points	
3:03	A technical foul is charged to the Team B bench for persistently questioning officiating decisions A6 misses the free throw	(3)
2:27	A10 is fouled by B13 in the act of shooting a 3 point shot, the shot does not enter the basket A10 makes the 1 <sup>st</sup> free-throw A10 makes the 2 <sup>nd</sup> free-throw A10 misses the 3 <sup>rd</sup> free-throw	
1:55	B5 and B15 leave the game and are substituted by B8 and B9 (Current players on court B7, 8, 9, 10, 13)	
1:20	A8 scores 2 points	
0:51	B8 scores 2 points	
0:01	A5 scores 3 points	
0:00	<mark>2<sup>nd</sup> Quarter</mark> Ends Score: Team A- 32; Team B- 27	
	Half Time Interval	
	<sup>3rd</sup> Quarter A5, 6, 8, 9 and 10 and B7, 8, 9, 10 and 13 enter the court to begin the second half	
10:00	3 <sup>rd</sup> Quarter Begins	
9:30	A8 scores 2 points	
8:44	B13 scores 2 points	

7:59	B13 scores 2 points	
7:19	B10 is fouled by A5	
6:20	A5 is fouled by B10 in the act of shooting a 2 point shot, the shot does not enter the basket	
	A5 scores the 1 <sup>st</sup> free-throw	
	A5 misses the 2 <sup>nd</sup> free-throw	
6:06	A8 scores 3 points	
5:50	A technical foul is charged to the Team A bench for persistently questioning officiating decisions	
	B10 scores the free throw	
5:22	A8 leaves the game and is substituted by A14 (Current players on court A5, 6, 9, 10, 14)	
4:44	A14 is fouled by B13 in an unsportsmanlike manner	
	A14 scores both free-throws	
	Coach A is granted a time-out	
	During the time-out B13 leaves the game and is substituted by B6 (Current players on court B6, 7, 8,	
	9 and 10)	
2:58	A6 scores 2 points	
2:22	B9 scores 2 points	
1:40	B8 is fouled by A14 in the act of shooting a 2 point shot, the basket is successful	
	B8 misses the free-throw	
0:50	B10 scores 2 points	
0:00	3 <sup>rd</sup> Quarter Ends	
	Score: Team A- 42; Team B- 38	
	4 <sup>th</sup> Quarter	
	The starting 5s of both teams return to the court to begin the 4 <sup>th</sup> Quarter	
10:00	4 <sup>th</sup> Quarter Begins	
9:20	A8 scores 3 points	
9:09	B8 charges into A5. Team in control (Offensive) foul is called.	
8:26	B6 scores 2 points	
8:04	A10 is fouled by B5 in the act of shooting a 2 point shot, the basket is successful	
	A10 scores the free-throw	
7:33	B10 scores 2 points	
6:26	A8 is fouled by B8 in the act of shooting a 3 point shot, the basket is successful	
	A8 scores the free-throw	
6:10	A8 scores 2 points	
6:00	B5 is fouled by A12	
5:25	B10 is fouled by A12 on a fast break with no other player in advance of the ball. An	
0.20	unsportsmanlike foul is called.	
	B10 scores both free-throws	
5:16	B6 scores 2 points	
4:40	B5 leaves the game and is substituted by B13 (Current players on court B6, 8, 10, 13, 14)	
3:35	B13 is fouled by A10	
2:40	B8 is fouled by A10 in the act of shooting a 2 points shot, the shot does not enter the basket (4 <sup>th</sup>	
2.10	team foul)	
	B8 misses the 1 <sup>st</sup> free-throw	
	B8 scores the 2 <sup>nd</sup> free-throw	
1:58	B14 falls out of his chair. Whilst on the floor he swears and gesticulates that he was fouled to the	(5)
	Official. A technical foul is called on B14 (4 <sup>th</sup> team foul)	-
	B13 and B14 leave the game and are substituted by B5 and B9 (Current players on court (B5, 6, 8, 9,	
	10)	
	A10 scores the free-throw as a result of the technical foul	
		(8)
1:50	Team B is granted their first time-out of the second half	<u> </u>
1:50 1:22	Team B is granted their first time-out of the second halfA10 scores 2 points	
1:22	A10 scores 2 points	
1:22 1:01	A10 scores 2 points B5 scores 3 points	
1:22 1:01	A10 scores 2 pointsB5 scores 3 pointsA10 is fouled by B6 in the act of shooting a 2 point shot, the basket is successfulA10 misses the free-throwB5 scores 3 points	
1:22 1:01 0:50	A10 scores 2 pointsB5 scores 3 pointsA10 is fouled by B6 in the act of shooting a 2 point shot, the basket is successful A10 misses the free-throw	

	A10 scores both free-throws	
	Team B is granted his final time-out	
0:18	B8 is fouled by A10 in the act of shooting a 2 point shot, the basket is successful. This is A10's 5 <sup>th</sup> personal foul, he is replaced by A15. (Current players on court A5, 8, 11, 12, 15) B8 scores the free-throw Team A is granted his final time-out	
0:06	A8 is fouled by B5. A8 shoots 2 free-throws as a result of team fouls A8 scores both free-throws	
0:00	Games Ends Score: Team A- 63; Team B- 56 Time: 16:59	
	Post-Game	
+2:00	The Table Officials sign/inscribe their name on the scoresheet	
+2:30	The Umpires sign the scoresheet	
+3:00	The Crew Chief signs the scoresheet officially ending the officials' involvement in the game	

WHEELCHAIR B	ASKETBALL SCOREPAD
BRITISH Competition OFFICIALS CUP 20	16 Time 15:30 Date 10.09.2016 Match No 04
	REFEREE SUPERVISORS
BWB Traditional Scoresheet Referee R	EFEREE, A. Umpire 1 REFEREE, B. Umpire 2 REFEREE, C.
	FIRST HALF SCORE SECOND HALF SCORE OVERTIME SCORE
Team A: ①- Player Classification Points For Wheelchair games the classification points for each	<u>B M A M A M B M M</u>
player must be inscribed onto the scoresheet.	62 8341
If there is no specific column on the scoresheet, this should be entered to the right of the Licence No. column.	6 - 2/329
. Record the classification of a female player playing in a	5/07 5354
Record a junior player playing in a BWB senior league with 40 78	
a 'J' after the classification.	1557 51032
Periods. 1 & 2 3 3 & 4 6 10 10 Extra	67 798
Licence No Class Players No Pours 1 2 3 4 5	6)- Fouls During an Interval of Play 7 11 Interval during the 1 <sup>st</sup> and 2 <sup>nd</sup> Quarters
304 1(J) WAYNE B. 4 X	<b>7</b> Fouls during an interval of play* are recorded in the same way as during a
305 1.5 KENT, C. 5093	quarter except the minute is recorded as 'IN'.
306 2 BANNER, B. 6× 307 2.5 PARKER, P. 7	Interval unsportsmanlike Fouls: IN <sup>V</sup>
308 3 NAPIER, J. (CAP) 8 X1' 5 6	Interval disqualifying Fouls: <b>IN<sup>D</sup></b> These are all repeated in the team fouls for the following period.
310 4 JORDON, H. 10 2287810	
311 45 PRINCE, D. 11	Interval coach technical Fouls: IN <sup>c</sup>
312 1 ALLEN, B. 1283 4-5"	<b>7</b> <i>IS</i> 2 These two are <u>NOT</u> repeated in the team fouls
314 3 LUPeriod 1, 3:52 14 X 91	
A coach technical foul is recorded by writing the minute with a superscript 'C', in this case 7.	*- Intervals of Play are: 20 minutes before the start of the game, 2 minutes <b>10 17 3</b> between quarters and any overtime (s) and the half-time interval.
C72 Assessed XAVIER, CF.	*NOTES*- A time-out is NOT an interval of play. All interval fouls except before the start of the game are record in this way.
A coach technical foul is <b>NOT</b> counted	See Example 4 for Fouls before the start of the game.
Team B: Rowards team fouls. PER VISORS	/ 10523 10559 / 22 0 (7)- Cancelling of Equal Penalties
Colour: PURPLE	1 <sup>st</sup> Quarter, 8:46
8)- Losing 1" Time-out of 2 <sup>nd</sup> Half, 1:50 If a coach does not use his 1" time-out. 1 2.10 2 $\frac{1}{12}$	Where two or more fouls are committed simultaneously by members of both teams, equal penalties can be cancelled in the order in which the fouls occur.
of the 2 <sup>nd</sup> half by 2:00 showing on the	For example if technical fouls are called on a member of Team A <u>and</u> Team B at the same time, the penalties can be cancelled <b>†</b> .
game clock, he will lose this time-out, This is recorded by marking an '=' in the $4 \frac{2'4'9'}{4}$	Cancelling of equal penalties are recorded in the same way as normal, however
first time-out space.	in addition a subscript 'c' is also inscribed in the bottom right hand corner of the box.
Periods	In this situation, technical fouls are called on A10 and B14 in the 2 <sup>nd</sup> minute, this is therefore recorded as <b>2<sup>T</sup>.</b>
Licence No Class Players No Perer 1 2 3 4 5	Double unsportsmanlike fouls would be recorded as $M_c^{\nu}$
1504     2 <sup>nd</sup> Quarter, 6:38	Double disqualifying fouls would be recorded as $M^{b}c$ These are all repeated in the team fouls section for both teams.
An unsportsmanlike foul is recorded by writing the $3 \sqrt{2} \sqrt{2}$	
507 2.5 FRENCH D. 7 X4	Double coach technical fouls would be recorded as $M^c_c$
This is also repeated in the Team Fouls section	Double bench technical fouls would be recorded as $M^{b}c$ These two are <u>NOT</u> repeated in the team fouls section for either team- See (3).
3- Bench Technical Fouls	
A bench technical foul is recorded by writing the minute 2	Where <b>M</b> refers to the minute. <b>† Refer to Article 49 of the FIBA Rules for further clarification</b>
with a superscript 'B', in this case 7 <sup>8</sup> .	
A bench technical foul is NOT counted	Scores Period 1 A / 5 B Double Fouls Period 2 A / 7 B / 6 There is no penalty for a double foul, therefore double fouls are recorded as
towards team fouls. A $77 \rightarrow 72$	overtime 'A ' - '''''''''''''''''''''''''''''''
C82 CLEESE, J. OIIC	Final Score: Team A 63 Team B 56 (5)- Player Game Disqualifications
Captain in case of Protest	Name of winning team: 4 <sup>th</sup> Quarter, 1:58
Referee 16409 REFEREE A. A. Lichnical	player receives either his 2 <sup>nd</sup> technical foul, 2 <sup>nd</sup> unsportsmanlike foul or one and one unsportsmanlike foul, that player receives a 'Game Disqualification'.
Umpire 1 16410 REFEREE, B. B. Of his is rec	orded by first recording the technical/ unsportsmanlike foul as normal. Then in the next available foul space recording 'GD' (as shown).
Umpire 2 16411 REFEREE, C. CHAI If the 2 <sup>nd</sup> t	echnical/ unsportsmanlike foul is that player's 5 <sup>th</sup> foul, the 'GD' is inscribed in <b>Description</b>
British Wheelchair Basketball SportPark, 3 Oa	the space immediately to the right of the 5 <sup>th</sup> foul box. 1 3 0 F
www.britishwheelchairba	asketball.co.uk   01509 279900

## INTERNATIONAL WHEELCHAIR BASKETBALL FEDERATION

SCORESHEET

Example 4-

**IWBF** Scoresheet

Team A:

Team B: REFEREE SUPERVISORS

OFFICIALS' Competition: <u>CVP 2016</u> Date: 10.09.2016 Time: 15:30 Referee: REFEREE A. (AVS)Juppires: REFEREE, B. (UN) REFEREE, C. (PA) Game No: 04 Place: SHEFFIELD (GBR) Commissioner: COMMISSIONER Z. (CBR) Classifier: CLASSIFIER, Y. (ESP)

Team A: CLASSIFIERS Time-outs I 3 Period 1 II 6 /0 /0 Period 3 2 4						2					R	UNN	IN	G SCO	RE		2		
⊟	Extra periods						_	A 1	1			41	8 41		A 81	81		A	B 121
Class	Players	NO.	layer in		Fouls		10	2	2	6	6	$\boldsymbol{\varnothing}$	92	10	82	82	*	122	122
1 (7)	WAYNE, B.	4	4	1 2	3 4 5			3	3	6	-	43 44		0	83	83 84	-	123	123
	KENT, C.	4	Â	PIP		1	(8)	5		15	8	38	45	0	85	85		125	125
	BANNER, B.		×					6	6	15	Se la	46	26	6	86	86		126	126
2.5	PARKER, P.	7					10	1	/	6	10	37	4	8	87	87	_	127	127
3	NAPIER, J. (CAP)		_	P, P	P,			8	8		10		48		88	88		128	128
3.5	KYLE, S.		×	_			0	9	8	7		49	49	0	89	89	_		129
4	JORDON, H.		_	Tc P	PBP,		()	10	10	7	8	50	50	5	90	90	-		130
4.5	PRINCE, D.		श्च	P, P			12	11	12	1	8	2	51 52	-	91	91 92	-		131 132
	ALLEN B.	12	8	P. F	<i>u</i> <sub>2</sub>		8	18	12	10	0	53		3)	92	92	-	132	
	GRAYSON, D. LUTHER, L.	14	×	ρ,		3.	0	14	14	10	8	54	54	9	94	94	-	134	134
	COBBLEPOT, O.	15	$\overline{\mathbf{v}}$				8	(15)	35	7	10		58	8	95	95		135	135
Coach:	PENNYWORTH, A		4	P.	C. B.			16	16	-	1.	56	$\odot$	8	96	96		136	136
	coach: XAVIER, CF.		-				8	X	7	10	10	51	57		97	97		137	137
Team B	A A A - A . A	ERVI	So	RS				18	18			58	58		98	98		138	138
Time			_	-				19	19	~	10	58	59	_	99	99	_	139	139
т <b>9</b>	Period 1 9/0 Period 3		4		XXX		(2)	20		(3)	10	•	60		100		_	140	140
	9 10 Period 3		4	4 🖄			4	*	21		10		61		101	-	-	141	141
						алын сан	15		7	13	8		62 63		102			142	142 143
	Extra periods						15	24	24	13	8	<b>6</b>	64	_	10.		-	143	-
		<del></del>	-	_	Four T		10	24	24	5		65	65	_	10			144	144
Class	Players	No.	layer	1 2	Fouls		10	*	26	5	$\mathbf{h}$	66	66	_	106		-	146	146
	HILL, A.	4	+	1 4	3 4 5		10		Ø	8	$\mathbf{H}$	67	67	-	107		-1	147	147
1.5	WOOD, V. (CAP)	5	2	TI P.	R2		1	28	28	0	$\top$	68	68		108	108		148	148
2	FLANNIGAN, M.	6	3	P, P	2 P.		8	25	28	13		69	69		109	109		149	149
2.5	FRENCH, D.	7	X	uh-				30	30			70	70		110	110		150	150
	CARR, A.	8	ହ	P P				31	31	13		71	71		111			151	151
	FOSTER, T.	9	×				(5)	Ø	32	10		72	72	1	112		_		152
4	FERREL, W.	1Ô(	Я	B P2	P2-		0	33	33	0		73	73	+	113		-	153	153
4.5	RICHARDSON, J.	111	4	**			8	34	34	9		74	74	+		114	-+		154
1	IZZARD, E.	12	$\overline{}$	0.11			5	35 36	35	8		75	75	+	116	115 116	-		155 156
23	DAVIDSON, J.		X	TC T	CD			37	37	0		70	77	+	117		-+		157
	BISHOP, J. WILLIAMS, R.	15	X		40		R	38	(38)	10		78	78	+	118		-		158
Coach:	MILLIGAN, S.	0			B,		14	39	39	10		79	79	-1	119	-		159	159
	coach: CLEESE, J.	01	n	1.			14	40	20	6		80	80		120	120		160	160
Scores		11	2 A	17	B_/b		_		_				12	_				51	
	<u>,                                    </u>			21		Final	Sco	re:		Теа	m A		60	)	Tea	m B	-	56	_
Period 3 A <u>/O</u> B <u>// 4 A 2</u> B <u>/8</u>									~		00		TERS	2					
Extra Periods A B					Name	e of w	/innir	ig tea	im:		LA	00	P	IEN	2			( <u>16:59</u> )	
Scorer: NORTH, M. M.NoTL. Assistant Scorer: EAST, S. ERE . Timer: SOUTH, B. B. B.				Referee: AP Umpire: BRYRE 'Umpire: DP															
24" Oper	WEST, J.	Ju	Vē	87	<u> </u>	Captain's signature in case of protest:													

①- Player Classification Points For Wheelchair games the classification points for each player must be inscribed onto the scoresheet. are entered, this column is instead used to enter the

## 2)- Coach Technical Fouls

1

1<sup>st</sup> Quarter, 3:52 A coach technical foul is recorded by writing 'C'. followed by the number of free-throws, in this case  $C_1$ . A coach technical foul is **NOT** counted towards team fouls.

> 8)- Losing 1<sup>st</sup> Time-out of 2<sup>nd</sup> Half 4<sup>th</sup> Quarter, 1:50 If a coach does not use his 1<sup>st</sup> timeout of the 2<sup>nd</sup> half by 2:00 showing on the game clock, he will lose this time-This is recorded by marking an '=' in the first time-out space.

#### 4 - Unsportsmanlike Fouls 2<sup>nd</sup> Quarter, 6:38

An unsportsmanlike foul is recorded by writing 'U' followed by the number of free-throws, in this case U₂. This is also recorded in the Team Foul Section.

#### 3 - Bench Technical Fouls 3<sup>rd</sup> Quarter, 3:03

A bench technical foul is recorded by writing 'B', followed by the number of free-throws, in this case  $B_1$ . A bench technical foul is **NOT** counted towards team fouls.

## 6- Fouls During an Interval of Play

Interval during 1<sup>st</sup> and 2<sup>nd</sup> Quarters Since the BE Running Scoresheet and the FIBA and IWBF Scoresheets do not use minutes for recording fouls, fouls committed during intervals of play\* are recorded in the same way as during a quarter, i.e.: Interval technical Fouls:  $T_1$ Interval unsportsmanlike Fouls: U2 Interval disqualifying Fouls:  $\bm{D}_{\bm{2}}$ These are all repeated in the team fouls for the following guarter.

> Interval coach technical Fouls:  $C_1$ Interval bench technical Fouls:  $B_1$ These two are **<u>NOT</u>** repeated in the team fouls

\*- Intervals of Play are: 20 minutes before the start of the game, 2 minutes between quarters and any overtime (s) and the half-time interval.

## (7)- Cancelling of Equal Penalties

1<sup>st</sup> Quarter, 8:46 Where two or more fouls are committed simultaneously by members of both teams, equal penalties can be cancelled in the order in which the fouls occur. For example if technical fouls are called on a member of Team A <u>and</u> Team B at Cancelling of equal penalties are recorded by writing the type of foul committed

followed by a subscript 'c' in the bottom right hand corner of the box. In this situation, technical fouls are called on A10 and B14 in the 2<sup>nd</sup> minute, this is therefore recorded as  $T_c$ .

Double unsportsmanlike fouls would be recorded as Uc Double disqualifying fouls would be recorded as  $D_c$ These are all repeated in the team fouls section for both teams.

Double coach technical fouls would be recorded as  $C_c$ Double bench technical fouls would be recorded as  $B_c$ These two are **NOT** repeated in the team fouls section for either team-See (3).

#### *t* Refer to Article 49 of the FIBA Rules for further clarification

#### **Double Fouls**

There is no penalty for a double foul, therefore double fouls are recorded as Double fouls would be recorded as **P** for both players.

#### 5- Player Game Disqualifications 4<sup>th</sup> Quarter, 1:58

When a player receives either his 2<sup>nd</sup> technical foul, 2<sup>nd</sup> unsportsmanlike foul or one technical and one unsportsmanlike foul, that player receives a 'Game Disgualification'

This is recorded by first recording the technical/ unsportsmanlike foul as normal. Then in the next available foul space recording 'GD' (as shown). If the 2<sup>nd</sup> technical/ unsportsmanlike foul is that player's 5<sup>th</sup> foul, the 'GD' is inscribed in the space immediately to the right of the 5<sup>th</sup> foul box.

# **EXAMPLE SCORESHEET 5**

# **Referees V Umpires**

This example is the most complicated of the examples in this manual. It introduces a number of more complicated game situations, these include: technical fouls before the start of Period 1, disqualifying fouls and fighting situations.

SCORESHEET FORMATS									
Basketball England	Basketball England			FIBA					
Traditional	Running	FIBA Scoresheet	IWBF Scoresheet	Digital					
Scoresheet	Scoresheet			Scoresheet					
			$\mathbf{X}$						

MATCH INFORMATION									
Team A	Referees	Vest Colour: Grey							
Team B	Umpires Vest Colour: Black								
Competition	Officials' Cup 201 <mark>8</mark>								
Date	10 <sup>th</sup> September 201 <mark>8</mark>								
Tip-off Time	17:45								
Game No.	05								
Venue	EIS, Sheffield								
Commissioner	Charge, IN. (POL)								
Crew Chief	Great, D. (ITA)								
Umpire 1	Call, R. (CHN)								
Umpire 2	Ref, L. (RSA)								
Scorer	Baxter, S.								
Assistant Scorer	Cash, W.								
Timer	Moore, T.								
Shot Clock Op.	Young, O.								

TEAM LISTS										
Licence No.	Player's Name	No.	Licence No.	No.						
	REFEREES			UMPIRES						
114	Smith, A.	4	467	Robinson, N.	0					
135	Jones, B.	6	479	Thompson, O.	2					
117	Williams, C.	7	433	White, P.	5					
119	Brown, D.	8	415	Hughes, Q.	6					
121	Taylor, E.	10	411	Edwards, R.	7					
125	Davies, F.	11	477	Hall, S.	8					
133	Wilson, G.	12	406	Wood, T.	9					
147	Evans, H.	15	494	Lewis, U.	10					
139	Thomas, I.	16	444	Jackson, V.	14					
106	Johnson, J.	21	416	Hill, W.	21					
103	Roberts, K.	37	422	Ward, X.	33					
111	Walker, L.	99								
642	Wright, M.	Coach	774	Baker, Y.	Coach					
			717	Lee, Z.	A.Coach					

	PLAY-BY-PLAY GAME SCRIPT	
Game Time	Action	Note No.
-40:00	Both coaches present their team lists to the Scorer	
-10:00	The scorer receives the following information:	
	Captains: Team A- 15; Team B- 5	
	Starting 5: Team A- 4, 8, 15, 21, 37; Team B- 0, 2, 8, 9, 10	
	Both coaches sign the scoresheet	
-7:45	During the pre-game warm-up, B2 is charged with a technical foul for excessively swinging on the ring	1
	1 <sup>st</sup> Quarter	
10:00	A4 scores the free-throw as a result of the technical foul called on B2 during the pre-game	
	warm-up	
10:00	The Teams line up for the tip-off in the directions Team A shooting towards the left of	
	the scorer's table and Team B shooting to the right.	
	Game tips off, possession is controlled by Team B	
9:20	A15 scores 2 points	
9:03	B10 scores 2 points	
8:51	B0 is fouled by A8	
8:34	A8 scores 3 points	
8:26	A15 leaves the game and is substituted by A11 (Current players on court A4, 8, 11, 21, 37)	
8:18	B9 scores 2 points	
8:00	A11 scores 2 points	
7:48	B0 scores 2 point	
7:45	B8 and B10 leave the game and are substituted by B5 and B21 (Current players on court	
	B0, 2, 5, 9, 21)	
7:34	B5 scores 3 points	
7:29	B0 is fouled by A4	
7:17	B9 scores 2 points	
6:48	A8 scores 3 points	
6:10	A4 leaves the game and is substituted by A99 and B2, B5 and B9 leave the game and are	
	substituted by B6, 7 and B33 (Current players on court A8, 11, 21, 37, 99 and B0, 6, 7, 21,	
	33)	
5:34	A21 leaves the game and is substituted by A10 (Current players on court A8, 10, 21, 37, 99)	
4:59	A37 scores 2 points	

4:41	B0 scores 3 points	
	Play is interrupted by the official because B6 catches the ball after it has passed through	
	the net.	
	B33 leaves the game and is substituted by B8 (Current players on court B0, 6, 7, 8, 21)	
4:33	A8 is fouled by B8 in the act of shooting a 2 point shot, the shot does not enter the basket	
4.55	A37 leaves the game and is substituted by A4 (Current players on court A4, 8, 11, 21, 99)	
	A8 misses the 1 <sup>st</sup> free-throw	
	As scores the 2 <sup>nd</sup> free-throw	
4:17	Ad scores 2 points	
3:48	B21 scores 2 points	
3:21	A11 is fouled by B7 in the act of shooting a 2 point shot, the basket is successful	
5.21	A11 misses the free-throw	
3:09	A11 scores 3 points	
2:43	A11 scores 3 points	
2.45	Team B is granted a time-out	
2.10		
2:19	A4 leaves the game and is substituted by A37 (Current players on court A8, 11, 21, 37, 99)	
1:43 1:41	B6 scores 2 points Reliaving he was fould whilst chaoting his providus shot. B6 argues with and discospects	
1.41	Believing he was fouled whilst shooting his previous shot, B6 argues with and disrespects	
	the official. As a result, B6 is charged with a technical foul	
	B6 leaves the game and is substituted by B5 (Current players on court B0, 5, 7, 8, 21)	
1.1.1	A11 scores the resulting free-throw	
1:14	B0 scores 2 points	
0:43.2	B5 scores 3 points	
0:19.9	B7 is fouled by A21 in the act of shooting a 2 point shot, the shot does not enter the basket	
	B7 misses the 1 <sup>st</sup> free-throw	
	B7 scores the 2 <sup>nd</sup> free-throw	
0:00	1 <sup>st</sup> Quarter Ends	
0:00	1 <sup>st</sup> Quarter Ends         Score: Team A- 25; Team B- 24	
0:00	1 <sup>st</sup> Quarter       Ends         Score: Team A- 25; Team B- 24       2 <sup>nd</sup> Quarter	
0:00	1st Quarter EndsScore: Team A- 25; Team B- 242nd QuarterA7, 11, 21, 37, 99 and B0, 5, 7, 10, 33 enter the court to begin 2nd Quarter	
	1* Quarter Ends         Score: Team A- 25; Team B- 24         2 <sup>nd</sup> Quarter         A7, 11, 21, 37, 99 and B0, 5, 7, 10, 33 enter the court to begin 2 <sup>nd</sup> Quarter         2 <sup>nd</sup> Quarter Begins	
<b>10:00</b> 9:36	1st Quarter Ends         Score: Team A- 25; Team B- 24         2nd Quarter         A7, 11, 21, 37, 99 and B0, 5, 7, 10, 33 enter the court to begin 2nd Quarter         2nd Quarter Begins         A7 scores 2 points	
10:00	1st Quarter Ends         Score: Team A- 25; Team B- 24         2nd Quarter         A7, 11, 21, 37, 99 and B0, 5, 7, 10, 33 enter the court to begin 2nd Quarter         2nd Quarter Begins         A7 scores 2 points         Whilst attempting a lay-up A11 is pushed in the back by B10. This is not seen by the official	
<b>10:00</b> 9:36	1st Quarter Ends         Score: Team A- 25; Team B- 24         2nd Quarter         A7, 11, 21, 37, 99 and B0, 5, 7, 10, 33 enter the court to begin 2nd Quarter         2nd Quarter Begins         A7 scores 2 points         Whilst attempting a lay-up A11 is pushed in the back by B10. This is not seen by the official and no foul is called.	
<b>10:00</b> 9:36	1st Quarter Ends         Score: Team A- 25; Team B- 24         2nd Quarter         A7, 11, 21, 37, 99 and B0, 5, 7, 10, 33 enter the court to begin 2nd Quarter         2nd Quarter Begins         A7 scores 2 points         Whilst attempting a lay-up A11 is pushed in the back by B10. This is not seen by the official and no foul is called.         In reaction to B10's push in the back, A11 and B10 square up to each other.	
<b>10:00</b> 9:36	1st Quarter Ends Score: Team A- 25; Team B- 242nd QuarterA7, 11, 21, 37, 99 and B0, 5, 7, 10, 33 enter the court to begin 2nd Quarter2nd Quarter BeginsA7 scores 2 pointsWhilst attempting a lay-up A11 is pushed in the back by B10. This is not seen by the official and no foul is called. In reaction to B10's push in the back, A11 and B10 square up to each other. A11 swears at B10 and in retaliation B10 pushes A11 in the chest.	
<b>10:00</b> 9:36	1st Quarter Ends Score: Team A- 25; Team B- 242nd QuarterA7, 11, 21, 37, 99 and B0, 5, 7, 10, 33 enter the court to begin 2nd Quarter2nd Quarter BeginsA7 scores 2 pointsWhilst attempting a lay-up A11 is pushed in the back by B10. This is not seen by the official and no foul is called. In reaction to B10's push in the back, A11 and B10 square up to each other. A11 swears at B10 and in retaliation B10 pushes A11 in the chest. A11 and B10 are both charged with technical fouls	
<b>10:00</b> 9:36	1st Quarter Ends Score: Team A- 25; Team B- 242nd QuarterA7, 11, 21, 37, 99 and B0, 5, 7, 10, 33 enter the court to begin 2nd Quarter2nd Quarter BeginsA7 scores 2 pointsWhilst attempting a lay-up A11 is pushed in the back by B10. This is not seen by the official and no foul is called. In reaction to B10's push in the back, A11 and B10 square up to each other. 	
<b>10:00</b> 9:36	1st Quarter Ends Score: Team A- 25; Team B- 242nd Quarter2nd Quarter BeginsA7, 11, 21, 37, 99 and B0, 5, 7, 10, 33 enter the court to begin 2nd Quarter2nd Quarter BeginsA7 scores 2 pointsWhilst attempting a lay-up A11 is pushed in the back by B10. This is not seen by the official and no foul is called. In reaction to B10's push in the back, A11 and B10 square up to each other. 	
<b>10:00</b> 9:36	<b>1st Quarter Ends</b> Score: Team A- 25; Team B- 242nd QuarterA7, 11, 21, 37, 99 and B0, 5, 7, 10, 33 enter the court to begin 2nd Quarter <b>2nd Quarter Begins</b> A7 scores 2 pointsWhilst attempting a lay-up A11 is pushed in the back by B10. This is not seen by the official and no foul is called. In reaction to B10's push in the back, A11 and B10 square up to each other. 	
<b>10:00</b> 9:36	1st Quarter Ends Score: Team A- 25; Team B- 242nd Quarter2nd Quarter BeginsA7, 11, 21, 37, 99 and B0, 5, 7, 10, 33 enter the court to begin 2nd Quarter2nd Quarter BeginsA7 scores 2 pointsWhilst attempting a lay-up A11 is pushed in the back by B10. This is not seen by the official and no foul is called. In reaction to B10's push in the back, A11 and B10 square up to each other. 	
<b>10:00</b> 9:36 9:13	1* Quarter2 <sup>nd</sup> Quarter2 <sup>nd</sup> Quarter2 <sup>nd</sup> Quarter2 <sup>nd</sup> Quarter2 <sup>nd</sup> Quarter BeginsA7 scores 2 pointsWhilst attempting a lay-up A11 is pushed in the back by B10. This is not seen by the official and no foul is called. In reaction to B10's push in the back, A11 and B10 square up to each other.A11 swears at B10 and in retaliation B10 pushes A11 in the chest.A11 and B10 are both charged with technical foulsTeam A is granted a time-outA11 leaves the game and is substituted by A6 and B10 leave the game and are substituted by B2 (Current players on court A6, 7, 21, 37, 99 and B0, 2, 5, 7, 33)	
<b>10:00</b> 9:36 9:13 9:00	1* QuarterScore: Team A- 25; Team B- 24A7, 11, 21, 37, 99 and B0, 5, 7, 10, 33 enter the court to begin 2 <sup>nd</sup> Quarter2 <sup>nd</sup> QuarterBeginsA7 scores 2 pointsWhilst attempting a lay-up A11 is pushed in the back by B10. This is not seen by the officialand no foul is called.In reaction to B10's push in the back, A11 and B10 square up to each other.A11 swears at B10 and in retaliation B10 pushes A11 in the chest.A11 and B10 are both charged with technical foulsTeam A is granted a time-outA11 leaves the game and is substituted by A6 and B10 leave the game and are substitutedby B2(Current players on court A6, 7, 21, 37, 99 and B0, 2, 5, 7, 33)B0 scores 2 points	
<b>10:00</b> 9:36 9:13 9:00	1* Quarter Ends Score: Team A- 25; Team B- 242" <sup>d</sup> Quarter2" <sup>d</sup> Quarter BeginsA7, 11, 21, 37, 99 and B0, 5, 7, 10, 33 enter the court to begin 2 <sup>nd</sup> Quarter2" <sup>d</sup> Quarter BeginsA7 scores 2 pointsWhilst attempting a lay-up A11 is pushed in the back by B10. This is not seen by the official and no foul is called. In reaction to B10's push in the back, A11 and B10 square up to each other.A11 swears at B10 and in retaliation B10 pushes A11 in the chest.A11 and B10 are both charged with technical foulsTeam A is granted a time-outA11 leaves the game and is substituted by A6 and B10 leave the game and are substituted by B2 (Current players on court A6, 7, 21, 37, 99 and B0, 2, 5, 7, 33)B0 scores 2 pointsB2 scores 3 pointsPlay is stopped as B0 is on the floor injured.	
<b>10:00</b> 9:36 9:13 9:00	1* QuarterScore: Team A- 25; Team B- 24A7, 11, 21, 37, 99 and B0, 5, 7, 10, 33 enter the court to begin 2 <sup>nd</sup> Quarter2 <sup>nd</sup> QuarterBeginsA7 scores 2 pointsWhilst attempting a lay-up A11 is pushed in the back by B10. This is not seen by the officialand no foul is called.In reaction to B10's push in the back, A11 and B10 square up to each other.A11 swears at B10 and in retaliation B10 pushes A11 in the chest.A11 and B10 are both charged with technical foulsTeam A is granted a time-outA11 leaves the game and is substituted by A6 and B10 leave the game and are substitutedby B2(Current players on court A6, 7, 21, 37, 99 and B0, 2, 5, 7, 33)B0 scores 2 points	
<b>10:00</b> 9:36 9:13 9:00	1* Quarter Ends Score: Team A- 25; Team B- 242 <sup>nd</sup> Quarter2 <sup>nd</sup> Quarter2 <sup>nd</sup> Quarter BeginsA7 scores 2 pointsWhilst attempting a lay-up A11 is pushed in the back by B10. This is not seen by the official and no foul is called. In reaction to B10's push in the back, A11 and B10 square up to each other. A11 swears at B10 and in retaliation B10 pushes A11 in the chest. A11 and B10 are both charged with technical fouls Team A is granted a time-out A11 leaves the game and is substituted by A6 and B10 leave the game and are substituted by B2 (Current players on court A6, 7, 21, 37, 99 and B0, 2, 5, 7, 33)B0 scores 2 pointsB2 scores 3 points Play is stopped as B0 is on the floor injured. B0 leaves the game and is substituted by B14 and A21 leaves the court and is substituted by A8 (Current players on court A6, 7, 8, 37, 99 and B2, 5, 7, 14, 33)	
<b>10:00</b> 9:36 9:13 9:13 9:00 8:22	1* Quarter2"* QuarterAAAA10"* A10"* A <td></td>	
<b>10:00</b> 9:36 9:13 9:00 8:22	1* QuarterScore: Team A- 25; Team B- 242 <sup>nd</sup> QuarterA7, 11, 21, 37, 99 and B0, 5, 7, 10, 33 enter the court to begin 2 <sup>nd</sup> Quarter2 <sup>nd</sup> Quarter BeginsA7 scores 2 pointsWhilst attempting a lay-up A11 is pushed in the back by B10. This is not seen by the officialand no foul is called.In reaction to B10's push in the back, A11 and B10 square up to each other.A11 swears at B10 and in retaliation B10 pushes A11 in the chest.A11 and B10 are both charged with technical foulsTeam A is granted a time-outA11 leaves the game and is substituted by A6 and B10 leave the game and are substitutedby B2(Current players on court A6, 7, 21, 37, 99 and B0, 2, 5, 7, 33)B0 scores 2 pointsB2 scores 3 pointsPlay is stopped as B0 is on the floor injured.B0 leaves the game and is substituted by B14 and A21 leaves the court and is substituted by A8 (Current players on court A6, 7, 8, 37, 99 and B2, 5, 7, 14, 33)A6 scores 2 pointsWhilst A8 attempts a lay-up B14 grabs A8 by the shoulders in a dangerous manner and A8	
<b>10:00</b> 9:36 9:13 9:13 9:00 8:22	1* QuarterScore: Team A- 25; Team B- 242 <sup>nd</sup> QuarterA7, 11, 21, 37, 99 and B0, 5, 7, 10, 33 enter the court to begin 2 <sup>nd</sup> Quarter2 <sup>nd</sup> Quarter BeginsA7 scores 2 pointsWhilst attempting a lay-up A11 is pushed in the back by B10. This is not seen by the officialand no foul is called.In reaction to B10's push in the back, A11 and B10 square up to each other.A11 and B10 are both charged with technical foulsTeam A is granted a time-outA11 leaves the game and is substituted by A6 and B10 leave the game and are substitutedby B2(Current players on court A6, 7, 21, 37, 99 and B0, 2, 5, 7, 33)B0 scores 2 pointsB2 scores 3 pointsPlay is stopped as B0 is on the floor injured.B0 leaves the game and is substituted by B14 and A21 leaves the court and is substituted by A8 (Current players on court A6, 7, 8, 37, 99 and B2, 5, 7, 14, 33)A6 scores 2 pointsWhilst A8 attempts a lay-up B14 grabs A8 by the shoulders in a dangerous manner and A8 falls to the floor.	
<b>10:00</b> 9:36 9:13 9:13 9:00 8:22	1* Quarter Ends Score: Team A- 25; Team B- 242 <sup>nd</sup> QuarterA7, 11, 21, 37, 99 and B0, 5, 7, 10, 33 enter the court to begin 2 <sup>nd</sup> Quarter2 <sup>nd</sup> Quarter BeginsA7 scores 2 pointsWhilst attempting a lay-up A11 is pushed in the back by B10. This is not seen by the official and no foul is called. In reaction to B10's push in the back, A11 and B10 square up to each other.A11 swears at B10 and in retaliation B10 pushes A11 in the chest. A11 and B10 are both charged with technical fouls Team A is granted a time-out A11 leaves the game and is substituted by A6 and B10 leave the game and are substituted by B2 (Current players on court A6, 7, 21, 37, 99 and B0, 2, 5, 7, 33)B0 scores 2 points B2 scores 3 points Play is stopped as B0 is on the floor injured. B0 leaves the game and is substituted by B14 and A21 leaves the court and is substituted by A8 (Current players on court A6, 7, 8, 37, 99 and B2, 5, 7, 14, 33) A6 scores 2 pointsWhilst A8 attempts a lay-up B14 grabs A8 by the shoulders in a dangerous manner and A8 falls to the floor. The officials discuss B14's actions and decided that his actions are severe enough to	(2)
<b>10:00</b> 9:36 9:13 9:13 9:00 8:22	1* QuarterScore: Team A- 25; Team B- 242 <sup>100</sup> QuarterA7, 11, 21, 37, 99 and B0, 5, 7, 10, 33 enter the court to begin 2 <sup>nd</sup> Quarter2 <sup>nd</sup> Quarter BeginsA7 scores 2 pointsWhilst attempting a lay-up A11 is pushed in the back by B10. This is not seen by the officialand no foul is called.In reaction to B10's push in the back, A11 and B10 square up to each other.A11 swears at B10 and in retaliation B10 pushes A11 in the chest.A11 and B10 are both charged with technical foulsTeam A is granted a time-outA11 leaves the game and is substituted by A6 and B10 leave the game and are substitutedby B2(Current players on court A6, 7, 21, 37, 99 and B0, 2, 5, 7, 33)B0 scores 2 pointsB2 scores 3 pointsPlay is stopped as B0 is on the floor injured.B0 leaves the game and is substituted by B14 and A21 leaves the court and is substituted by A8 (Current players on court A6, 7, 8, 37, 99 and B2, 5, 7, 14, 33)A6 scores 2 pointsWhilst A8 attempts a lay-up B14 grabs A8 by the shoulders in a dangerous manner and A8 falls to the floor.The officials discuss B14's actions and decided that his actions are severe enough to disqualify B14 from the game.	2
<b>10:00</b> 9:36 9:13 9:13 9:00 8:22	1* Quarter Ends Score: Team A- 25; Team B- 242 <sup>nd</sup> QuarterA7, 11, 21, 37, 99 and B0, 5, 7, 10, 33 enter the court to begin 2 <sup>nd</sup> Quarter2 <sup>nd</sup> Quarter BeginsA7 scores 2 pointsWhilst attempting a lay-up A11 is pushed in the back by B10. This is not seen by the official and no foul is called. In reaction to B10's push in the back, A11 and B10 square up to each other.A11 swears at B10 and in retaliation B10 pushes A11 in the chest. A11 and B10 are both charged with technical fouls Team A is granted a time-out A11 leaves the game and is substituted by A6 and B10 leave the game and are substituted by B2 (Current players on court A6, 7, 21, 37, 99 and B0, 2, 5, 7, 33)B0 scores 2 points B2 scores 3 points Play is stopped as B0 is on the floor injured. B0 leaves the game and is substituted by B14 and A21 leaves the court and is substituted by A8 (Current players on court A6, 7, 8, 37, 99 and B2, 5, 7, 14, 33) A6 scores 2 pointsWhilst A8 attempts a lay-up B14 grabs A8 by the shoulders in a dangerous manner and A8 falls to the floor. The officials discuss B14's actions and decided that his actions are severe enough to	(2)

6:31	B21 scores 2 points	
6:20	During a fast-break attempt B7 is fouled by A7 from behind and an unsportsmanlike foul is	
	called on A7	
	A11 enters the game to replace A7 (Current players on court A6, 8, 11, 37, 99)	
	B7 scores both free throws	
5:39	Following constant questioning of officiating decisions, Coach B is charged with a technical	
	foul.	
	A11 scores the resulting free-throw	
	A37 leaves the game and is substituted by A4 (Current players on court A4, 6, 8, 11, 99)	
4:56	B5 scores 2 points	
3:52	A technical foul is charged to the Bench of Team A	
	B7 scores the free-throw	
	A6 leaves the game and is replaced by A15 (Current players on court A4, 8, 11, 15, 99)	
3:40	B2 is fouled by A15	
3:29	A4 is fouled by B5 in the act of shooting a 3 point shot, the shot does not enter the basket	
	A4 scores the 1 <sup>st</sup> free-throw	
	A4 misses the 2 <sup>nd</sup> free-throw	
	A4 scores the 3 <sup>rd</sup> free-throw	
	B2 and B33 leave the game and are substituted by B0 and B8 (Current players on court B0,	
	5, 7, 8, 21)	
3:13	B8 is fouled by A11	
2:46	B21 scores 3 points	
2:25	A11 is fouled by B21 in the act of shooting a 2 point shot, the shot does not enter the	
	basket	
	A11 scores both free-throws	
1:50	Whilst rebounding a shot, A99 elbows B0 in the ribs. This is not spotted by the official.	
	B0 reacts by violently pushing A99. As a result, A99 punches B0 in the face.	
	Reacting to A99's actions B10 leaves the team bench area and enters the court in order to	
	participate in the fight.	
	B0 then head-butts A99 in reaction to being punched in the face. Team A's Team Manager	
	enter the court encouraging A99 to take B0 out.	3
	After consulting with each other and the table officials, the officials decide:	* 201 <mark>8</mark>
	Age is disqualified, B0 is disqualified and B10 is disqualified for leaving the team bench	Rule
	area during a fighting situation. Team A's Team Manager must also the playing arena.	
	a lea dui nig a lighting situation. TeanrA's ream Manager must also the playing arena.	Change
	They decided that the penalties for A99 and B0's disqualifications cancel each other out	
	and Team A shall shoot 2 free throws* as a result of B10 entering the playing plus a further	
	4 free throws linked to the 2 Bench Technical Foul administered due to disqualifications.	
	The Technical Foul shots will be administered before the disgualification penalty.	
	Current players on court A4, 6, 7, 8, 21 and B2, 8, 9, 21, 33	
	A4 scores the 1 <sup>st</sup> free-throw	
	A4 misses the 2 <sup>nd</sup> free-throw	
	A4 scores the 3 <sup>rd</sup> free-throw	
	A4 scores the 4 <sup>th</sup> free-throw	
	Team B is granted a time-out	
1:22	B2 scores 3 points	
1:08	A6 scores 2 points	
1:00	A6 scores 2 points	
0:49.6	B8 scores 2 points	
0:21.2	B8 scores 3 points	L
·		

0:13.8	A7 scores 3 points	
0:02.3	B9 is fouled by A7 in the act of shooting a 2 point shot, the basket is successful	
	B9 scores the free-throw	
0:00	2 <sup>nd</sup> Quarter Ends	
	Score: Team A- 47; Team B- 50	
	Half Time Interval	
	<sup>3<sup>rd</sup> Quarter A4, 6, 7, 10, 11 and B5, 6, 7, 9, 33 enter the court to begin the second half</sup>	
10:00	3rd Quarter Begins	
9:32	A4 scores 2 points	
9:32	A4 scores 2 points A7 is fouled by B5	
	,	
8:55	B5 scores 3 points	
8:29	A6 scores 2 points	
8:03	A6 scores 2 points	
7:40	B33 is fouled by A6 in the act of shooting a 2 point shot, the shot does not enter the basket	
	B33 scores the 1 <sup>st</sup> free-throw	
7.00	B33 misses the 2 <sup>nd</sup> free-throw	
7:22	B6 scores 2 points	
6:49	A11 scores 2 points	
6:10	B33 is fouled by A8	
6:02	B9 scores 3 points	
5:35	B7 is charged with a technical foul for excessively swinging on the ring following an	
	unsuccessful dunk attempt	
	A6 misses the free-throw	
5:00	A10 scores 2 points	
4:51	B5 scores 2 points	
4:21	B7 is fouled by A10 in the act of shooting a 2 point shot, the shot does not enter the basket	
	B7 scores both free throws	
3:57	B9 scores 3 points	
	Team A is granted a time-out	
	B9 leaves the game and is substituted by B2 (Current players on court B2, 5, 6, 7, 33)	
3:35	A7 scores 3 points	
3:00	B2 is charged with a technical foul for arguing with the official	
	B2 leaves the game and is substituted by B9 (Current players on court B5, 6, 7, 9, 33)	
	A11 scores the free-throw	
2:22	B33 scores 3 points	
1:54	Coach A is charged with a technical foul after swearing at a table official	
	B5 scores the free throw	
	A6 and A7 leave the game and are substituted by A15 and A21 (Current players on court	
1.10	A4, 10, 11, 15, 21)	
1:40	A4 scores 3 points	
1:22	A4 scores 3 points	
1:14	A10 is fouled by B7 in the act of shooting a 2 point shot, the shot does not enter the basket	
	A10 scores the 1 <sup>st</sup> free-throw A10 misses the 2 <sup>nd</sup> free-throw	
1.01		
1:01	B33 scores 3 points	
0:48.9	B5 scores 3 points	
0:30.9	A15 is fouled by B9 in the act of shooting a 3 point shot, the shot does not enter the basket	
0.22.0	A15 scores all three free-throws	
0:22.0	A11 scores 3 points	
0:15.2	B7 scores 2 points	
0:02.5	A21 is fouled by B9 in the act of shooting a 3 point shot, the shot does not enter the basket	
	In frustration and disagreement with the official's decision B9 swears loudly and is charged	
	with a technical foul.	

	B9 leaves the game and is substituted by B21 (Current players on court B5, 6, 7, 21, 33)	
	A21 scores the free-throw as a result of the technical foul	
	A21 scores the 1 <sup>st</sup> free-throw for the act of shooting	
	A21 misses the 2 <sup>nd</sup> free-throw	
	A21 scores the 3 <sup>rd</sup> free-throw	
0:00	3 <sup>rd</sup> Quarter Ends	
	Score: Team A- 77; Team B- 78	
	Interval between <mark>3<sup>rd</sup> and 4<sup>th</sup> Quarters</mark>	
	During the interval between 3 <sup>rd</sup> and 4 <sup>th</sup> Quarters, A8 approaches the scorer to ask how	
	many fouls he had committed. Believing A8 had only committed one foul instead of two	
	he swears at scorer. This is heard by the official and A8 is charged with a technical foul	
	4 <sup>th</sup> Quarter	
	A4, 6, 10, 21, 37 and B5, 6, 8, 21, 33 enter the court to begin the 4 <sup>th</sup> Quarter	
10:00	B8 scores the free-throw as a result of the technical foul on A8	
	4 <sup>th</sup> Quarter Begins	
9:41	B33 scores 2 points	
9:14	A10 is fouled by B6 in the act of shooting a 2 point shot, the basket is successful	
	A10 misses the free-throw	
9:01	A10 scores 3 points	
8:33	B21 scores 2 points	
8:20	A4 leaves the game and is substituted by A7 (Current players on court A6, 7, 10, 21, 37)	
8:15	A37 scores 2 points	
7:57	B5 scores 2 points	
7:44	A21 scores 2 points	
7:32	A21 scores 3 points	
7:20	B8 scores 2 points	
7:10	During a fast-break attempt B6 is fouled by A7 from behind and an unsportsmanlike foul is	
	called on A7	
	A7 leaves the game and is substituted by A11 and B33 leaves the game and is substituted	
	by B7 (Current players on court A6, 10, 11, 21, 37 and B5, 6, 7, 8, 21)	
	B6 scores both free-throws	
7:00	B7 scores 2 points	
	Team A is granted a time-out	
	A11 leaves the game and is substituted by A4 and B21 leave the game and is substituted by	
	B9 (Current players on court A4, 6, 10, 21, 37 and B5, 6, 7, 8, 9)	
6:43	A4 is fouled by B9 in the act of shooting a 2 point shot, the shot does not enter the basket A4 scores both free throws	
6:10	A6 is fouled by B9 in the act of shooting a 2 point shot, the basket is successful	
	B9 leaves the game and is substituted by B21 (Current players on court B5, 6, 7, 8, 21)	
	A6 misses the free-throw	
5:25	B6 is fouled by A10 in the act of shooting a 3 point shot, the basket is successful	
	B6 scores the free-throw	
4:51	During a very physical box out, A4 and B5 square up to each other. A4 then pushes B5 and	(4)
	is charged with a technical foul	
	B5 retaliated and pushes A4 in the chest and is also assessed with a technical foul	
	In the meantime, A12 leaves the team bench area in order to support his team mate and	
	participates in the fighting situation	
	B9, who has already committed his 5 <sup>th</sup> personal foul, also leaves the team bench area and	
	participates in the fight	
	The Assistant Coach for also leaves his team bench area however he assists the officials in	
	retaining order	
	Order is then restored at that point.	

r		
	The officials consult each other and decide:	
	Technical fouls on A4 and B5 have equal penalties and therefore cancel each other out	
	A12 and B9 are disqualified for leaving their team benches during a fighting situation	
	Both coaches are charged with a bench technical foul and these technical fouls cancel each	
	other	
	Since these technical fouls are both coaches' 3 <sup>rd</sup> bench/ coach technical fouls they are	
	charged with a game disqualification	
	Since the assistant coach of Team B entered the court in order to re-establish order, he	
	shall not be disqualified	
	Both coaches, A12 and B9 must leave the arena as a result of receiving game	
	disqualifications / disqualifying fouls and A15 will now assume the role of Team A coach	
	and Team B's assistant coach will now become Team B's coach.	
	There are no further penalties to be administered	
	The following players then enter the court to continue the game:	
	A6, 10, 11, 15, 37 and B5, 6, 7, 8, 33	
3:12	All scores 2 points	
3:00	B7 scores 2 points	
1:44	A11 scores 2 points	
1.44	Team B are granted their first time-out of the 2 <sup>nd</sup> half	
1:12	B6 is fouled by A15 in the act of shooting a 2 point shot, the shot does not enter the basket	
1.12	B6 misses the 1 <sup>st</sup> free-throw	
	B6 scores the 2 <sup>nd</sup> free-throw	
0:56.4	A15 is fouled by B5 in the act of shooting a 2 point shot, the shot does not enter the basket	
010011	A15 scores both free-throws	
0:22.3	B7 is fouled by A10 in the act of shooting a 2 point shot, the shot does not enter the basket	
	B7 misses the 1 <sup>st</sup> free-throw	
	B7 scores the 2 <sup>nd</sup> free-throw	
	Team A is granted their final time-out	
0:08.6	A15 is fouled by B33 in the act of shooting a 2 point shot, the shot does not enter the	
	basket	
	A15 scores both free-throws	
	Team B is granted their final time-out	
0:00.3	B8 scores 3 points	
0:00	Games Ends	
	Score: Team A-101; Team B-102	
	Time: 19:43	
.2.00	Post-Game	
+2:00	The Table Officials sign/inscribe their name on the scoresheet	5
+2:30	The Umpires sign the scoresheet	
+3:00	The Crew Chief signs the scoresheet officially ending the officials' involvement in the game	

#### BASKETBALL ENGLAND OFFICIAL SCORESHEET

J.S.	-Fxan	nnle 5-fic	IALS' CU	P 201	6	Tim	ne 17:45 Date 10.	09.2016 Match No 05
BASKE	AND	RE	GEREES		v		UMPIRES	5
BE I	radition	al Scores	neet	Referee GI	REAT.	<b>D</b> . Um	pire 1 CALL, G.	Umpire 2 REF, L.
		•••••				IRST HALF SCO		HALF SCORE OVERTIME SCORE
Team A:	REFE	REES			A M	8 A	4 X 44 50 X 47	- B· ··· ·A · · · · ··· ····· 1 - 91 × - 91 - × -
Colour:	GREY	4			<b>1</b> 31		10(3)47 1 4 49	4692
Team Fouls		Period 1 2310	2 /E4	77	8/62	0 2 7 4	949 <sup>4th</sup> Quarter,	4:51 4 5
		Period 3 3 4 6		. (4) 1			98	orded as <b>6<sup>-</sup>c</b> since the penalties in the team fouls section.
		Period 3 5 TIO			3	12 is disq	ualified for fighting and t	his is recorded as shown in $\Im$
Time-outs Periods	1&2	3 & 4 7 3 10	Extra					sonal fouls, the fighting foul is to the right of the 5 <sup>th</sup> personal
						oul box.	959	6 1B
Licence No		Players	No No 1 2	Fouls				gainst both coaches. Since bot oul, these penalties cancel eac
114	SMITH, A		4 × 3 60				se are therefore recorde	
135	JONES, WILLIAMS		7 ×4"10	3490-	4 1/		71/2	oth coaches have committed th ch technical fouls to receive a
119	BROWN,	D.	8824	IN				rded as a 'GD' in the space
121	TAYLOR		10 X 6 5	<u>10</u> (4) 2.			ely to the right (as shown)	
125	DAVIES, WILSON,		12-646	FFF	111 21		122799	t coach are permitted to leave
147	EVANS	H. (CAP)	15 \$79'		2140		5 7 4	to assist the officials to restore
139	THOMAS		17		9	order. The lisqualifie	erefore, the assistant coa	ch from Team B is <u>not</u>
106	JOHNSON		21 10 -		1 25	iisquanne	a. (4)67	
103	ROBERT		37 8-	4 4.8		20	1068	
111	WALKER		99×92-	P 96840		220	10	
642	Coach: WRIG	HI, M. N	1. Urght	TOCH		3- Leavir	g the Team Bench Area Du	ring a Fight or Any Situation Which
-	Coach:		V		7271		May Lead t	
						Substitutes.	<mark>2<sup>nd</sup> Quarte</mark> excluded plavers or team f	er, 1:50 ollowers who leave the team bench
Team B:	UMPI	RES	· · · · ·					on which may lead to a fight shall b
	BLACK	1			8303		disqualified fo	
Colour:	DLACK				831	This is rec	31	with a superscript 'F', in this case
Team Fouls		Period 1 0767	97 2 /E3P	7' 8'	8344	Irrespect	<b>9<sup>F</sup> and Fs in all remaining</b> ive of the number of people	that leave the team bench area <u>a</u>
				1'IT		2 31	single bench technica	
		Period 3 / 577	<b>'</b> ¶' 4 <b> ' 4</b> '	4-6C	11		echnical, which are not cou	
Time-outs	-	-	· · ·		11 355		35811	مر عرب مربع بد مرجر بونيم
Periods	1 & 2 8 <b>9</b>	3 & 4 = 9 10	Extra	<b>⊨</b> ≓  ,′		5.85		
				Fouls	121	130	1 - Fouls Before the	
Licence No	2 - Disqualify 2 <sup>nd</sup> Quarte		No Perrin 1 2	3 4 5	4-36 4 4-37		a quarter except the minute	recorded in the same way as during is recorded as minute 0.
A disq		er, 7:32 corded by writing the	OX92		437		Technical F	الا کا کا کا کا کا کا دی ہے ہیں ا
		pt 'D', in this case $3^{D}$ .	2 X 01 7	GD	8	2)39	Unsportsmanlil	
4.33	WHITE,	P. (CAP)	5 × 7' 1	6E10	11 38		Disqualifying	
This is	also repeated in th	ne Team Fouls sectior	6×911	i i	1139		These are all repeated in the	e team fouls for Period 1.
. 411 .	EDWARD	S. R.	/ X / D'	9	4409		8 87	
477	HALL,S.	-	8 (26)	10 4 4 6		242	Coach technica	al Fouls: <b>O<sup>c</sup></b>
406	LEWIS, L			FFF	642	944	Bench technica	
444	JACKSO/		14 × 30 -		6 44 10		These two are <u>NOT</u> repe	ated in the team fouls
416	HILL, W.		21×8'-			8 44	491	
422	WARD, X		33 × 10'-		1.220.220			iod 2 A 22 B 26
		-0.11	~				30 B 28 Per	iod 4 A 24 B 24
774	Coach: BAKE	EK, Y. Y	Baller.	5°986691	Sinal Score:	vertime A	eam A_101_	Team B 102
חד		2. 10		4 4.85	CONTRACTOR CONTRACTOR			
Captain in cas	e of Protest				Name of winni	ng tearn: U	MPIRES	(19:43)
	LIC. NO	NAME	SIGNAT	URE		LIC. NO	NAME	SIGNATURE
Referee	1042 GRE		DGnea	t	Scorer		BAXTER, S.	J. Baster.
Umpire 1	1063 CALL		9850	T·.	Timekeeper 24" Operat		MOORE, T.	7 Moore.
Umpire 2	1099 REF	, L.		1		1003	YOUNG, O.	ORGANISER'S COPY
								, 0

Basketball England, EIS-Sheffield, Coleridge Road, Sheffield, S9 5DA. Tel: 0114 284 1060 Fax: 0114 284 1061 www.basketbaliengland.co.uk

, Ť	BASH	ETBALL ENGLAND OF	ICIAL SCO	DRESHEET	- RUNNING SCORE	/ERSION
BASKET	Example 5-	CIALS'CUP 2016	Time	17:45	Date 10.09.201	Match No_05
BE	<b>Running Scores</b>	sheet			UMPIRES	
~~~~	Venue <u>EIS, SHE</u>	FIELD . Referee	GREAT.	<u>_</u> Ump	ire 1 ④- Fighting Scenar <mark>4<sup>th</sup> Quarter</mark> , 4:51	<b>19</b> npire 2 <u><i>REF</i>, L</u> .
Team A:	REFEREES	21			chnical fouls are recorde cel each other, this is also	
Team Fouls	Period 1	2 XXX		ouls as a 'X'. 12 is disquali	ified for fighting and this i	s recorded as shown in
-	Period 3		Si		Iready received 5 person	al fouls, the fighting foul is
Time-outs Periods 1	&2 1 3&4 7	310 Extra	100	ecorded in th ersonal foul l	e space immediately to t box.	he right of the 5 <sup>th</sup>
Licence No	Players	No Payer Fouls		5 5	cal fouls are charged again receive a bench technical	125 125
114	SMITH, A.	4 × P Tc - (4) 1.	-	7 7	ther. These are therefore echnical also mean both	27 X 127 127
/35	JONES, B.	6 X P2	- 11	8 8	number of coach and bend	
117	WILLIAMS, C.	$7 \times U_2 P_1 U_2 GD$		10 10	50 (m) () () ()	recorded as a 'GD' in the
119	BROWN, D.	8 X P P 11 10 X P2 P1 P2	100		ately to the right (as show	
121	TAYLOR, E. DAVIES, F.	$10 \times T_2 P_1 P_2$			coach and/or assistant co n bench area during a figh	
/33	WILSON, G.	12-FFFFF			I FILL	coach from Team B is <u>not</u>
147	EVANS, H. (CAP)	15×PB	0	isqualified.	54 33 94	A 6 134 134
139	THOMAS, 1.	17-4	2.	15 15	11 58 55 10 98	<b>5</b> 6 135 135
106	JOHNSON, J.	21 × B	- 4	10 10 12	56 56 6	90-1-1-1-1-0-1-00-1-0
103	ROBERTS, K.	378	- 11	(3)- Leaving	the Team Bench Area Durin	
111	WALKER, L.	99 × Dc	<b>1</b>	18 18 6	Which May Lead to a 2 <sup>nd</sup> Quarter, 1:5	
642	Coach: WRIGHT, M.	M. Wright B, C, E	GGD		xcluded players or team follo	400 440
Team B:	UMPIRES.		4) 4. & 5. 🕖	21 21	iring a fight or during any sit fight shall be disqualified fo ed by writing an 'F' and Fs in a	or 'fighting'.
Team Fouls	Period 1			23 28 5	the number of people that le	143 143
	Period 3		/ 1		single bench technical is al	1104 44 144
Time-outs			1. /		cal, which are not counted t	447 447
Periods 1	& 2 <mark>8</mark> 9 3 8 4 4 4 4 4 4 4 4 4 4 4 4 4 4 4 4 4 4	/O Extra		2828	1)- Fouls Before the Start	108 148 148
Licence No	Players	No Payer in 1 2 3 4			nning Scoresheet and the FIE s for recording fouls, fouls co	BA and IWBF Scoresheets do
467	ROBINSON N.	0 x Dc	4 / 18	the game ar	re recorded in the same way	
479	2- Disqualifying Fouls 2 <sup>nd</sup> Quarter, 7:32			32 <b>1</b> 7 33 <b>B</b> 7	Interval technical Fou	
	tsmanlike foul is recorded by writing		16	34 34	Interval unsportsmanlike	
followed	l by the number of free-throws, in t			These	are all repeated in the team	
4This is a	case D <sub>2</sub> . Iso recorded in the Team Foul Section		- 4	3 3 7	21 78 76 5 116	116 156 156
406.	WOOD . To	9 × P3 P3 T1 P2 F	RF14	37	2 Interval coach technical	Fouls: C1 157 157
494	LEWIS, U.	DaxTEFFF	<b>1</b>	38	Interval bench technical	
444	JACKSON, V.	14 × D2	七 坦	• 20 Th	ese two are <u>NOT</u> repeated ir	
416	HILL, W.	21 × P2	4	40		120 160 160
4-22	WARD, X.	33 × P2		riod 1 A 2	5 B 24 Period 2	
	Casely DAVED V		BCGD Extra P	riod 3 A 3	B 28 Period 4	A 24 B 24
774	Coach: BAKER, Y Assistant Coach: LEE, Z.	YBare · · · O2	Final Score:		/0/ Team B	102
Captain in cas			4. & 5. Name of wir		UMPIRES	(19:43)
I L	IC. NO NAME	SIGNATURE		LIC. NO	NAME	SIGNATURE
	042 GREAT, D.	() Great.	Scorer	1036	BAXTER, S.	Soute.
	063 CALL, G.	gcan.	Timekeeper	1011	MOORE, T.	TMOOR
	099 REF, L.	LRef.	24" Operator	1053	YOUNG. O.	oyound.
			2 G.		1. 	ORGANISER'S COPY

Basketball England, EIS-Sheffield, Coleridge Road, Sheffield, S9 5DA. Tel: 0114 284 1060 Fax: 0114 284 1061 www.basketballengland.co.uk

#### FEDERATION INTERNATIONALE DE BASKETBALL INTERNATIONAL BASKETBALL FEDERATION **Example 5**-SCORESHEET 4 - Fighting Scenario 4<sup>th</sup> Quarter, 4:51 **FIBA Scoresheet** A4 and B5's technical fouls are recorded as $T_c$ since the penalties cancel each other, this is also recorded in the team Competition CUP 2016 Date 10.09.2016 Time 17:45 fouls section. Cre A12 is disqualified for fighting and this is recorded as shown in $(\widehat{3})$ Place SHEFFIELD (GBR) Game No. 05 Since B9 has already received 5 personal fouls, the fighting Team A REFEREES foul is recorded in the space immediately to the right of the Time-outs Team fouls 5<sup>th</sup> personal foul box. Period 1 XXXX 2 XXXX Bench technical fouls are charged against both coaches. Since Period 3 XXX 4 (XXX) both coaches receive a bench technical foul, these penalties 310 cancel each other. These are therefore recorded as Bc. **Extra periods** These bench technical also mean both coaches have Licenc Players No. (4) 1. 5 committed the required number of coach and bench technical in PIC fouls to receive a Game Disqualification. This is recorded as a 114-SMITH, A 4 $\otimes$ 'GD' in the space-immediately to the right (as shown). X 35 JONES B 6 \*NOTE\*- The coach and/or assistant coach are permitted to UzP, Us WILLIAMS C leave the team bench area during a fight to assist the officials 8 Coaching Licence Numbers to restore order. Therefore, the assistant coach from Team B The FIBA Scoresheet does not have a space for the Pi Pa 10 is **not** disqualified. licence number of either the Coach or Assistant 11 Ic Coach FIE A 10 In 12 12 12 52 52 132 132 To record this on the scoresheet, enter this in 92 92 P P3 (4) 2. 8 15 brackets before the coach's 3- Leaving the Team Bench Area During a Fight or Any Situation Which 17 ST THOMAS, I. May Lead to a Fight 106 JOHNSON, J 21 2<sup>nd</sup> Quarter, 1:50 $(\mathbf{X})$ 37 103 ROBERTS, K. Substitutes, excluded players or team followers who leave the team bench 99 area during a fight or during any situation which may lead to a fight shall be 111 WALKER disqualified for 'fighting' BIC. B (642) WRIGHT, M Coach M. Wugh This is recorded as an 'F' and Fs in all remaining foul boxes (as shown). Assistant Coach (4) 4. & 5. Irrespective of the number of people that leave the team bench areaa Team B UMPIRES single bench technical is also charged. 140 140 \*NOTE\*- This is **not** recorded as a team foul since the penalty is a bench **Team fouls Time-outs** 6 technical, which are not counted towards team fouls. Period 1 XXXX 2 XXXXX 89 Period 3 12 2 2 (4)143 143 910 **(4)** 1 1 - Fouls Before the Start of the Game **Extra periods** Since the BE Running Scoresheet and the FIBA and IWBF Scoresheets do Fouls not use minutes for recording fouls, fouls committed before the start of Licen Players No. the game are recorded in the same way as during a quarter, i.e. 2 - Disqualifying Foul 0 Ø Interval technical Fouls: $T_1$ 148 148 2 $\bigotimes$ Interval unsportsmanlike Fouls: U<sub>2</sub> 2<sup>nd</sup> Quarter, 7:32 1 200 CM 149 5 Interval disgualifying Fouls: D<sub>2</sub> 149 An unsportsmanlike foul is recorded by writing 'D', × Tc P. Рз followed by the number of free-throws, in this P, These are all repeated in the team fouls for Period 1. 6 × case D<sub>2</sub>. This is also recorded in the Team Foul Section. 71 71 7 (4) Interval coach technical Fouls: C1 8 Interval bench technical Fouls: B1 TAP F 9 Ø 406 WOOD . 7 These two are **NOT** repeated in the team fouls FFF 8 494 LEWIS, U. × Tc n 38 5 155 35 75 75 115 115 155 444 JACKSON, 14 × 21 76 76 116 116 156 156 36 3 21 416 HILL W. 21 33 × 33 37 77 117 117 157 157 422 WARD X 4 38 (78) 158 78 118 118 158 28 119 119 159 3 35 () 28 70 8 159 (774) BAKER C, B2BC GD Coach 11 thate 120 120 160 160 Assistant Coach (717) LEE 40 80 80 4 (4) 4. & 5. 24 BRACK Scores 25 BAXTER, S Period 1 B Scorer 26 5 - Table Officials' Names Assistant scorer CASH On the FIBA and IWBF International Scoresheets only, the table 28 MOORE Timer officials **NOW DO** sign the scoresheet. Like all other formats of the 24 scoresheet, table officials' names are written in the form: YOUNG.O Shot clock operator EXTRA PSURNAME, I. Final Score Team A /O/ Team B /O2 **Crew Chief** rea UMPIRES **Umpire 2** Name of winning team Umpire 1

Game ended at (hh:mm)

Captain's signature in case of protest

19:43

# **Fighting Situations**

Below clarifies the rule regarding fighting situations and how to record these on the scoresheet.

For clarification, fighting is physical interaction between 2 or more opponents (players, substitutes, coaches, assistant coaches, excluded players and accompanying delegation members). This article only applies to the substitutes, coaches, assistant coaches, excluded players and accompanying delegation members) members who leave the confines of the team bench area during a fight or during any situation which may lead to a fight.

Should any of the above mentioned personnel leave the team bench area they shay be disqualified.

**Only the coach and/or assistant coach** are permitted to leave the team bench area during a fighting situation **providing they intend to restore order**. Should this be the case, they shall not be disqualified.

The penalty for an active fighting situation is a player disqualification foul for fighting (D<sub>2</sub>) and a single **bench** technical foul with <u>2 free-throws</u>, regardless of the number of personnel that leave the bench area. Since these are substitute and bench technical foul, they are **not** counted as team fouls. The penalty for a non-active fighting situation for a substitute is covered under the bench technical foul (B<sub>2</sub>) above. Any excluded players and accompanying delegation members leaving the bench are disqualified and the penalty is a bench technical foul with 2 free throws per individual leaving the bench.

Below outlines a number of scenarios and how these should be recorded.

## Only substitute A7 (who currently has committed 2 personal fouls) leaves the team bench area

Traditional:

Running:

V YOU	138	BRONZE, T.	7 🗙 3′ 8 <sup>F</sup> F F F	138	BRONZE, T.	7 X P2 F F F F
	642		8 <sup>8</sup>	642 (		B <sub>2</sub>
Assistant Coach: SILVA, F. ()	643	Assistant Coach: SILVA, F.		643	Assistant Coach: SILVA, F.	

# 2. Only substitute A7 (who currently has committed 5 personal fouls) leaves the team bench area

7 X 1' 2' 6<sup>T</sup> 4 7

#### Traditional:

138

642 643 BRONZE, T. Coach: GOLD, V.

sistant Coach: SILVA F

138	BRONZE, T.	7 X P2 P1	T <sub>1</sub>	Ρ	Ρ	F
642	Coach: GOLD, V.		B <sub>2</sub>			
643	Assistant Coach: SILVA, F.					

Running:

# 3. One substitute from each team (A7 and B2) leaves the team bench area

NOTE THE CANCELLED PENALITES USING 'c'.

#### Traditional:

AM A							
138	BRONZE, T.		7 X	3' 8 <sup>F</sup>	F	F	F
642	Coach: GOLD, V.	\[ford]			8 <sup>8</sup> c		
643	Assistant Coach: SILVA, F.	1 good					

EAM A						
138	BRONZE, T.		7 🗙 P2 F	F	F	F
642	Coach: GOLD, V.	Vilad		B <sub>C</sub>		
643	Assistant Coach: SILVA, F.	12000				

Running:

AM B					
569	PEREZ, A.	2 X 6 1'	9 <sup>F</sup>	F	F
820	Coach: FERNANDEZ, J. JF		9 <sup>8</sup> c		
881	Assistant Coach: ROCHA, C.				

MB				
569	PEREZ, A.	2 X P P3 1	= F	F
820	Coach: FERNANDEZ, J.	E	c	
881	Assistant Coach: ROCHA, C.			

## 4. Coach A only leaves the team bench area (no players leave the team bench)



#### 5. Assistant Coach A only leaves the team bench area (no players leave the team bench)

	Traditional:		Running:	
642 643	Coach: GOLD, V. Assistant Coach: SILVA, F.	8 <sup>8</sup> 8 <sup>F</sup> F F	642         Coach: GOLD, V.         B2           643         Assistant Coach: SILVA, F.         F	F

## 6. Coach A and Assistant Coach A only leave the team bench area (no players leave the team bench)

Traditional:

Running:

642	Coach: GOLD, V.	Verold	8 <sup>D</sup> F F	42	Coach: GOLD, V.	D2	F	F
643	Assistant Coach: SILVA, F.	1 your	8 <sup>F</sup> F F	43	Assistant Coach: SILVA, F.	F	F	F
								_

# **Scoresheet Errors**

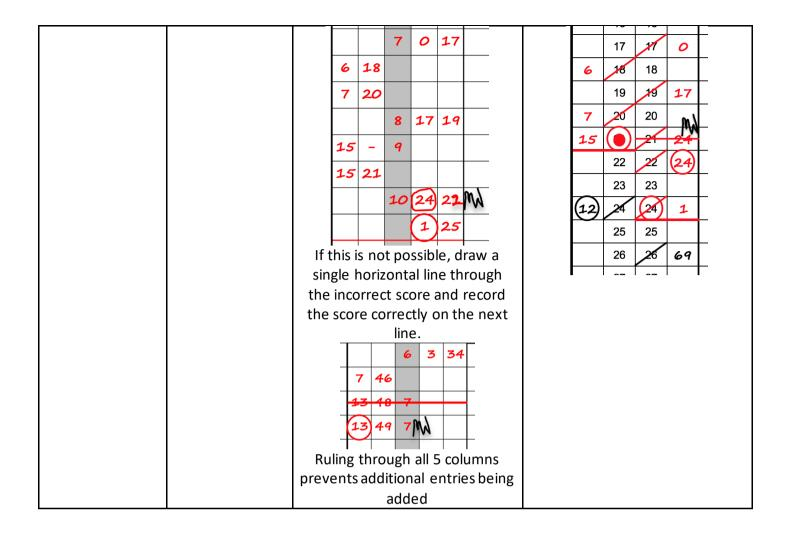
All officials make mistakes from time to time; it is important that any mistakes are corrected as soon as possible and in the appropriate way.

## A mistake on the scoresheet can be corrected up until the Crew Chief signs the scoresheet at the end of the game, even if this affects the overall result of the game.

It is also important that when a mistake is made, the Crew Chief is made aware and acknowledges the mistake by signing or initialling the scoresheet adjacent to the mistake.

Below explains the process of correcting errors made on each type of scoresheet.

Case	Evampla	Method of Correction-	Method of Correction-		
Case	Example	Traditional Scoresheet	Running Scoresheet		
Case 1: Less points recorded than required	3-point basket recorded as a 2- point basket.	If the entry can be <b>easily and</b> <b>clearly</b> corrected, then this can be completed as below:	Draw a single horizontal line through the incorrect score and record the score correctly.		



Case	Example	Method of Correction- Traditional Scoresheet	Method of Correction- Running Scoresheet
Case 2: More points recorded than required	2-point basket recorded as a 3- point basket.	If the entry can be easily and clearly corrected, then this can be completed. If this is not possible, draw a single horizontal line through the incorrect score and record the score correctly.	Running ScoresneetThe scorer shall recordimmediately the correct score,but not draw a horizontal linethrough the incorrect score,instead he should draw a smalldot (·) to indicate this is wherean error has occurred and waitto see what happens next.Should a free throw be scorednext (meaning the scorer mustoverwrite the error), the freethrow shall be recorded bydrawing the successful freethrow dot (·) over the existing /.Should the scorer of the freethrow be the same number asthe error, no further number isrequired to be written:

Case	Example	Method of Correction- Traditional Scoresheet	Method of Correction- Running Scoresheet
Case 3:	A7 is credited	Draw a single horizontal line	The scorer shall record
Recording Points	with 2 points	through the incorrect score and	immediately the correct score,
for the Incorrect	instead of B7	record the score correctly on the	but <b>not</b> draw a horizontal line
Team		next line.	through the incorrect score,
Tealli			instead he should draw a small
		8 12 91	dot $(\cdot)$ to indicate this is where
		9 85 9	an error has occurred and wait
		7 87 10	to see what happens next.
		MA 7 93	MA 86 86
			88 88
			89 88
			90 90 90 91 91 12
			92 92
			93 83 7
			Should the next score for the
			affected team (Team A here) not
			be affected by the error, scoring
			should continue as normal:
			<b>9 85 85 10 1 1 1 1 1 1 1 1 1 1</b>
			10 88 88
			89 89 90 90 90
			91 91 12
			92 92
			93 93 7
			Should the next score for the
			affected team be affected by the
			error, this should be recorded in
			the same way as Case 2:
			9         85         85           N         86         86
			<b>M</b> 00 00 <b>71 87</b> 87
			88 88
			89 89
			90 90 91 91 12
			92 92
			93 83 7

Case	Example	Method of Correction-Traditional Scoresheet				al		od of Corre ning Scores			
Case 4:	Team A scores	Scores	Period 1	Α	22	В	31	Period 2	A 2628 M	В	30
Incorrectly	26 points in		Period 3	Α_		В_		Period 4	Α	В_	
recording the	period 2 as	Ex	tra Periods	Α		В					
number of	opposed to 28.										
points scored in a period											

# **Complex Game Scenarios:**

# Default, Forfeiture and Abandonment of Games

Below is guidance on how to complete a scoresheet when a game is lost by default, forfeiture or a game is abandoned.

# **General Notes**

- Remember that the scoresheet is an accurate record of the game played.
- If the game is played, complete the scoresheet ensuring that no further scores, fouls, team list or summary
  points can be added after the event.
- Any event which results in disqualifications, forfeit or default wins will also be reported within 48 hours to the Competitions Department, in addition, the Crew Chief is required to write a brief summary on the back of the scoresheet, Article 46.10- FIBA Rules.

## Examples

# 1) Game does not start due to team only having 4 players 15 minutes after the scheduled tip-off time.

Following Article 20 of the FIBA Rules, the game has been lost by forfeit and the score is recorded as 20-0.

Procedure:


- Complete the scoresheet header and team list for the team which is present.
- A team is permitted to arrive 15 minutes after the advertised tip-off time. At least 10 minutes prior to this time, the scorer shall obtain the starting 5 players and the captain of the team that is present. The coach of this team must then sign the score sheet.
- If there are more than 4 players from the offending team entered onto the scoresheet, rule through any players who are not present at the game.
- 15 minutes after the original tip-off time, the time at which the game is awarded, the scorer shall:
  - Using the dark colour, rule through any unused spaces in the team list for the team that is present
  - Using the dark colour, write "ABSENT" in the players' names section of the team list of the team that is not present
  - Record the final score as 20 0 (or 0 20) and record the name of the winning team in the footer and complete the footer information.
  - Sign the scoresheet, Table Officials first followed by the Umpire(s) and finally the Crew Chief.
  - The Crew Chief must then write a brief report, which is signed, dated and the time of writing included, on the back of the scoresheet, followed by a detailed report sent to the organising body.

This is shown below:

Team that is present:

Team that is not present:

	Scores section:									
Scores	Period 1	А	В	Period 2	Α	В				
	Period 3	Α	в	Period 4	Α	в				
Extra Periods A		Α	в							
Final Sc	ore: Tear	m A	20	Team B		0				
Name of winning team:			TABLE OF	FICIALS		(12:15)				



Note, the scorer is not required <u>**not**</u> rule through the unused fouls, timeout etc. as the game was not played.

See Example Scoresheet 3, for an example of this Complex Scenario.

#### 2) Team refuses to re-enter the court to continue the game after been instructed to do so by the Crew Chief.

Following Article 20 of the FIBA Rules, the game has been lost by **forfeit** and the score is recorded as **20-0**.

## Procedure:

- As the game has started rule through any unused foul, time out and any unused team list boxes.
- Regardless of the point in the game, using the **dark** colour, double underline the final score, and if using the Running Scoresheet, circle the final score at the point the game was stopped.
- Complete the footer of the scoresheet. If any periods have not been played, put a "/" in the relevant spaces in the Scores section. If periods have been partially completed, write the number of points scored up until the game was stopped in the Scores section.
- Record the final score as 20 0 (or 0 20) and record the name of the winning team in the footer and complete the footer information.
- Sign the scoresheet, Table Officials first followed by the Umpire(s) and finally the Crew Chief.
- The Crew Chief must then write a brief report, which is signed, dated and the time of writing included, on the back of the scoresheet, followed by a detailed report sent to the organising body.

#### 3) Team has fewer than 2 players on the playing court ready to play and...

#### a) The team reduced to fewer than 2 players are <u>ahead (or the game is tied)</u> at the point the game is stopped.

Following Article 21 of the FIBA Rules, the game is lost by <u>default</u>.

Procedure:

- As the game has started, always using the **dark** colour, rule through any unused personal foul, team foul and time out boxes.
- Regardless of the point in the game, using the **dark** colour, double underline the final score, and if using the Running Scoresheet, circle the final score at the point the game was stopped.
- Complete the footer of the scoresheet. If any periods have not been played, put a "/" in the relevant spaces in the Scores section. If periods have been partially completed, write the number of points scored up until the game was stopped in the Scores section.
- Record the final score as <u>2-0</u> in favour of the team who the game is awarded to.
- Sign the scoresheet, Table Officials first followed by the Umpire(s) and finally the Crew Chief.
- The Crew Chief must then write a brief report, which is signed, dated and the time of writing included, on the back of the scoresheet, followed by a detailed report sent to the organising body.

## b) The team reduced to fewer than 2 players are <u>behind</u> at the point the game is stopped.

Following Article 21 of the FIBA Rules, the game is lost by default.

Procedure:

- As the game has started, always using the **dark** colour, rule through any unused personal foul, team foul and time out boxes.
- Regardless of the point in the game, using the **dark** colour, double underline the final score, and if using the Running Scoresheet, circle the final score at the point the game was stopped.
- Complete the footer of the scoresheet. If any periods have not been played, put a "/" in the relevant spaces in the Scores section. If periods have been partially completed, write the number of points scored up until the game was stopped in the Scores section.
- Record the final score as the score <u>at the point where the game was stopped</u>.
- Sign the scoresheet, Table Officials first followed by the Umpire(s) and finally the Crew Chief.
- The Crew Chief must then write a brief report, which is signed, dated and the time of writing included, on the back of the scoresheet, followed by a detailed report sent to the organising body.

## 4) Game abandonment

This covers a game which is stopped prior to the game being completed and includes:

- injuries to players
- venue issue
- for Basketball England Junior National League games, a junior team being unsupervised by a DBS checked adult due to disqualifications

## Procedure:

- As the game has started, always using the **dark** colour, rule through any unused personal foul, team foul and time out boxes.
- Regardless of the point in the game, using the **dark** colour, double underline the final score, and if using the Running Scoresheet, circle the final score at the point the game was stopped.
- Complete the footer of the scoresheet. If any periods have not been played, put a "/" in the relevant spaces in the Scores section. If periods have been partially completed, write the number of points scored up until the game was stopped in the Scores section.
- Record the final score as the score <u>at the point where the game was stopped</u>.
- Record the winning team as the team leading at the point the game is stopped, regardless of any injuries which have led to the game being stopped.
- Sign the scoresheet, Table Officials first followed by the Umpire(s) and finally the Crew Chief.
- The Crew Chief must then write a brief report, which is signed, dated and the time of writing included, on the back of the scoresheet, followed by a detailed report sent to the organising body.

The organising body will decide on the final outcome of the game or if the shall be replayed.

# Captain Signature Under Protest Procedure

If a team believes that its interests have been adversely affected by a decision of an official or by any event that took place during the game, they are able to sign the scoresheet under protest.

FIBA Rules Section C outlines the procedure in which this is completed and states:

- The captain of the team protesting shall, within 15 minutes of the end of the game, inform the **Crew Chief** that his team is protesting the result of the game and signs the scoresheet in the correct section of the scoresheet. For Basketball England Competitions, the Captain must inform the Crew Chief immediately at the end of the game that he wishes to sign the scoresheet under protest. He must then physically sign the scoresheet within 15 minutes.
- In order to make this protest valid, the official representative of the team (of national federation in the event of international competitions) must give confirmation of this protest **in writing** to the organising body (FIBA in the case of an international competition). It is sufficient to write:

[Name of team protesting] wishes to protest against the result of the game[include match number, if applicable] between [Home team] and [Away team] held on [date].

- In the event the protest is rejected, the protesting team must deposit the required amount to the organising body or FIBA representative/ President of the Technical Committee during international games
- Within 1 hour following the end of the game the team must submit its protest to the organising body.

# **Notes for Officials**

It is important that officials are fully aware of the procedures outlined above in the event this occurs at a game they are officiating. Below is some further important additional information for officials to be aware of.

- Only the playing <u>captain</u> (who must not have been disqualified during the game), is eligible to sign the scoresheet under protest. In the event of the captain nominated by the coach prior to the game being disqualified, the new captain as nominated by the coach may sign the scoresheet under protest.
- The **Crew Chief** must submit a detailed report to the organising committee within **1 hour of the** end of the game.
- It is important that the officials make a note of the time at which:
  - 1. The game ends, which will be included after the name of the Winning Team
  - 2. The captain signs the scoresheet under protest
  - 3. The Crew Chief submits his report

as all of the above may affect the validity of the protest.

Officials are **not** required to make a note of the protest on the scoresheet. It will be apparent that a team has protested due to the captain's signature under protest and the reports and correspondence to the organising body.

# Amendments

Occasionally it is necessary to make changes to the way table officials carry out their roles, including completing the scoresheet. These changes occur for a number of reasons including: amendments and additions to the FIBA Rules; changes made by the FIBA Table Officials Development Group; or changes to mechanics.

# FIBA Rules 2017 Summary of Change

Below summarises changes to completing the scoresheet as a result of changes to the FIBA Rules or mechanics.

Date Introduced	No.	Subject	Description of New Rule	Method of Recording
October 2017	1	Game Disqualifications	A player will receive a <b>Game</b> <b>Disqualification</b> if he receives one technical foul <i>and</i> one unsportsmanlike foul.	Basketball England Traditional Scoresheet         11       7 <sup>U</sup> 3       2 <sup>T</sup> GD         Basketball England Running Scoresheet and FIBA and IWBF         Scoresheets         11       X       U <sub>2</sub> P       T <sub>1</sub> GD
October 2017	2	Officials' Names and Nationalities	For <b>international</b> <b>games only</b> the International Olympic Committee country code should be entered after the official's name in the header of the scoresheet.	International Games: Crew Chief <u>NORTH, M. (FRA)</u> Umpire 1 <u>MIDLANDS, D. (GER)</u> Umpire 2 <u>SOUTH, G. (NED)</u> Non-international Games: Referee <u>NORTH, M.</u> Umpire 1 <u>MIDLANDS, D.</u> Umpire 2 <u>SOUTH, G.</u>
October 2017	3	Team Lists	If a team presents less than 12 players, draw a single horizontal line through the one blank entry if 11 players are entered. If 10 players or less are entered, draw a horizontal line to the start of the first foul box and continue diagonally to the last foul box (as shown).	A team presents 11 players         Fouls         134       SMITH, A.         135       JONES, B.         137       WILLIAMS, C.         138       WILSON, G.         139       BKOWN, D.         132       TAYLOR, E.         133       WILSON, G.         134       SMITH, N.         135       JONES, F.         131       Homoson, J.         132       TAYLOR, E.         133       WILSON, J.         139       THOMAS, I.         144       SMITH, A.         442       Coasch: WRIGHT, M.         Measuretexe       Homoson and the second and t

October 2017	4	Recording Baskets	The scorer may use either a '/' or a '∖' to indicate the new running score for that team. This however should be consistent for both teams.	Right-handed1717 $0$ 618181914177202015212122222423231224125252626692727	Left-handed 17 7 0 6 18 18 19 18 17 7 20 20 15 21 22 22 22 24 23 23 12 25 25 26 26 26 69 27 27
October 2017	5	Team Fouls	Unused team foul boxes are ruled through with a double line using the quarter colour for that period.	Basketball England Tra Period 1 1'2" 8 9 Period 3 3 9' Basketball England Running Sco Scoresh Period 1 XXXX Period 3 XX	$2 \overline{3' 5 6'} = 4$ $4 \overline{4 5'' 7 8'}$ oresheet and FIBA and IWBF
October 2017	6	Player and Coach Fouls	At the end of Period 2 and at the End of the Game, the scorer shall draw a thick line between the foul spaces that have been used and those that have not, this shall be completed in the dark colour.		
October 2017	7	Disqualification of Substitutes and Disqualifying Fouls (Fighting)	The penalty for a disqualified substitute (player on bench) and disqualifying of player(s) as a result of leaving the bench area to participate in a fight is <b>2 free</b> <b>throws.</b>	Disqualification (Substitute)       Trad       86 × 4 <sup>p</sup> 4 <sup>g</sup> 2       86 × 2 <sup>p</sup> 4 <sup>g</sup>	Disqualification (Fighting) 24 $\times$ 7 <sup>F</sup> F F F F 7 <sup>B</sup> 24 $\times$ F F F F B <sub>2</sub> 324 $\times$ F F F F F 324 $\times$ F F F F F
October 2017	8	Ruling-off	At the end of the game, rule through the 'Player In' box if a player does not enter the game.	Licence No         Players           114         SMITH, A.           135         JONES, B.           117         WILLIAMS, C.           119         BROWN, D.           121         TAYLOR, E.           125         DAVIES, F.           133         WILSON, G.           147         EVANS, H. (CAP)           139         THOMAS, I.           642         Coach: GOLD, V.           Assistant Coasth         Coasth	No $Fourse         Fourse         1         2         3         4         5           4         X         P2         P         P         P         P         P         P         P         P         P         P         P         P         P         P         P         P         P         P         P         P         P         P         P         P         P         P         P         P         P         P         P         P         P         P         P         P         P         P         P         P         P         P         P         P         P         P         P         P         P         P         P         P         P         P         P         P         P         P         P         P         P         P         P         P         P         P         P         P         P         P         P         P         P         P         P         P         P         P         P         P         P         P         P         P         P         P         P         P         P         P         P         P         P         P        $

October 2017	9	Overtime Colours		e completed in the same colour as <mark>the 2<sup>nd</sup> and 4<sup>th</sup> Quarters</mark> as it is considered a continuation of <mark>the 4<sup>th</sup> Quarter</mark> .		
October 2017	9	Overtime Minutes	All overtime (s) are considered as a continuation of Period 4; the first minute of the first period of overtime is recorded as minute 11 and so on.	Running Score:Fouls: $\overline{1}$ $\overline$		
October 2017	10	Name of Winning Team	In the event of the first leg of a two-leg (aggregate score) match ending in a tie, the winning team is recorded as '-'.			
October 2017		End of Game Time	At the end of the game the scorer shall record the time (in brackets and to the nearest minute) at which the game ended in the bottom right corner of the Name of Winning Team box.	Scores       Period 1       A       25       B       17       Period 2       A       16       B       27         Period 3       A       24       B       30       Period 4       A       27       B       16         Extra Periods       A       -       B       -       -       -       -       -       -       -       -       -       -       -       -       -       -       -       -       -       -       -       -       -       -       -       -       -       -       -       -       -       -       -       -       -       -       -       -       -       -       -       -       -       -       -       -       -       -       -       -       -       -       -       -       -       -       -       -       -       -       -       -       -       -       -       -       -       -       -       -       -       -       -       -       -       -       -       -       -       -       -       -       -       -       -       -       -       -       -       -       - </td		
October 2017	11	Captain Signature Under Protest	Rule through the Captain Signature Under Protest box with a single horizontal line at the end of the game.	Captain in case of Protest		
October 2017	12	Losing a Game by Forfeit	If a team is unable to field 5 players 15 minutes after the scheduled tip-off time, the scorer shall write "ABSENT' in the player spaces of the team which is not present.	Licence No         Players         No         May         Fouls           I         2         3         4         5           I         I         2         3         4         5           I         I         I         I         I         I         I         I         I         I         I         I         I         I         I         I         I         I         I         I         I         I         I         I         I         I         I         I         I         I         I         I         I         I         I         I         I         I         I         I         I         I         I         I         I         I         I         I         I         I         I         I         I         I         I         I         I         I         I         I         I         I         I         I         I         I         I         I         I         I         I         I         I         I         I         I         I         I         I         I         I         I         I         I         I         I         I		
October 2017	13	Table Officials' Names and Signatures	On the FIBA and IWBF International Scoresheets, table officials' names are entered as SURNAME, I. and sign the scoresheet to the right of their	Scorer: BAXTER, S. Assistant Scorer: CASH, W. Timer: MOORE, T. 24" Operator: YOUNG, O.		

	name at the end of the game.	

# Changes

Below is a summary of the changes that have been made since the publication of the version 1 of the Scoresheet Manual, along with the reason for the change.

No.	Subject	New Method/ Mechanic	Previous Method/ Mechanic	Reason for Change			
1	Free- throws	On the Traditional Scoresheet, box round each <u>set</u> of free-throws, i.e.: M         B           3         6         3           6         -         -	Box round each <u>individual</u> free- throw, i.e.: M B 3 6 3 6 -	This was changed in order to distinguish between sets of free-throws when checking the scoresheet.			

# Clarifications

We try and make the information within this manual as clear and unambiguous as possible, however occasionally questions and scenarios arise which are not covered and require clarification. Below is a list of scenarios that we have been asked to clarify.

No.	Subject	Question	Answer
1	Free- throws	Suppose three free- throws are awarded with only two lines of the current column remaining. Should the last two lines be ruled through and both free-throws be recorded together in the next column?	Yes, if there are insufficient rows remaining for all free-throws, rule through each unused row with a single line
2	Ruling Off	I have finished the quarter / overtime at the last line of a column, am I required to transfer the scores and rule off at the top of the next column?	<ul> <li>There is a general principle that we should always rule under the last thing written.</li> <li><u>Basketball England Traditional Scoresheet</u></li> <li>If you finish at the bottom of the column and, you have transferred the scores to the next column, rule off at the top of the next:</li> <li><u>A M B - 96 X - 90</u></li> <li>If you finish at the bottom of the column and, you haven't transferred the scores to the next column, rule off at the bottom of the column and, you haven't transferred the scores to the next column, rule off at the bottom of the column:</li> </ul>

A         M         B         M           7         94         9         -         X         -           16         96         -         10         15         90
Basketball England Running Scoresheet, FIBA and IWBF ScoresheetsOn the running and international scoresheets, always rule off at thebottom of the column.There is, therefore, no need to draw a diagonal line to rule through any remaining rows if this occurs at the end of the game.

# Index

	Description	Scoresheet	Note Number	Quarter & Time	Traditional	Running
1	Filling in Header (Competition, Time, Date, Match No., Team Names, Venue & Match Officials' Names)	General Principles	-	-		
2	Filling in Team Details	General Principles	-	-	<b>V</b>	$\checkmark$
3	Filling in Footer (Officials' and Table Officials' names and licence numbers)	General Principles	-	-	<b>V</b>	~
4	Starting 5s and Captains	General Principles	-	-	$\checkmark$	$\checkmark$
5	Pen Colours	General Principles	-	-	$\checkmark$	$\checkmark$
	Run	ning Score				
6	Filling in Header         (Competition, Time, Date, Match No., Team         Names, Venue & Match Officials' Names)         Filling in Team Details         Filling in Team Details         Filling in Footer         (Officials' and Table Officials' names and licer         numbers)         Starting 5s and Captains         Pen Colours         A & B Headers         2 Point Baskets         3 Point Baskets         Recording Free-Throws         'And 1' Plays         Personal Fouls (No Free-Throws)         Fouls in the Act of Shooting         Player Technical Fouls         Unsportsmanlike Fouls         Disqualifying Fouls         Fighting Fouls         Game Disqualifications         Technical Fouls Before the Start of the Gam         Fouls During Intervals of Play         Cancelling of Equal Penalties         Team Fouls         Substitutions         Recording Time-outs         Substitutions         Recording Time-outs         Coach Losing 1st Time-Out of Second Half         Substitutions         Recording Time-outs         Coach Losing 1st Time Procedures         Half-Time Procedures         Overti	1	1	1 <sup>st</sup> - 10:00	$\checkmark$	×
7	2 Point Baskets	1	2	1 <sup>st</sup> - 9:49	$\checkmark$	$\checkmark$
8	3 Point Baskets	1	(3)	1 <sup>st</sup> - 8:55		$\checkmark$
9	Recording Free-Throws	1	6	1 <sup>st</sup> - 7:57		
10	'And 1' Plays	1	(8)	1 <sup>st</sup> - 3:38	Scoresheet     Scoresheet       Scoresheet <td></td>	
		Fouls				
11	· · · · · ·	1	(4)	1 <sup>st</sup> - 8:22		
12	Fouls in the Act of Shooting	1	(5)	1 <sup>st</sup> - 7:57		
13		2B	$\overline{O}$	OT2- 1:40	$\checkmark$	$\checkmark$
14		3	(5)	2 <sup>nd</sup> -6:38		
15	· · · · ·	4	2	2 <sup>nd</sup> -7:32	$\checkmark$	
16		4	3	2 <sup>nd</sup> -1:50		
17		3	3	1 <sup>st</sup> - 3:52		
18		3	4	2 <sup>nd</sup> -3:03		
19		3		4 <sup>th</sup> - 1:58		
20	Technical Fouls Before the Start of the Game	4	1	Pre-game		$\checkmark$
21	Fouls During Intervals of Play	3	4	Interval 1 <sup>st</sup> & 2 <sup>nd</sup>	$\checkmark$	$\checkmark$
22	Cancelling of Equal Penalties	3	(2)	1 <sup>st</sup> - 8:46		$\checkmark$
23	Team Fouls	1	(4) (5)	1 <sup>st</sup> - 8:22 1 <sup>st</sup> - 7:57	$\checkmark$	$\checkmark$
	Substitutio	ns and Time-	Š			
24		1	7	1 <sup>st</sup> - 7:45		
25	Recording Time-outs	1	10	2 <sup>nd</sup> -8:44		$\checkmark$
26	Coach Losing 1st Time-Out of Second Half	3	8	4 <sup>th</sup> - 1:50		$\checkmark$
	Scoreshe	eet Procedure	es		-	
27	Transferring Columns	1	(12)	4 <sup>th</sup> - 1:55		$\mathbf{X}$
28	End of Period Procedures	1	9	End 1 <sup>st</sup>		
29	Half-Time Procedures	1	(11)	End 2 <sup>nd</sup>		$\checkmark$
30	Overtime Procedures	2A	2	4 <sup>th</sup> - 0:00		$\checkmark$
31		2B	6	OT1- 0:00		
32	End of Game Procedures	1	(14)	4 <sup>th</sup> - 0:00		$\checkmark$

# Appendix Final Scoresheets

# Example Scoresheet 1 BE Traditional Scoresheet

BASKET	BALL															itch No		
ENGLA			FFICIAL															
-	Venue EIS	, SHEFF	TELD	Referee NC	RTH	, M		Umpin	e 1 _ M	DLA	4NJ	D, C	). Um	pire 2	So	υTH	Ģ	2
-					-	FIR	ST HALF	SCORE			S	ECOND	HALF SC	ORE		OVER	TIME SCO	ORE
eam A:	TABLE O	FFICIAL	S			м	B		м	B	3 M	A	B	м	A		м	
	1				72		-	-	X –	-4	<b>4</b> −X	-1	1-84	>X	84	-	Χ-	-
lour:	WHITE					6	2				1	04	4	90	781			_
					©5 3 7	2		+		144	Ь	-	48	310	-	+	-	
am Fouls	Period	3'5'7'	2 3	68-	37		-	++	++	+	2	0-			<b>0</b> 70		+	_
	-	2 1 7 10	<b>6</b> 4 <b>4</b> 4	( CE		36		+-+	-+-+-	++	+	34	69		092	+	-	1
	Period	3 1 1 10				0	5	++			2	154		+*	974		+	-
ne-outs					00		3		++	114	85			++			+	-
	& 2 2 8 3 & 4	91010	Extra			514	16				-	75:	2	$\square$			-	
						14	7					205	5					
Licence No	Players		No. mm	Fouls		14	8			115	06							
				2 3 4 5	2012							0-	•		1			
	NEWCASTLE,		0 × 5 3 × 3	611		4	0				-	0-		++	++		-	_
103	LEICESTER,	<u>K.</u>	3 X 3	0		4	1	++			-	05	1	++	++		+	_
104	WORCESTER		4×		315	04	12	++		95	2	65		++	++	++	+	-
	CHESHIRE , P GLASGOW, R		6 x 10		318		++	++	++-	++	+	60		++	++		+	-
106	LONDON, L.	(CAP)	788	4		9 14	4	++			7	36		++	++	++	+	-
108	SHEFFIELD, S	3.	8		<del>(1</del> 2) 4-	111		++		105		- 0		11	1			-
109	BRISTOL, F.		9		4-					115	7						-	
110	MANCHESTER	, G.	10		15 23	10				55	A							
112	PLYMOUTH, A	2.	12×			(14	717			56	ø						_	
115	LEEDS, F.		15X34	4'57'-	425				_		38			++			-	
	SURREY, S.		20X 7'	1 5		14		+	-	IL 6			++-	++	++		_	_
COI	Coach: PRO, B.	A	2Dro.				22	++		136	89			++	++	++		_
C02	Coach: PRO, B. Assistant LEAGUE,	BL. V			1	20	125			0-	-	66	1	++		++	-	_
					627 2029	4		++	-	97	00		++	++	++	++	-	-
eam B:	TECHNICA	1 Ari	CATES		a zi		-27	++		07				++	++	++	+	
cam D.	rechnich	- DEL	CYATES	<u> </u>	032	5	4	+++		ey r		2010		++	++	+	+	-
lour:	BLACK .				635	-		11			1	06		++	++	++	1	_
	0-10/0			•		68	29			91	7	_						
am Fouls	Period	1249	2 10=		20 37						2	Dr						
						H	31				3	157					-	
	Period	3 2'3 3	6 423	3'45'		80	34					77	6	++			-	
							37	++				7E	-	++			+	_
ne-outs			E				38	++		67	94		++	++	++		+	-
riods 1	& 2 <b>5</b> 3 & 4	5610	Extra		1239	10(2		++		148	0			++	++		+	_
	1			Fouls	1240		41	++		1410	-	207		++	++	++	+	-
Licence No	Players		No New I	2 3 4 5	124	-		++		++		71-		++	++	++	-	-
204	BRADFORD,	٥.	4-891	3		63	44				1	77	7	++	11			-
	DERBY, T.		5 ×									77						
	ESSEX, L.		6×2-								6	38						
207	HEMEL, S.		7							108								
208	KENT, C.		8 × 10			1 -				14-	-			++			-	_
209	LANCASHIRE	, S.	982	63				++		14		-		++		++	-	_
210	READING, R	inal	10	el an				+			0	75	+	++	++	++	+	-
	NORTH, T.		11×2	3 5' 8'				++			ъ	08		++	++	++	+	-
212	TEESSIDE, N WESTMINSTE	PW	13×66					+		92	69		1	++	++	++	+	-
214	WORTHING,	T.	1484		Scores	Per	iod 1	A 2	5	BI	-		riod 2	A	6	в 2	27	-
			1014			Per	iod 3	^ 2	4	8 3	0	Per	riod 4	4 2	27	B	6	
C/I	Coach: DIVISION	, B.	BA			Ove	rtime	A -		в _								
CI2	Assistant ONE, E.	52 B	Cr.		· Final Scor	re:		Tean	nA 92	2			Team	в_С	ю			
tain in case of								-			~					1.	a . 4	4
				17005	Name of	winning	team:	IA	BLE	0	HI	CIA	LS		SICN	(13 ATURE	5:4	t
								NO	Po-			25		17			2	
ree 16	NORTH, N	1.	14 . N1	nn -1	Scorer 16107 PRECISE, A. Timekeeper 16207 ACCURATE, B.							17	A Prease BAcauate					
		IDLAND, D. D. Midland					11.0	10	400.	0	TC .	P	17	DA	000		17	7

Basketball England, EIS-Sheffield, Coleridge Road, Sheffield, S9 5DA. Tel: 0114 284 1060 Fax: 0114 284 1061 www.basketballengland.co.uk

#### **Example Scoresheet 1 BE Running Scoresheet**

Basketball England, EIS-Sheffield, Coleridge Road, Sheffield, S9 5DA. Tel: 0114 284 1060 Fax: 0114 284 1061 www.basketballengland.co.uk



## **OFFICIAL SCORESHEET**

Team	A: TABLE OFFICIALS				_ `	Tear	n B: TE	ECI	HNIC	AL I	DEL	EGA	TE	s							_
Compa	tition OFFICIALS' CUP 2016 Date	a 10/0	9/2016	5	Time	12	:00				Po	for		NORT	Н. М.						
	no. 01 Place EIS, SHEFFIELD						) MIDLA									DUTH	ł. G.				_
	A: TABLE OFFICIALS			_	Ump	mel	1	Π	1				UIII	hile(	2)		.,			_	_
								Ш					RU	NN	ING	SC	OR	E			
Time-ou				-	_			lŀ	A	-	B		A	E		A	-	B	A		B
1st half	2 8 Period 1	$\mathbb{X}^+$	Peri	iod 2	$\mathbf{X}$	$\mathbf{X}$	<+	lŀ	1	1	-	-	6	-		8	1 2	14		1 121	-
2nd half	9 10 10 Period 3		Peri	iod 4				lŀ	7 2	-	-		42		-	7 8	-	-		2 122	-
	Extra periods		9	E		V	V V	lŀ	3	-		$\vdash$	43		_		-	-		3 123	
	Extra periods	-141 - 1441						lŀ	4	-		1	-	-				(11)		4 124	-
Licence	Players		ayer	1		ouls 3	4 5		0,8	18	8	0	6	-		8	-	~	12	5 125	5
no. 100	NEWCASTLE, E.		n 🔊	-		P -	4 5	11	6		14		46	46	14	8	6 8	5 9	12	6 126	3
103	LEICESTER. R.		ð l		P -	-		11	3 7	1	14	3	AT	47	C	DB	8	7	12	7 127	1
104	WORCESTER, W.		× -	-	-			1[	8		14		48	48	11	8	8 8	14	12	8 128	3
105	CHESHIRE, P.		× -		-	-		1	9	9		15	49	49	-		9 8		12	9 129	3
106	GLASGOW, R.	6 >	×	P1					<b>0</b> ×	X	5 4		50	80	11	0,8	í (a	ð 6	13	130	)
107	LONDON, L. (CAP)		$\otimes$	P <sub>1</sub>	P -	-	_		11	1 1			51	51			19		13	1 131	
108	SHEFFIELD, S.	8	-	-	-	+	-		20 1	<u>r</u>	-	0	×	r	9 2	0 @		-		2 132	
109	BRISTOL, F.	9		-	+	+	-	11	13	-	-		53			9	_	-		3 133	-
110 112	MANCHESTER, G. PLYMOUTH, R.	10	×		-	-		11	14	1	14	-	54			9	_	_		4 134	
112	LEEDS, F.	15 0	ô [	<b>P</b> <sub>2</sub>	<b>P</b> <sub>2</sub>	P	P2		3/	_		20	-	1	11	9		5		135	
120	SURREY, S.		ð l			P -	12	11	18				56			9		6		6 136	-
	Coach: PRO, B.				-	-		1	17	_	ð 🖪	-	51	81	11	9		7		7 137	-
	Assistant Coach: LEAGUE, B.L.				-		-		3)	_	-	6	8	1 1	-	9		3		8 138	
Team	B: TECHNICAL DELEGATES							11	19	-		6		1	5	9	-			9 139	
Time-out									20		_		60		5					0 140	
1st half			1:					I	<b>(</b> )2		1		-				11 10			1 141	-
Isthalt	Period 1		Peri	od 2	×1-	2	H	lŀ	22	1		-	62			-	3 10			2 142	-
2nd half	5 6 10 Period 3	$X \times$	Peri	od 4	$\times$	$\mathbf{x}$	$\sim$	lŀ	24	-	-	•	64	1	J		4 10			4 144	-
	Extra periods							lŀ			1	20		85	11	_	5 10			5 145	
								łŀ	28		_		66			-	6 10			6 146	-
Licence no.	Players		ayer	1	2 F	ouls 3	4 5	lŀ	6 2		14	0			+	_	17 10			7 147	-
204	BRADFORD, D.		$\otimes$	-	P	-		11	28	-	-	1	68		13	_	8 10	-		8 148	
205	DERBY, T.		× -	_			_	11	20 2	-	8		69	1		0	9 10	9	14	9 149	
206	ESSEX, L.	6 🤇	$\otimes$	P	_	_	_		30			(7	70	70	9	1	0 11	0	15	0 150	ī
207	HEMEL, S.	7	-	-	+	+	_	11	31	1 8	11		71		9	1	1 11	1	15	1 151	
208	KENT, C.		×	<b>P</b> <sub>2</sub>	_	-	-		0 3	3	2	15	72	72		1	2 11	2	15	2 152	2
209	LANCASHIRE, S.	9 🔇	8	P <sub>2</sub>	P	<b>P</b> <sub>1</sub> -		11	33		1000		73			1	3 11	3	15	3 153	3
210 211	READING, R. NORTH, T. (CAP)		8	P	P	P <sub>3</sub>	P2				í 🛈	7	74	Ø	11		4 11		15	4 154	1
212	TEESSIDE, M.		× -	-	-	13	12		20,2	5 3	5	100		75			5 11		15	5 155	i
213	WESTMINSTER, W.		× I	P <sub>2</sub>	P2 -	-			38					76		-	6 11			6 156	
214	WORTHING, T.	14 🔇	$\otimes$		P -			11	20 8	-	_	-		TI	9	11	-			7 157	-
								11	38		11	7				11				8 158	
	Coach: DIVISION, B.				-	-			12 2	_				79			9 11			9 159	_
<u> </u>	Assistant Coach: ONE, E.				-			μ	12 <	4		-	× _		25		12	and a second	10	0 160	1
Scorer	G. PRECISE							18	Score	S:	Peri		(1	_	40	_	-	B	27	_	-
Assista	Int scorer: D. ASS/ST							L			Peri		2	<	-	0	-	B	30		
Timer:	B. ACCURATE										Peri		3	<	27		-	B	16	_	
24"ope	rator: C. CONTROL										Peri	od a Pe	(4	-	7		_	B	/		
<u> </u>			_	_	_	_		t.					-		92		-		90		_
Refere		101						ľ	inal	900	re:		1	eam A			_ 1	eam B			
Umpire	e(1): Ump	ire(2):					_								TAR	FC	)FF	CIAI	S		
Captain's	signature in case of protest							1	Vame	of	winn	ing	tea	m: _				JIAL	5	_	-

For FIBA Europe

# **BE Traditional Scoresheet**

		BASKETBALL ENGL	AND OF	FICIA	L SCOF	ESHEET							
Jane L	Competition OFFIC												
BASKETBAL	COMM	ISSIONERS	v	• •	,	STA	Tistic	CIAN	5.	1	J		
S.	Venue EIS, SHEA	FIELD Referee	UROP	E,	<u>ω.</u> ι	Impire 1	AFRIC	<u>a. X</u>	Umpin	e 2	As	1 <u>A.</u>	Υ
eam A.	COMMISSIONER	2C	B		ST HALF S	M	A	SECOND M	HALF SCOR	e M		OVERTIME S	Station and Stationard
	WHITE		2 2	11	A  2-	X÷		X-B		X –	-	74 X 76 II	-74-
				29	5		1139	200		_	.	12	ωn
eam Fouls		246	6 T		7			84				77	380
	Period 3 2 4-7	123610	66	412	9		64	3			9	80	
me-outs priods 1&2	8 3&4 9/10	Extra	48	5	10		612	564			0	8214	6 82
		Fouls	91	7	-		(7)46	664		<u>+</u> +	3	8515 87	683
Licence No	Players	No Farth 1 2 3 4 5	8/2				567	744		+	Ī	7	685
319 IN	DIA, B. DONESIA, C.	4 × 4 5 × 2' 2 4 6 ×	6	710	12			3-		++			
323 BA	RAZIL, D.	780-	1118	8				35					
309 NI	CERIA. E.	8 9 8 5 4 7 3 -	11 20	0 =			648	8	+++	++	++	++	
<u>336 RI</u> 374 JA	PAN, G			73	17		600	7 8.52		+++		++	
366 ME	EXICO, H.	11×16	9-	10				85		11			
381 GE 344 TU	RMANY, 1.	12X 610	921	14	19		9252/	94		++		++	+
577 10	RECT, U.		623	11-				2358					
	A		On	_0	22		1054			++	++	++	+
942 Coach	AUSTRAUA, K.	Aastalia	626	3 10	28			11 60		++	++		++
			-	10	24		240						
am R.	STATISTICIANS		4-	4			063	19 47	$\left\lfloor + + \right\rfloor$	++	++		++
			-	4	26			17 62					
our: _4	BLUE		11 28	6			1065			+++			
m Fouls	Period 1	2369		11	28	+++	767	0 11 67		++	1		+
			731	7				7 (8)70		11			
	Period 3 3 5 8	4 / 7 9 / 12	933	10	30	+++	76			++	++	++	+-1
e-outs				15	32			0472					
iods 1&2	3&4 3 10 10	Extra	936	9			W2	1 50		++		++	+
. 1		Fouls		0	55			673		++	++	++	
icence No	Players	No 1 2 3 4 5					4 74					1	
the statement of the statement of the	ANCE, L.	3X6 4X3570				+++				++	++-	++	++
and the state of t	ALY, M.	4 × 3 5 7 12				+++		++-		++-			+
BII KE	NYA. O.	6839-				-							
	GENTINA, P.	7 × 8		•		+++				++		++	++
	NADA, R. (CAP)	9×6											
32 PE	RU, S.	11×9'										++	-
39 MA	LAYSIA, T.	148				++++	+++			++	++	++	+
			Scores	Perio	d1 A	17	B 21	Perid		18	В	15	_
0.00	(1++++++++++++++++++++++++++++++++++++			Perio		17	B 20	Perio	d 4 A	22	B	18	-
	GREECE , V. U	Holland ===	· Final Scon	Over		13 Team A 8	7		Team B	85			
ain in case of Protest	t		Name of v	vinning t	eam: C	OMM	19510	NER	S			(16:0	(80
LIC. NO	NAME .	SIGNATURE			LIC. NO		NAME		-	SI A	IGNATUR	E	
re 1 1033	EUROPE, W. AFRICA, X.	NEUROpe	Timela	seper	1133	SOUT	TH, D	•	12	JA.	ndi	Κ,	÷
rez 1077		YACTA .	24" 0			WES			10	The	4	-	•
	Basketball England, EIS-Sheffield, C	coleridge Road, Sheffield, S9 5DA.	Tel: 0114	1 284 1	060 Fax:	0114 284	1061 www.l	basketballe	ngland.co.	.uk	ORGA	WISER'S	COPY
	a may a many a	2000 00 00 00 00 00 00 00 00 00 00 00 00		e aneder i f		enanterite intelli (1590-50	•					-	

#### **BE Running Scoresheet**

BASKETBALL ENGLAND OFFICIAL SCORESHEET - RUNNING SCORE VERSION

JENS/	
BASKETBAL ENGLAND	L
BE INSPIRED	1

Competition OFFICIALS' CUP 2016 Time 14:15 Date 10.09.2016 Match No 02 COMMISSIONERS V STATISTICIANS.

Venue EIS, SHEFFIELD Referee EUROPE, W. Umpire 1 AFRICA X. Umpire 2 ASIA, Y.

Team A:	COMM	ISSION	ERS										F	RUI	NN	INC	G S	C	DR	E			£
Feam Fouls		Period 1 📐	(XX=	2	$\bowtie$		T			4	E	3	1	4	E	3	1	1	E	3	A	1	B
		Period 3		4	X	2	X			1	1		6	4	-	8		81	81			121	121
ime-outs					_		_		7	2	2	3	6	42	42		10	8	×	6		122	122
eriods 1	& 2 8=	3&4	=910	Extra		==	-			3	3			43	48	6		83	۲	6		123	123
										4	1	6		44	44			84	84			124	124
Licence No		Players		No Pupe	N	Fouls	•		9)	5	5		$(\mathbf{I})$	45	45	6	6)	86	$\otimes$	6		125	125
LICONCE NO		-			1 :	2 3	4 5		-	6	8	6		46	46			86	86			126	126
304	CHINA .	A. (CAP,	)	48	P		-	1	11	1	7		5	47	47	-	11	Ø	87			127	127
319		B.		5 🗙	R21	Pi	-	1	-	8	8	4	6	48	48	(4		88	88			128	128
306	INDONES	SIA, C.		6×	-		-	1 .	12	8	9		6		49	3		89	89			129	129
323	BRAZIL,			78	P2-		-	1	7	10	10	-		50	50	3		90	90			130	130
309	NIGERIA	, E.		8			-	1		11	1	Q)	_	51	51			91	91			131	131
336	RUSSIA,			90	PP	3 3	P -	1	10	12	12	8	(12)	52	82	8		92	\$2			132	132
374	JAPAN,			10×	-		-			13	15	8		53	53			93	\$3		_	133	133
366	MEXICO.			11 ×	P-		-		5	14	14		10	×	51	8		94	94			134	134
381	GERMAN	Y, J.		120			-			15	15	-		55	55	_	-	95	95			-	135
344	TURKEY	J.		150	P21	PB	-	· ·	-	16	16	U)	~	56	56	9		96	98				136
									(5)	61	17		(I)	Z	57	_		97	97	-	_	-	137
							-			18	18	11	-	58	58	3		98	98			-	138
942	Coach: AUS	TRALIA,	K. J	Arith	ali		-		4	18	19	-	~	59	59		-	99	99	-	_		139
	Conche		~	Thur	me	7				20	20	1	12	ø	60	11		100	100	_	_	-	140
eam B:	STATIS	TICIANS	S						-	21	$\bullet$	9	-	61	61	_		101	101	_		-	141
	<u></u>	-		_	5.4		_		$\bigcirc$	¥	22		-	62	g.	9	-	102	102		_	-	142
am Fouls		Period 1		2	X >	(X)	-		10	2	28	6	D	25	63		_	103	103			-	143
			* * *	-		1 1	-		10	2	24	_		64	64	0		104	104		-		144
		Period 3 🔀		4	$\times$	$\propto$	$\times$			25	25	-	10	68		9		105	105		_	-	145
me-outs		-					-		4	20		6	_	66	66		_	106	106	$\square$			146
eriods 1	& 2	3 & 4 3	1010	Extra	1	1-			11	•	27		7	2	21	11	-	107	107	+			147
									11		28	11	7		68	_	-	108	108	++	-		148
Licence No	1	Players		No Piege	-	Fouls				29	29	_	7	•	69	0		09	109	++	-+		149
					1 2	2 3	4 5		10	38	30	~	_	70		8)	_	110	110	++	-		150
862	FRANCE			3X	2		-			31		${}^{}$	~	71	71	-		111	111	++			151
844	ITALY. I	11		4 ×	Pit	PI	3-		15	×	32	-		X		4	_	112	112	++			152
806	SPAIN, M			5-		+ +	-			33	-	9	-	73	-	6		113	113	++	-		153
811	KENYA.	A			BF	1 - 1	-		0	34	34	_	4		$\odot$	6		114	114	-			154
822	ARGENTI			7X	12-		+		W.	Ø	35	6	-	75	75	-		115	115	-11	-		155
877	POLAND		- 1	80	P.F	1-1	-		-	36	Ø	24	5	76	76	0	- 1	116	116	-	-		156
833	CANADA		PJ	98	P2				4	37	37	-	6		×	Щ		117	117	-			157
832	PERU,			1/X	P2-		-			38	38	6		78	78		-+	118	118	-		-	158
839	MALAYS	A. 1.	distances	148		++	-		//	30	30	হ	6	79	79	0	_	119		-	_	-	159
										40	-	8	91	80	2	رى	_	120	120	-	_	-	160
				+		N	-	Scores		iod 1	Α.	11	-	B	2			od 2	Α.	18			15
				1			P	-		iod 3	A_	17	_	B	-20	9	Peri	00 4	A	22	2	в_	18
	Coach: HOL		· U1	Tolla	and		E		tra Pe		A	13	2	8	, "		-			-	26	-	
977	Count GRE	ECE, V.		1 - 110				Final S	core:	Tea	mA	5		87			Tea	m B	2		85		
ptain in cas	e of Protest							Marris	f under .	ala - f		0	<u>.</u>			~, .	1.01	-	pr			1.1	
1		MANE	. 1		CNIAT	IDE		Name o	a wini		C. NC		ON	M	NAM		//\	CI	10	C	GNIAT	TURE	:08
	IC. NO	NAME		INF	GNATI	JRE /	2	Contract		_		-	No	0-					-	1	1/-		
	DOT EURO			NE	HA	To		Scorer			33		NO					-	1	th	10	4	
		CA.X.		(X+)	THE P		•	Timekee	-		44		So WE				•	_	4	00	-	-	_
pire 2 / / /	ASA TTO	Y.		VA	×1/1	-		24" Oper	ator	- 11	56		NŁ	5	1.0				-		A	T	

Basketball England, EIS-Sheffield, Coleridge Road, Sheffield, S9 5DA. Tel: 0114 284 1060 Fax: 0114 284 1061 www.basketballengland.co.uk

#### Example Scoresheet 2A FIBA Digital Scoresheet



## **OFFICIAL SCORESHEET**

leam /	A: COMMISSIONERS					Tea	m B:	ST.	A	TISTI	CIAI	VS										
Comnet	tition OFFICIALS' CUP 2016 Date	e	09/10/201	16	Tin	ne _1	4:15					Ro	ford		EUR	OPE,	W.					
	10. 02 Place EIS, SHEFFIELD				Un	nnire	(1) AFF											I, Y.				
	A: COMMISSIONERS				_ 011	piro	(17		Т				_								_	
								1						RU	INN	INC	G S	CO	RE			
Time-out								.	ŀŀ	A		B		Δ		B	1	4	В	A		В
1st half	8 Period 1	X	-4- Pe	riod 2	$\times$	X	3 4		ŀŀ	1	1	-	6	41		-	-	81	81	-	21 12	_
2nd half	9 10 Period 3	X	-4 Pe	riod 4	X		XX			7 2	1	3	6		-	-	10	82	82 6		22 12	
	Extra periods							1		3	3			43	AS	6		83	8 6	1	23 12	23
		_		_				_		4	A	6		44	44			84	84	1	24 12	24
Licence no.	Players	No.	Player	1	2	Fouls 3	4 5			<b>9</b> ,8	5		0	45	15	6	(5)	85	85 6	1:	25 12	25
304	CHINA, A. (CAP)	4	$\otimes$	P	È	Ť.	<u> </u>			6	8	6		46	-			86	80	1:	26 12	26
319	INDIA, B.	5	X	P <sub>2</sub>	Ρ	<b>P</b> 1				11 /	7	-	5	× -			11	Ø	87		27 12	·····
306	INDONESIA, C.	6	×	-				_		8	1	-	6	6	-	(14)	Г	88	88		28 12	_
323	BRAZIL, D.	7	$\otimes$	<b>P</b> <sub>2</sub>		-		=		12 8	-	-	6	-	-	3	1	89	89		29 12	_
309	NIGERIA, E.	8			-	-		=	╟	7		-	-	50	-	3	+	90	80		30 13	
336 374	RUSSIA, F. JAPAN, G.	9 10	$\otimes$	P	P2	<b>P</b> <sub>3</sub>	P -	=		11	1	9	43	51		8		91 92			31 13	
374	MEXICO, H.	11	××	P					┢	10 13	_	8	<u>V</u> 2	53		0	+	92	92 93		32 13 33 13	_
381	GERMANY, I.	12	$\otimes$	Ľ				=	ŀ	5 1			10	54	-	8	H	93 94	94		34 13	
344	TURKEY, J.	15	$\otimes$	P <sub>2</sub>	Ρ	<b>P</b> <sub>2</sub>		-	ŀ	15	_	-	1.	55	-	•	H	95	96		35 1	_
									ŀ	16	_	9			Ø	9	H	96	9		36 13	_
						-				50			61	51	A	-	H	97	97		37 13	
	Coach: AUSTRALIA, K.							=		18	-	11		58		3	H	98	98		38 13	_
	Assistant Coach:	_				_		=		4 1	19	9		-	59			99	99	1:	39 13	39
Team I	B: STATISTICIANS							·		20	2	11	12	60	80	11		100	100	1	10 14	40
Time-out	s Team fouls									21		9 (		61	61			101	101	1	11 14	41
1st half	Period 1 X -2	3	-4- Pe	riod 2	X	$\mathbb{X}$	⊠+			7		-		1	82	9		102	102	1	12 14	42
2nd half	3 10 Period 3	X	Pe	riod 4						10 🖀	23	6	0	-	63			103		1	13 14	43
								1		10 3	-	-			64			104			14 14	_
	4 5 Extra periods									25	-	-	10	-	85	ಅ		105	_		15 14	
Licence	Di	No.	Player			Fouls				4 2	-		-	-	66				106		16 14	
no. 862	Players FRANCE, L.	3	in	<b>P</b> 2	2	3	4 5	)	┢	11 3	_	11	-	81	87 68	п	-		107 108		17 14 18 14	
844	ITALY, M.	4	X	P1	P	Р	P2 -		ŀ	29	-	-	7	-		$\square$			109		19 14	
806	SPAIN, N.	5	~	_	-	1	12	=		10 30	-	-	Ľ	70		(8)	-		110		50 1	
811	KENYA, O.	6	$\otimes$	P2	Р	_		_	ŀ	31		7		71	1	-			111		51 1	
822	ARGENTINA, P.	7	×	P <sub>2</sub>	_			_		15 3		~	11	72	-	4			112		52 1	
877	POLAND, Q.	8	$\otimes$	Р		-		=		33	_	9		Y				13	113	1	53 1	53
833	CANADA, R. (CAP)	9	$\otimes$	P2		+	$\vdash$	=		34	1 34	1	4	94		6		114	114	1	54 1	54
832 839	PERU, S. MALAYSIA, T.	11 14	×	<b>P</b> <sub>2</sub>						110				75	75			115	115	1	55 1	55
039		17	× ×		-					38	i A	)(9)	5	76	76			115	116	1	56 1	56
						$\top$				4 3	_		6	ð		1			117		57 1	
										38					78			118			58 1	
	Coach: HOLLAND, U.							-		11 🗶	-	3		-	79			119			59 1	_
	Assistant Coach: GREECE, V.							=	Ц	40	-	8	(9	-	80	~	17	120		24	50 10	50
Scorer:	M. NORTH							1	5	Score	а,	Peri		(1	<	n	18		E	45		-
Assista	nt scorer: S. EAST											Peri		2	<		17		E	20	-	-
Timer:	B. SOUTH											Peri		3	<	-	22	_	E	10	_	-
24"ope	rator: J. WEST											Peri		riod	-	n	13		E		_	_
Referee	9:							1	F	inal S	Sco	re:		T	eam /	A	87		Team I	85	1	_
Umpire	(1): Umpi	ire(2	):																			
	signature in case of protest								٢	Vame	of	winn	ing	tea	m: _	CO	MM	ISS	IONEF	S		

For FIBA Europe

#### Example Scoresheet 2B BE Traditional Scoresheet

BASKETBALL ENGL	AND OFFICIAL SC	ORESHEET		
Competition OFFICIALS' CUP 20	olh	Time 14-:15	Date 10.09.	2016 Match No 02
EASKETBALL ENGLAND COMMISSIONERS				
Venue EIS, SHEFFIELD Referee E				
Venue CIS, OFFERFIELD Referes	FIRST HAI	,	SECOND HALF SC	
Team A: COMMISSIONERS	BMA	MA	MB	M AMP
Í	172	- X35	X-36-	X74 X -7 576 II
Colour: WHITE	32		· · ·	12(1)
Team Fouls Period 1 56 10 2 4 6	643		237	677
Period 3 2'47'= 4 23610	66	╶┼┽┼┼┼	840	13(3)
	4129	64	3	980
Time-outs Periods 1 & 2 8 3 & 4 9 10 Extra	485	612	5643	6
	7 -	245		6
Licence No Players No Players 1 2 3 4 5	911	50	665	G1515
304 CHINA, A. (CAP) 4X420-	813		70-10	68
	71012	┼┼┼┼┠┼┤	3-	78916
323 BRAZIL, D. 7 X019-	1188		350	69
309 NIGERIA, E. 8 336 RUSSIA, F. 985473-	· 11 20 9 5 14	648	8	1 737
374 JAPAN, G. 10X	5n		9852	71-
366 MEXICO, H. 11 × 61919	9-10	00	854	18 14 9
381 GERMANY, 1. 1221 344 TURKEY, J. 1526 600-	1419		95	4496
	623 1 (7)22	1050	2358	931
942 Court: AUSTRAUR, K . KAustralia	6263	1054 1051	3	939 979
But Charter	1023	260	11 60	1098
	4-4	068		
Team B: STATISTICIANS	4-	┥┥┥	4962	510020
Colour: BLUE	11 28 6	1065		(3)
	11 27	767	6 11 67	Dice
· · · · · · · · · · · · · · · · · · ·	<u> (7</u>		3870	4/04
Period 3 3'58' 4 179'12	1030	768		7 405
Time-outs	9338		0472	7106
Periods 1 & 2 3 & 4 3 10 10 Extra 14-20	9369	072		30
Fouls	(1))95		673	7107
Licence No Players No Page 1 2 3 4 5		4-74-		7108
862 FRANCE, L. 3X6 844 ITALY, M. 4X35727				
806 SPAIN, N. 5				+++++++
811 KENYA. O. 6 339 22- 622 ARGENTINA, P. 7 X8				
877 POLAND. Q. 8X1.19				
823 CANADA, R. (CAP) 9186 832 PERU, S. 11 × 920		┽┼┽┼┼┼		++++++++++++++++++++++++++++++++++++
839 MALAYSIA, T. 148				+++++
	Scores Period 1	A 17 B 21	Period 2 A	18 º 15 22 º 18
	Period 3	A 17 B 20	Period 4 A	22 B 18
933 Court: HOLLAND, U. UHOUAND, .	Overtime     Final Score:	А. <u>34</u> · в <u>33</u> Теат А <u>108</u>	Team F	107
Capitain in case of Protest				
LIC. NO NAME SIGNATURE		COMMISSION NO NAME	VERS	(16:32) SIGNATURE
REFERROPE, W. WEURODE	Scorer 113	3 NORTH. M		M.Nom.
Umpire 1 1033 AFRICA, X. VARDO		4 SOUTH, D 56 WEST, G.	·	Chief
		and the second state of the second states		ORGANISER'S COPY

Basketball England, EIS-Sheffield, Coloridge Road, Sheffield, S9 5DA. Tel: 0114 284 1060 Fax: 0114 284 1061 www.basketballengland.co.uk

#### Example Scoresheet 2B BE Running Scoresheet

	BASK	ETBALL ENGLA	ND OFFIC	CIAL SCO	RESHEET	- RUNNIN	G SCORE	ERSION	
BASKETBALL		CIALS' CUP	2016	Time	4:15	Date /C	.09.201	6 Match No	02
ENGLAND		1, SSIONER				TATISTI			
(A)	Venue EIS, SHE								ASIA,Y.
Team A: CC	MMISSIONER	S		Γ		RUNN	ING SCO	DRE	
Team Fouls	Period 1	2 X			A B	AI	BA	В	AB
	Period 3	4 🔯		-	1 1	6 4 -	8 81	81	121 121 122 122
Time-outs Periods 1 & 2	3 8 4 9	10 Extra	20		2 2 3 3 3	6 4 42 43 48	6 83	* 6	123 123
			Fouls	9	4 4 6	14 44	65 8	84	124 124 125 125
Licence No	Players	No hat 1 2		-	6 8 6	46 46	86	86	126 126 127 127
304 CHIN 319 INDI	A. B. (CAP)	4×PR 5×RP	P. P2-	4	8 8 4	6 48 48	1.2	88	127 127
306 INDO	NESIA, C.	6		12	9 9 10	6 49 49 50 50	3 7 90	89	129 129 130 130
	ZIL, D. ERIA, E.	7×BB		1	11 11 9	51 51	91	• 14	131 131
336 RUS	SIA, F.	9 XPP	BP-	10	12 18 8		80%	• 14	132 132
	AN, G. 100. H.	IOX IIXPTI	R	5	13 18 8 14 14	53 53	8 94	× 3 × 9	133 133 134 134
381 GER	MANY, 1.	12X		-	15 15	55 55	95	= 9	135 135
344 TURI	KEY, J.	15 8 BP		·F	16 16 9	56 56	94%	96 97	136 136 137 137
					18 18 11	58 58	3 10 =	20	138 138
94-2 Coach:	AUSTRALIA, K	KAustalio		4	20 20 11	59 59	99 11 5 100	• 7 100	139 139 140 140
Team D.					21 2 9	(12) 00 00 61 61	11 3 100	101	141 141
37	ATISTICIANS.			G	2 22	62 62	9 102	192 3	142 142
Team Fouls	Period 1	2 X X		10	<b>2</b> 28 6	<b>7 63</b> 63 64 64	4	103	143 143 144 144
	Period 3	4	$\mathbf{X}$		25 25		97 -	10/10/	145 145
Time-outs	384 310	C Extra		4	26 28 6	66 66 7 ST ST		18 3	146 146 147 147
Periods 1 & 2	3 4 3/0			1	= 28 11	7 . 68	70		148 148
Licence No	Players	No Player	Fouls	-	29 29	7 0 69	109	109	149 149
	NCE . L.	3 2 /2	3 4 5	10	38 30	70 70	8 110	110	150 150 151 151
844 ITAL	Y. M.	4×PiP	PBB	15	32 32	Ort	711-	172	152 152
	N.N.	5 6 × B P	ReL	-	33 38 <b>9</b> 34 34	400	6 113	113	153 153 154 154
BII KEN 822 ARG	YA, O. ENTINA, P.	7 × /2-	1/2 /2	a	30 35	75 75		115	155 155
877 POLA	AND, Q.	8 XP.P.		F	36 00 9			116	156 156
	ADA.R. (CAP) U.S.	98B- 11×BB		4	37 37 38 38	6 <b>8</b> 77 78 78		117	157 157 158 158
839 MAL	AYSIA, T.	148		11	38 38 3	79 79	110	119	159 159
				Scores Pe	40 40 8	(9) ₪ 7 ₿ 2		120 A /8	160 160 B /5
			NJ.		riod 3 A /		Period 4	10	B 18
	HOLLAND, U.	UMolland		Extra Pe		4 8 3		10	7
The second s									
Captain in case of Prote		BIOMAT		Name of win	LIC. NO	OMMIS	<u>SIONE</u>		(16:32)
LIC. NO	EUROPE, W.	SIGNATL		Scorer	1/33	NORTH		MN	500
Umpire 1 /033	AFRICA, X.	XAFRA	a · 1	limekeeper	1144	SOUTH	.0.	2000	y_
Umpire 2 1077	ASIA, Y.	YASIA	2	24" Operator	1156	WEST,	G.	GRE	ISER'S COPY

Basketball England, EIS-Sheffield, Coleridge Road, Sheffield, S9 5DA. Tel: 0114 284 1060 Fax: 0114 284 1061 www.basketballengland.co.uk

# **BE Traditional Scoresheet**

		BASKETBALL ENG	LAND OFFICIAL SCORE	SHEET	
BASKE					9.2016 Match No 02
ENGL	AND COMM	ISSIONERS	v <u>· · · · · · · · · · · · · · · · · · ·</u>	STATISTICIANS	
	Venue EIS, SHEE	FIELD Referee	EUROPE, W. Um	•	Umpire 2 ASIA, Y.
eam A:	COMMISSIONER	25		RE SECOND HAU M B A M B X - VA - 35 X - 36 -	MAMB
lour:	WHITE		32	2411 /204-37 1 11 /21 /189	576 II
am Fouls		2 4 6	643 611	925 2(3) <del>21</del> 2 8(40)	677
	Period 3 2 4 7	423610	66 4129 485	643	980
iods	1&2 8 3&4 9/1	Extra 2024	6710	5643	6 82
Licence No		No revent	911	547	(S)8545 11 87
319	CHINA, A. (CAP)	4×42023 5×2'244824	8 13 7 10 12	7(148 3- 349	685
306 323 309	INDONESIA, C. BRAZIL, D. NIGERIA, E.	6 X 7 <mark>X 10</mark> 19 22 23 8	11 18 8 11 20	350	(1)72
336	RUSSIA, F. JAPAN, G.	985473	9 5 14	6 19 9 8 52	7 737
366 381	MEXICO, H. GERMANY, I.	11 × 6 9 9	9-10	1252/0	B 14 91 14 92
344	TURKEY, J.	1586610	6231	2358	A76 19313 974
742	Coach: AUSTRALIA, K .	KAustralia	6263	1054 (1)573    60	9 95
		· .	1023 1024 44 4	063	1098
	<u>STATISTICIANS</u> BLUE		41- 11 28 6	49.62 5965	510020 (3)100
ur:	Period 1	2 <b>3</b> ′6′9 =		7677	0108 4/04
in rous		↓ 7 9 12	(7)3/7	9870 768 769	4 9405
e-outs			9338	104-72 072	7 kos 7 kos 7 kolo
ods	1&2 3&4 3 10/0	Extra 14 20 25	()369 (1)35 A M B	673	3 101 3 101 7 107
cence No	FRANCE, L.	No Paget 1 2 3 4 5	- 111 × - 14 4-11323	474	7-
306	SPAIN, N.	4 × 3'5 7 12' 17 5 6 × 3'9 2'2'-	6- 9.5		(3)40 4-112 71-22
811 22 377	KENYA, O. ARGENTINA, P. POLAND, Q.	6 ×3'9 20'20- 7 ×8'- 8 ×1 /9 22'	9-		7-
333	CANADA, R. (CAP) PERU, S.	9 × 6'	7 4		10 1/123
39	MALAYSIA, T.	148	Scores Period 1 A	7 B 2 Period 2	A 18 B 15
1.33	Cosch: HOLLAND, U. ()	H_110 1	Period 3 A	7 в 20 Period 4 На в 50	10 10
ain in case o		Molland		TATISTICIANS	am B <u>124</u> (16:49)
	LIC. NO NAME	SIGNATURE	LIC. NO Scorer 1/33	NORTH, M.	SIGNATURE M. NO P.
	033 AFRICA, X.	XAAPBA		SOUTH, D. WEST, G.	Stort .

#### **Example Scoresheet 2C BE Running Scoresheet**



BASKETBALL ENGLAND OFFICIAL SCORESHEET - RUNNING SCORE VERSION

Competition OFFICIALS' CUP 2016 Time 14:15 Date 10.092016 Match No 02 COMMISSIONERS V STATISTICIANS.

Venue EIS, SHEFFIELD Referee EUROPE, W. Umpire 1 AFRICA X. Umpire 2 ASIA, Y.

Time-outs       Periods       1 & 2       3 & 4 $\exists P IQ$ Extra $\exists 2O24$ 1       Licence No       Players       No $\exists 2O24$ 7 $z = 3$ $b = 42$ $IO \neq e' = 6$ $G = 42$ 1       Licence No       Players       No $\exists 2 = 3 = 4$ $f = 2024$ $a = 3$ $a = 6$ $a =$	121         111         ///           122         122           123         123           124         125           125         125           127         127           28         128           29         29           30         30           31         131           32         182           33         133           34         134           35         135           36         138           37         137           38         138	
Time-outs       Periods       1 & 2       3 & 4 $\bigcirc 1/0$ Extra $\bigcirc 2/0/24$ ILCence No       Players       No       No $\searrow$ Pouls       1       2       3       3       4       3       4       6       4       6       4       6       6       8       6       1       1         Ucence No       Players       No $\bigcirc$ Fouls       6       4       4       4       8       6       1       1       1       2       3       3       4       3       4       6       4       6       7       7       7       7       7       7       7       7       7       7       7       7       7       7       7       7       7       7       7       7       7       7       7       7       7       7       7       7       7       7       7       7       7       7       7       7       7       7       7       7       7       7       7       7       7       7       7       7       7       7       7       7       7       7       7       7       7       7       7 <th>122           122           123           124           25           125           26           125           26           127           28           29           30           31           32           133           34           134           35           36           37           38           38</th>	122           122           123           124           25           125           26           125           26           127           28           29           30           31           32           133           34           134           35           36           37           38           38	
Time-outs       Periods       1 & 2       3 & 4 $\bigcirc$	23         123           24         25           125         125           26         126           27         127           28         29           30         30           31         133           34         134           35         135           36         136           37         137           38         138	
Periods       1 & 2       3 & 4       9 / 0       Extra       20 / 24         Licence No       Players       No       Fouls       1 / 2 / 3 / 4 / 5       8       6       8       6       1         304       CHINA, A. (CAP)       4 / 8 / 9 / 8       8       6       1       1         304       CHINA, A. (CAP)       4 / 8 / 9 / 8       8       6       1       1         304       CHINA, A. (CAP)       4 / 8 / 9 / 8       8       8       1       1         305       INDONESIA, C.       6       6 / 4 / 8       8       8       1       1         304       INDONESIA, C.       6       8 / 9 / 8       1       1       1       1       1       1       1       1       1       1       1       1       1       1       1       1       1       1       1       1       1       1       1       1       1       1       1       1       1       1       1       1       1       1       1       1       1       1       1       1       1       1       1       1       1       1       1       1       1       1       1       1	23         123           24         25           125         125           26         126           27         127           28         29           30         30           31         133           34         134           35         135           36         136           37         137           38         138	
I Licence No       Players       No       Fouls         304       CHINA. A. (CAP)       4       8       9       6       1         319       INDINESIA, C.       6       6       6       6       6       6         319       INDINESIA, C.       6       6       6       6       6       6       1         323       BRAZIL, D.       7       8       B       8       7       8       8       1       1         309       INIGERIA, E.       8       7       8       8       1       1       1       1       1       1       1       1       1       1       1       1       1       1       1       1       1       1       1       1       1       1       1       1       1       1       1       1       1       1       1       1       1       1       1       1       1       1       1       1       1       1       1       1       1       1       1       1       1       1       1       1       1       1       1       1       1       1       1       1       1       1       1	25         125           26         126           27         127           28         128           29         29           30         30           31         131           32         182           33         133           34         134           35         135           36         136           37         137           38         138	
Licence No       Players       No       1       2       3       4       5       4       5       4       6       6       6       6       6       6       6       6       6       6       6       6       6       6       6       6       6       6       6       6       6       6       6       6       6       6       6       6       6       6       6       6       6       6       6       6       6       6       6       6       6       6       6       6       6       6       6       6       6       6       7       1       7       7       7       7       7       7       7       7       7       7       7       7       7       7       7       7       7       7       7       7       7       7       7       7       7       7       7       7       7       7       7       7       7       7       7       7       7       7       7       7       7       7       7       7       7       7       7       7       7       7       7       7       7       7       7	26         126           27         127           28         28           29         29           30         30           31         31           32         182           33         133           34         134           35         135           36         138           37         137           38         138	
$\begin{array}{c c c c c c c c c c c c c c c c c c c $	27         127           28         28           29         29           30         30           31         31           32         132           34         134           35         135           36         138           37         137           38         138	
$\begin{array}{c ccccccccccccccccccccccccccccccccccc$	28         228           29         29           30         30           31         131           32         182           33         133           34         134           35         136           36         136           37         137           38         138	
$\begin{array}{c ccccccccccccccccccccccccccccccccccc$	29         29           30         30           31         131           32         132           33         133           34         134           35         136           36         136           37         137           38         138	
323 $BRAZIL, D.$ 7 $BBBBP$ 309 $NIGERIA, E.$ 8       1       1       9       51       51       91       1       1         336 $RUSSIA, F.$ 9 $PBP$ 1       1       9       51       51       91       1       1       1       1       1       1       91       91       91       91       91       91       91       91       91       91       91       91       91       91       91       91       91       91       91       91       91       91       91       91       91       91       91       91       91       91       91       91       91       91       91       91       91       91       91       91       91       91       91       91       91       91       91       91       91       91       91       91       91       91       91       91       91       91       91       91       91       91       91       91       91       91       91       91       91       91       91       91       91       91       91       91       91       91	30         30           31         131           32         182           33         133           34         134           35         136           36         136           37         137           38         138	
$\begin{array}{c c c c c c c c c c c c c c c c c c c $	31         131           32         132           33         133           34         134           35         136           36         136           37         137           38         138	
$\begin{array}{c ccccccccccccccccccccccccccccccccccc$	32         132           33         133           34         134           35         135           36         136           37         137           38         138	
$\begin{array}{c c c c c c c c c c c c c c c c c c c $	33     133       34     134       35     135       36     136       37     137       38     138	
366       MEXICO, H.       II × P Ti Pi         381       GERMANY, I.       I2X         344       TURKEY, J.       IS PP         344       TURKEY, J.       IS PP         942       Coach: AUSTRALIA, K.       Hauthant         942       Coach: AUSTRALIA, K.       Hauthant         943       94       96       II         944       96       II       97       II         942       Coach: AUSTRALIA, K.       Hauthant       III       98       96       III         944       97       III       97       III       97       III         944       96       97       97       III         944       96       96       11       11       11       11       11       11       11       11       11       11       11       11       11       11       11       11       11       11       11       11       11       11       11       11       11       11       11       11       11       11       11       11       11       11       11       11       11       11       11       11       11       11       11       11	34         134           35         135           36         136           37         137           38         138	
381       GERMANY, I.       128       115       55       55       95       96       115         344       TURKEY, J.       158       PB2       16       16       96       97       97       13         942       Coach: AUSTRALIA, K.       Lauthrate       18       11       17       10       97       13         942       Coach: AUSTRALIA, K.       Lauthrate       18       18       11       15       58       59       99       97       13         Austrati       Licence No       Period 3       1       2       11       19       59       59       99       97       13         10       1       1       2       2       62       64       9       10       14         20       20       11       2       22       62       64       9       10       14         21       20       20       11       101       101       14       101       101       14         22       22       62       64       64       64       64       64       64       64       64       101       101       101       101       102       16	35 135 36 136 37 137 38 138	
344       TURKEY, J.       150 B P B         344       TURKEY, J.       150 B P B         942       Coach: AUSTRALIA, K.       10 9 90 90 70 10         942       Coach: AUSTRALIA, K.       Author         18       18 18 11 58 58 3 10 9 10       90 10         19       59 59 99 10       91 70         10 9 20 00 11       10 100       10 100         10 9 20 00 100       10 100       10 100         10 9 20 00 100       10 100       10 100         10 9 20 00 100       10 100       10 100         10 9 20 00 100       10 100       10 100         10 9 20 00 100       10 100       10 100         10 9 20 00 00       10 100       10 100         10 9 20 00 00       10 100       10 100         10 9 20 00 00       10 100       10 100         10 9 20 00 00       10 100       10 100         10 9 20 00 00       10 100       10 100         10 9 20 00 00       10 20 00       10 20 00         10 9 20 00 00       10 20 00       10 20 00         10 9 20 00 00       10 20 00       10 20 00         10 9 20 00 00       10 20 00       10 20 00         10 9 20 00       10 20 00	36 136 37 137 38 138	
942       Coach: AUSTRALIA, K.       Kaustration         Antibut       Antibut $57$ $10$ $97$ $11$ Antibut       Antibut $4$ $59$ $59$ $99$ $9$ $7$ $11$ Team B:       STATISTICIANS. $2$ $21$ $29$ $61$ $61$ $101$ $101$ $101$ Team Fouls       Period 1 $2$ $2$ $62$ $67$ $97$ $102$ $96$ $101$ $101$ $101$ $101$ $101$ $101$ $101$ $101$ $101$ $101$ $101$ $101$ $101$ $101$ $101$ $101$ $101$ $101$ $101$ $101$ $101$ $101$ $101$ $101$ $101$ $101$ $101$ $101$ $101$ $101$ $101$ $101$ $101$ $101$ $101$ $101$ $101$ $101$ $101$ $101$ $101$ $101$ $101$ $101$ $101$ $101$ $101$ $101$ $101$ $101$ $101$ $101$ $101$ $102$ $101$ <td>37 137 38 138</td>	37 137 38 138	
942       Coach: $AUSTRALIA$ , $K \cdot UAUSTRALIA$ , $K \cdot UAUSTRALIA$ Australiant       Coach: $AUSTRALIA$ , $K \cdot UAUSTRALA         Team B:       STATISTICIANS.         Team B:       STATISTICIANS.         Period 1       2         Period 3       4         Period 3       4         Period 3       4         VI       2         VI       2         VI       2         Period 3       4         VI       2         2       62         VI       2         VI       $	38 138	
942       Coach: AUSTRALIA, K.         Australia         Period 3         Australia         Australia         Period 3         Australia         Australia<		
Team B: $STATISTICIANS$ .         Team Fouls       Period 1       2       2       61       61       101       101       101         Period 3       2       2       62       9       102       102       102       103       114         Period 3       4       4       4       4       4       64       64       64       64       64       64       64       64       64       64       64       64       64       64       64       64       64       64       64       64       64       64       64       64       64       64       64       64       64       64       64       64       64       64       64       64       64       64       64       64       64       64       64       64       64       64       64       64       64       64       64       64       64       64       64       64       64       64       64       64       64       64       64       64       64       64       64       64       64       64       64       64       64       64       64       64       64       64       64       64 <td>and sould</td>	and sould	
Team B: $STATISTICIANS$ .         Team Fouls       Period 1       2       2       61       61       101       101       101         Period 3       2       2       62       9       102       102       102       103       114         Period 3       4       4       4       4       4       64       64       64       64       64       64       64       64       64       64       64       64       64       64       64       64       64       64       64       64       64       64       64       64       64       64       64       64       64       64       64       64       64       64       64       64       64       64       64       64       64       64       64       64       64       64       64       64       64       64       64       64       64       64       64       64       64       64       64       64       64       64       64       64       64       64       64       64       64       64       64       64       64       64       64       64       64       64       64       64 <td></td>		
STAIJSTICIANS.         Team Fouls       Period 1       2       62       9       102       9         Period 1       2       62       9       102       9         Period 1       2       62       9       102       9         Period 3       2       60       6       7       66       66       7       10       9       29       7       66       10       9       10       9       10       10       10       10       10       10       10       10       10       10       10       10       10       10       10       10       10       10       10       10       10       10       10       10       10       10       10 <td></td>		
Team Fouls       Period 1       2 $2$ $2$ $2$ $2$ $2$ $2$ $2$ $2$ $2$ $2$ $2$ $2$ $2$ $2$ $2$ $2$ $2$ $2$ $2$ $2$ $2$ $2$ $2$ $2$ $2$ $2$ $2$ $2$ $2$ $2$ $2$ $2$ $2$ $2$ $2$ $2$ $2$ $2$ $2$ $2$ $2$ $2$ $2$ $2$ $2$ $2$ $2$ $2$ $2$ $2$ $2$ $2$ $2$ $2$ $2$ $2$ $2$ $2$ $2$ $2$ $2$ $2$ $2$ $2$ $2$ $2$ $2$ $2$ $2$ $2$ $2$ $2$ $2$ $2$ $2$ $2$ $2$ $2$ $2$ $2$ $2$ $2$ $2$ $2$ $2$ $2$ $2$ $2$ $2$ $2$ $2$ $2$ $2$ $2$ $2$ $2$ $2$ $2$ $2$ $2$ $2$ $2$ $2$	41 141	
Imme-outs         Period 3       4         Time-outs         Periods       1 & 2         3 & 4       3 & 0 & 0         Extra $1/2$ 20 25         1/2       3 & 4         3 & 4       3 & 0 & 0         Extra $1/2$ 20 25         1/1 $2^2$ 1/2 $2^2$ 7 $9^2$ 1/1 $2^2$ 1/1 $2^2$ 1/1 $2^2$ 1/1 $2^2$ 1/2 $2^2$ 1/2 $2^2$ 1/2 $2^2$ 1/2 $2^2$ 1/2 $2^2$ 1/2 $2^2$ 1/2 $2^2$ 1/2 $2^2$ 1/2 $2^2$ 1/2 $2^2$ 1/2 $2^2$ 1/2 $2^2$ 1/2 $2^2$ 1/2 $2^2$ 1/2 $2^2$ 1/2 $2^2$ 1/2 $2^2$ 1/2 $2^2$	42 142	
Period 3       4         Time-outs         Period 3       4         Time-outs         Period 3       4         3 & 4       3 & 4       3       4       25       6       6       6       6       6       6       1         Licence No       Players       No       Fouls       1       29       7       6       10       6         862       FRANCE , L .       3       3       6       10       10       10       10       10       10       10       10       10       10       10       10       10       10       10       10       10       10       10       10       10       10       10       10       10       10 <th colsp<="" td=""><td>43 143</td></th>	<td>43 143</td>	43 143
Time-outs         Periods       1 & 2       3 & 4       3 / 0 / 0       Extra       1/4 20 25         Licence No       Players       No       Fouls       1 2 3 4 5       30       70       66       66       7       66       108       108       108       108       108       108       108       108       108       108       108       108       108       108       108       108       108       108       108       108       108       108       108       108       108       108       108       108       108       108       108       108       108       108       108       108       108       108       108       108       108       108       108       108       108       108       108       108       108       108       108       108       108       108       108       108       108       108       108       108       108       108       108       108       108       108       108       108       108       108       108       108       108       108       108       108       108       108       108       108       108       108       108       108 <td>44 144</td>	44 144	
Periods       1 & 2       3 & 4       3 / 0 / 0       Extra       / 4 2025         Licence No       Players       No $n_{m_w}$ Fouls       1 2 3 4 5         862       FRANCE, L.       3 $\otimes / 2$ $\otimes / 3$ 1       1 2 3 4 5         844       1 7 ALY, M.       4 $\times$ $P$ P       P       P       P       11       11       11	45 145	
Index       Players       No       Fouls       I       2       II       7       68       108       108       108         Licence No       Players       No       Fouls       1       2       3       4       5       69       9       109       10       10         S62       FRANCE, L.       3       3       63       70       70       70       70       70       70       70       70       70       70       70       70       70       70       70       70       70       70       70       70       70       70       70       70       70       70       70       70       70       70       70       70       70       70       70       70       70       70       70       70       70       70       70       70       70       70       70       70       70       70       70       70       70       70       70       70       70       70       70       70       70       70       70       70       70       70       70       70       70       70       70       70       70       70       70       70       70       70<	46 146	
Licence No         Players         No         Fouls         1         2         3         4         5           862         FRANCE, L. $3$ $3$ $7$ $7$ $69$ $9$ $10$ $10$ $10$ $10$ $10$ $10$ $10$ $10$ $10$ $10$ $10$ $10$ $10$ $10$ $10$ $10$ $10$ $10$ $10$ $10$ $10$ $10$ $10$ $10$ $10$ $10$ $10$ $10$ $10$ $10$ $10$ $10$ $10$ $10$ $10$ $10$ $10$ $10$ $10$ $10$ $10$ $10$ $10$ $10$ $10$ $10$ $10$ $10$ $10$ $10$ $10$ $10$ $10$ $10$ $10$ $10$ $10$ $10$ $10$ $10$ $10$ $10$ $10$ $10$ $10$ $10$ $10$ $10$ $10$ $10$ $10$ $10$ $10$ $10$ $10$ <td>47 147</td>	47 147	
Licence No       Players       No       1       2       3       4       5         862       FRANCE, L.       3       3       70       70       70       70       70       70       70       70       70       70       70       70       70       70       70       70       70       70       70       70       70       70       70       70       70       70       70       70       70       70       70       70       70       70       70       70       70       70       70       70       70       70       70       70       70       70       70       70       70       70       70       70       70       70       70       70       70       70       70       70       70       70       70       70       70       70       70       70       70       70       70       70       70       70       70       70       70       70       70       70       70       70       70       70       70       70       70       70       70       70       70       70       70       70       70 <th70< th="">       70       <th70< th="">       70</th70<></th70<>	48 148	
$\begin{array}{c ccccccccccccccccccccccccccccccccccc$	49 149	
844 ITALY. M. $4 \times \rho \rho B B$ 15 $32 \times 10^{10} r 4^{-112} H^{-112}$	50 150	
844 ITALY, M. $4 \times P P B B$ $15 \times 32$ $(1) \times 4$ $112 \times 14$ $113$	51 151	
	52 152	
	53 153	
$811$ KENYA, O. $6 \times B P B B - 34 34 4 (2) (2) 6 7 = 14 3 15$	5 154	
822 ARGENTINA, P. 7×12 008 35 75 7 10 10 9 15	55 155	
$877$ POLAND, Q. $8xP_{2}P_{2}$ 36 $65(9,5)$ 76 7 $15$ 15	56 156	
	57 157	
<b>832</b> $PERU$ , S. $11 \times R_2 R_2$ 38 38 78 78 118 118 1	58 158	
	59 159	
	60 160	
Scores Period 1 A /7 B 21 Period 2 A /8	B 15	
Period 3 A 17 B 20 Period 4 A 22	B 18	
933 Coach: HOLLAND, U. U. Holland Final Score: Team A 122 Team B 124		
Captain in case of Protest Name of winning team: STATISTICIANS (16	:49)	
LIC. NO NAME SIGNATURE LIC. NO NAME SIGNATU		
Referee 1007 EUROPE, W. WEWDL Scorer 1133 NORTH, M. MAVOL		
Umpire 1 1033 AFRICA, X. XAPPICA · Timekeeper 1144 SOUTH, D. DOW		
Umpire 2 1077 ASIA. Y. VASIA - 24" Operator 1156 WEST.G. Charles		
ORGANISE ORGANISE ORGANISE		

Basketball England, EIS-Sheffield, Coleridge Road, Sheffield, S9 5DA. Tel: 0114 284 1060 Fax: 0114 284 1061 www.basketballengland.co.uk



## **OFFICIAL SCORESHEET**

Team	A: COMMISSIONERS					Tea	m B:	ST	ATIS	TIC	ANS										
Comne	tition OFFICIALS' CUP 2016 Dat	e 09/1	10/201	6	Tim	ne _1	4:15				F	of	aroo	E	JROF	PE, W					
	no. 02 Place EIS, SHEFFIELD						(1) AF														
Taam	A: COMMISSIONERS			_	_ 011	ipiro			T	_		_									
								-1					F	RUI	INI	NG S	SCO	DRE			
Time-out			-					-		A	B	Т	A		B	Т	A	E	3	A	B
1st half	8 Period 1	X+	Pe	riod 2	X	X	3 4		F	1	1	+	6		-	3	81	-			1 216
2nd half	9 10 Period 3	X+	Pe	riod 4	X	X	XX	<b></b>	7	2	1:	3	-		42	-	82		6	90	
	15 24 Extra periods		-		_			-		3	3	1		43	A3 1	6	83	8	6	_	3 123
								_		4	4	6		44	44		84	84		12	4 20 11
Licence no.	Players		ayer in	1	2	Fouls 3	4	5	9	8	5		7	45	45	6 (5	85	85	3	12	5 125
304	CHINA, A. (CAP)	4 (	8	P	<b>P</b> <sub>2</sub>	<b>P</b> <sub>2</sub>		_		6		6		-	46		86	1 1		12	
319	INDIA, B.		×	<b>P</b> <sub>2</sub>	Р	P1	<b>P</b> <sub>2</sub>	<b>P</b> <sub>2</sub>	11	-	7	_	-	-	47	1	-	-	6	12	
306	INDONESIA, C.		X					_		8		4	6	- 1	48	-	88			12	
323	BRAZIL, D.		$\otimes$	<b>P</b> <sub>2</sub>	<b>P</b> <sub>1</sub>	<b>P</b> <sub>2</sub>	<b>P</b> <sub>2</sub>	=	12	r -	9	+	6	6	_	3 7	90	-	0	12	
309	NIGERIA, E. RUSSIA, F.	8	8	P	<b>P</b> <sub>2</sub>	Pa	P	P	7	11	10		-	-	51	3	90	1	14	13	
336 374	JAPAN, G.		×	P	P2	P3	P	P	10			-	12)	52	-	3 (1		-	14		2 1 2
366	MEXICO, H.	11	x	P	T <sub>1</sub>	P <sub>2</sub>			H.	13	_	B	-	-	53	7	-r	-	3		3 1.3
381	GERMANY, I.	12 (	$\otimes$	<b>P</b> <sub>3</sub>				_	5		14	-	10	-	-	3 '	94	-	9	13	
344	TURKEY, J.	15 🤇	$\otimes$	<b>P</b> <sub>2</sub>	Р	<b>P</b> <sub>2</sub>		_	-	1	15	+		1	55	+	95	-	9		5 135
										_	16	Ð	-		56	. (4	96	96	-		6 136
<u> </u>	Coach: AUSTRALIA, K.							_	(5	$\overline{\mathcal{O}}$	17		11	51	57	1	)	97		13	7 137
<u> </u>	Assistant Coach:									18	18 1	1		58	58	3 1	) 🛢	88	$\bigcirc$	13	8 138
Terry	B: STATISTICIANS					1			4	V - 1	19				59		99		7	13	9 139
Team								-			20 1	-		-	80 1	1 5	180	100		14	0 140
Time-out			-					- 1		-		9		61				101			1 141
1st half	Period 1 X-2	3 4	Per	riod 2	$\times$	X	X-4			22				-				2 102	ദ്ര		2 142
2nd half	3 10 Period 3	X-+	Per	riod 4	X	X	XX	<b>1</b>		-	23	5 (	Ŷ	-	63	0		103			3 143
	4 15 25 Extra periods	47 4	-		-			1	10	25	24	+	10		64 85			104 5 105	<b></b>		4 144
	4 13 23 Extra periods		_					_	4	25	26		10	-	66	1	-	1	$\sim$		5 145 6 146
Licence no.	Players		ayer in		2	Fouls 3	4	5		3	27	4	7	_		1 7	-	-			7 147
862	FRANCE, L.		$\otimes$	<b>P</b> <sub>2</sub>	P3	Ľ		_	11	-	28 1	1	7		68	+	-	3 108	-		8 148
844	ITALY, M.		X	Pt	P	P	<b>P</b> <sub>2</sub>	P <sub>2</sub>		29	29		7	-	69	9	-	109	14		9 149
806	SPAIN, N.	5						_	10	30	30	1		70	70	3)	110	110		1	0 150
811	KENYA, O.		8	<b>P</b> <sub>2</sub>	Р	<b>P</b> <sub>2</sub>	P2 -	=			21			71	71	1(	1	111		1	1 151
822	ARGENTINA, P.	7	X	P2	-	-		=	15	32	32		D	22	12	4	112	2 112	3	15	2 152
877 833	POLAND, Q. CANADA, R. (CAP)	8 (	8	P P2	<b>P</b> <sub>2</sub>	<b>P</b> <sub>2</sub>				-	23	9				6 4	1	1 1 1 1 1 1	6	15	3 153
832	PERU, S.		X	P <sub>2</sub>	<b>P</b> <sub>2</sub>			_		34	34	-	4	and the second se			-		3	15	
839	MALAYSIA, T.		8	_		-		_	01	8			-	-	75	7	-	-		15	
											<u>80</u>	צ	-		76	7	-		-	15	
						-			4	37	37 38	+	6		71	ע	-	7 1 <b>•7</b> 3 1 <b>•</b> 8	-	15	
<u> </u>	Coach: HOLLAND, U.							_	11		29	0	+	79		G		119			9 159
	Coach: HOLLAND, U. Assistant Coach: GREECE, V.				-				<u> </u>	40		-			80 (			120			0 160
Scorer	M NODTH						L		Se	ores	-	rio	-		A	17	1125	120	В	21	
	S 5407							·	30	0162		riod		2	A.	18		_	В	15	
Contraction of the second								-			Pe	riod	1	3	A.	17		2	В	20	
Timer:	B. SOUTH							- 1			Pe	riod	1	4	A	22		-	В	18	
24"ope	rator: J. WEST							-			ex	tra	Peri	iods	Α.	48		-	B	50	
Refere	e:								Fin	al S	core:			Tea	am A.	122	2	Теа	m B	124	
Umpire		re(2):																			
			_	_	_	_		-	Na	mer	of wir	nnin	10 t	ean	. 5	TAT	ISTI	CIAI	VS		
Captain's	signature in case of protest								140				.9 1	Juil							

For FIBA Europe

## **BE Traditional Scoresheet**

2

BASKETBALL ENG	GLAND OFFICIAL SCORESH	IEET	
Competition OFFICIALS' CUP 2			
ENGLAND COMMISSIONERS			
Venue EIS, SHEFFIELD Referee_	EUROPE, W. Umpin	AFRICA, X.	Umpire 2 · ASIA, Y
	FIRST HALF SCORE	M A M B	ILF SCORE OVERTIME SCORE
eam A: <u>COMMISSIONERS</u>	172-	X 35 X - 36	
Nour: WHITE	32	4-37 1	
Period 1 5610 2 46	643	237	
Period 3 2 47 4 23610	66	840	
	4129	643	
rne-outs riods 1&2 💈 3&4 910 Extra	6710	5643	
Fouls	911 7-	745	
Licence No Players No frames 1 2 3 4 5		517	
304 CHINA, A. (CAP) 4X4 319 INDIA, B. 5X22	71012		+++++++++++++++++++++++++++++++++++++++
306 INDONESIA, C. 6X	9 Jb	39	
323 BRAZIL, D		6488	+++++++++++++++++++++++++++++++++++++++
336 RUSSIA, F. 985473	9 514	62	
374 JAPAN, G. 10X 366 MEXICO, H. 11X6	9-10	254	
381 GERMANY, I. 12X	92	(252/0	
344 TURKEY, J. 15×660	6231	2358	
	6263	1054 (1)573	+++++++++++++++++++++++++++++++++++++++
942 Cooch: AUSTRALIA, K MACUNALIO	1023	1160	
	4 - 4	(260	┽┼┼┼┼┽
am B: STATISTICIANS	4-4	4-7.62	
our BLUE	11 28 6	1065	┥┥┥┥
•	11 27	6 11 67	
m Fouls Period 1 6 2 3 6 9	(J3/7)	7677	+ + + + + + + + + + + + + + + + + + +
Period 3 3'58' + 179'	1030	768	
e-outs	9 338	769	$\left\{ \begin{array}{c} \\ \end{array} \right\}$
ods 1&2 3&4 3 10/0 Extra	9369	(1)72	
Fouls	(1)35	673	<del>┼╎┥╎╏╎╎</del>
icence No Players No 1 2 3 4 5		474	
362 FRANCE, L. 3X6		++++++++++++++++++++++++++++++++++++	
BOB SPAIN, N. 5		<del>┟╎╽╎╎┥┥</del> ╸	┝╋╋╋
22 ARGENTINA P 7 X8		$\frac{1}{1}$	$\frac{1}{1}$
877 POLAND. Q. 8X1		┝┼╂┼┾┼┼┼	<del>│                                    </del>
32 PERU.S. 11×9-		$\frac{1}{1}$	
339 MALAYSIA. T. 148		┼┼┼┼┼┼	┥┥┥┥┥
	Scores Period 1 A 17	B 21 Period 2	A 18 B 15
733 Conct: HOLLAND, U. 114 11 1	Period 3 A 17 Overtime A	B 20 Period 4	A 22 B 18
177 Barrier GREECE, V. UNOUGLA. ++.	Final Score: Team A	. <b>74</b> Te	am B_ <b>74</b>
ain in case of Protest	Name of winning team:		(15:40)
1007 EUROPE, W. WEURODE	LIC. NO Scorer 1/33 M	ORTH, M.	M.NOm.
1 1033 AFRICA, X. OGARDA	Timekeeper 1144 St	OUTH, D.	Storth .
2 1077 ASIA, Y YACA	24" Operator 1156 M	IEST, G.	I C HIM THE

# **BE Running Scoresheet**

, TY			BASKETBA	ALL EN	IGLA	ND OFF	CIAL	sco	RES	HEET	- RL	INNIN	IG S	CORE	VEF	RSION	l	
BASKET	BALL Co	mpetition	OFFICIA	LS'C	CUP	2016	Time	_/	4:1	15		ate /	0.0	920	16	Match I	No_C	02
ENGL			OMMIS.											ANS				
	Ven	10000	SHEFFI													oire 2_	Asi	A, 1
eam A:	COMM	115510	NERS				]	Γ			R	UNI	NING	G SC	OR	E		
eam Fouls		Period		2		-			4	В	A		в	Α	1	в	Α	B
		Period	3	4	XX	XX			1	1	6	4	8	81	81		121	121
me-outs								7	K + Y	23	6	42 42		82			122	
riods 1	& 2	3 & 4	=910	Extra	=			-	3	3		43 44	0	83	-	++	123	
	1					Fouls	1	9	- F	5	0	45 4	-	85	-	++	125	
icence No		Players		No In	1 2	3 4 5		~	6	06	24	46 46	3	86	86		126	126
304	CHINA,	A. (C/	AP)	48	P			11	1	7	5	47 47		87	87		127	127
319		В.		5 🗙	P2P		1			\$ 4	6		-	88	-		128	
306	INDONE		•	6×			1	12		9	6	49 4	2	89	-	$\vdash$	129	
323	BRAZIL,			78	12-			1		10		50 5	~	90			130	
309	NIGERIA			8-	00	0		-	11	19	-	51 51		91	-	++	131	
336	RUSSIA,			90	12	13 P	]	10		- 0	(2)	53 53	0	92	-	+	132	
374	JAPAN			10 ×	0			-		14	10	53 53	10	93	-		133	
366	MEXICO.			11 ×	r			5		15	10	55 55		94	-	++	134	
381 344	GERMAN			120	BP	0		-		16 9		56 56		96			136	
547	IUREEI	, J.		ISX	27	24	1	E		17	61	57 57	4	97	-		137	
							- A. 1	9	4	18 11	1 ser	58 58	-	98	-		138	138
942	Coach: AUS	TRALI	A K				1	4	19	19		59 59		99	99		139	139
11-	Assistant		A.K.K	Auto	alo				20	20 11	2	20 30	11	100	100		140	140
am B:						- designed	1		21	09		61 61		10	1 101		141	141
	STATI	SIICIA	tas.					$\overline{\partial}$	22 3	22		62 6	9	103	2 102		142	142
am Fouls		Period		2	$\times$	XĦ		10	2	26	D	<b>95</b> 63		103	3 103		143	143
								10	2 2			64 64	-	104			144	144
		Period	3 XXX=	4	XX	XF		-	25 2	25	no p	68 66	NU	105	-		145	145
ne-outs				_				4	28/	× (6)	-	66 66		100	-		146	146
riods 1	& 2	3 & 4	31010	Extra				//		27	4	68	$\mu$	107	-	+	147	147
						ouls		11		29	4	. 69	-	105	-		149	149
icence No		Players		No hayor		3 4 5		10		30	14		8		110		150	150
362	FRANCE	,		38	2-	3 4 5		10		10		71 71		111	-		151	151
844	ITALY.			4 ×	P. P	0-		15		32	m	RR	4		112		152	152
806	SPAIN, I			5-	<i>пи</i>	4-		12		\$9	Per	73		113	3 113		153	153
811	KENYA,			60	BP		1		34 3	34		AC	56	114	114		154	154
822	ARGENT		ρ	7x	12-			6	Q :	35		75 75		118	5 115		155	155
877	POLAND			80	P-				36	39		76 6		116	5 116		156	156
833	CANADA	.R. (	CAP)	98	P2 -			4		37		77 77		117	117		157	157
832	PERU,	S.	1.1.1.	IX	P2 -				38 3	38		78 78		118	3 118		158	158
339	MALAYS	A, T.		148	-			11	38 3	38 3		9 79		119	119		159	159
									40 4	. 8		80 80		120	120		160	
							Scores	Per	iod 1	A /	7	В	21	Period		18		15
	0								iod 3	A_1	Z		20	Period	4 A	22	_ В	18
9 <b>33</b> 977	Coach: HOL	LAND,	V. UP	10110	ud	#	Ext Final Sc	ore:		A —	_	в. 74	_	Team B	3		74	
otain in cas	e of Protest						Name o	fwin	ning te	am:						•	(15	:40)
	IC. NO	NAME	and the second second second second second	SIC	GNATU	RE			LIC	. NO		N	AME			SIG	NATUR	E
eree /	007 EURO	OPE, W	1.	WE	TIM	De	Scorer		113	33		RTH				MA	150	2
	33 AFR	CA, X		XA	ER.	A ·	Timekeep	er		<del>14</del> 56		ST,			6	200	iy.	_

Basketball England, EIS-Sheffield, Coleridge Road, Sheffield, S9 5DA. Tel: 0114 284 1060 Fax: 0114 284 1061 www.basketballengland.co.uk

#### Example Scoresheet 2D FIBA Digital Scoresheet



## **OFFICIAL SCORESHEET**

Team	A: COMMISSIONERS					Tea	m B: <u>\$</u> 7	TA	TIST	ICI/	NS										
Comne	tition OFFICIALS' CUP 2016 Dat	e (	09/10/201	6	Tin	ne _1	4:15				Re	ford	0	EUR	OPE,	W.					
	no. 02 Place EIS, SHEFFIELD						(1) AFRIC										, Y.				
Team	A: COMMISSIONERS				_ 011	pire	(1)	Т		_		-		-							
							<u>.</u>	Π					Rl	JNN	ling	3 S	CO	RE			
Time-out					N	<b>N A</b>		H	A		B		A		B	A		B	Т	A	B
1st half	8 Period 1	$\langle X \rangle$	-4- Pe	riod 2	X	X	3 4	Н			1		4		-		81	81	+		121
2nd half	9 10 Period 3	$(\times$	-4 Pe	riod 4	X	X	$\times \times$	Ľ	7	2	2 3	6		-			82	82	+		122
	Extra periods							Π		3	3	1	43	-	6		83	83	+	123	123
					_			ł		4	4 6		44	44			84	84		124	124
Licence no.	Players	No.	Player	1	2	Fouls 3	4 5	I	9	8	5	0	45	45	6		85	85		125	125
304	CHINA, A. (CAP)	4	$\otimes$	P	É	<u> </u>				-1	8 6		46	-			86	86		-	126
319	INDIA, B.	5	×	P2	Р	-		-	11	-	7	5	\$1	47			87	87			127
306	INDONESIA, C.	6	×							-1	8 4	6	۲	-	$\sim$		88	88	+	-	128
323	BRAZIL, D.	7	$\otimes$	<b>P</b> <sub>2</sub>							9	6	6	-	3		89	89	+		129
309	NIGERIA, E.	8	0	-						-	10	_	50	-	3		90	90	_		130
336	RUSSIA, F.	9 10	$\otimes$	P	<b>P</b> <sub>2</sub>	<b>P</b> <sub>3</sub>	P	1		1	10	40	51	-			91	91	+	-	131
374 366	JAPAN, G. MEXICO, H.	11	×	Р							8	(12	53	<u> </u>	8	$\vdash$	92 93	92 93	+	-	132 133
381	GERMANY, I.	12	$\hat{\otimes}$	F						-	14	10	54	-	8	$\vdash$	93 94	93	+	-	133
344	TURKEY, J.	15	$\bigotimes$	P <sub>2</sub>	P	P2				-	15	1.0	55	-	•	$\vdash$	95	95	+	-	135
											69		56	-	9	$\vdash$	96	96	+	-	136
									(5)	-	17	11	51		Ť		97	97	+		137
	Coach: AUSTRALIA, K.										18 11		58		3		98	98	+	-	138
	Assistant Coach:							1		-	19		59	-			99	99	+	139	139
Team	B: STATISTICIANS							L		20	20 11	12	60	80	11		100	100	+	140	140
Time-out	ts Team fouls							L			9		61	61			101	101		141	141
1st half	Period 1 X-2	- 3-	-4 Pe	riod 2	X	X				22 2	22			82	9		102	102		142	142
2nd half	3 10 Period 3	$\overline{\mathbf{A}}$	Pe	riod 4				H	10 1		3 6	0	63	63			103	103		143	143
			4 10	liou i				U	10 1	_	24		64	1.0.1			104	104		144	144
	Extra periods										25	10	×	85	9		105			-	145
Licence		No.	Player			Fouls		1		- 1	66	-	66				106		+	-	146
no.	Players FRANCE, L.	3	in 🚫	1	2	3	4 5				27 28 11	7	-	-	11		107		+	-	147
862 844	ITALY, M.	4	×	P2 P1	P	Р				- 1	29	7			$\square$		108 109		+	-	148 149
806	SPAIN, N.	5	~	<b>F1</b>	F	r			10		30	+	-	70			110		+	-	149
811	KENYA, O.	6	$\otimes$	P <sub>2</sub>	Р						r (7)		71	-	9		111		+	_	151
822	ARGENTINA, P.	7	×	P <sub>2</sub>					15		32			12	4		112		+	-	152
877	POLAND, Q.	8	$\otimes$	Р							3 9		-		-	$\square$	113		+	-	153
833	CANADA, R. (CAP)	9	$\otimes$	P2		-				34	34	4					114	114	+	154	154
832 839	PERU, S. MALAYSIA, T.	11 14	×	<b>P</b> <sub>2</sub>		-			110				/5	75	F		115	115		155	155
039	MALATSIA, T.	14	$\diamond$					1		36	6)	$\mathbf{\Lambda}$	76	16			116	116		156	156
						-		1	4	21	37		77	77			117	117		157	157
								1			38		78				118			158	158
	Coach: HOLLAND, U.					-		-			x 3			79				119	_	-	159
	Assistant Coach: GREECE, V.		_		_			+		40	8			80		17	120	120	_	21	160
Scorer	M. NORTH							L	Scor	es:	Peri		9	/	n —	18	_		B	15	-
Assista	ant scorer: S. EAST							L			Peri			<	<u> </u>	17	_		B	20	_
Timer:	B. SOUTH										Peri		0	<		22	_		B	18	_
24"ope	rator: J. WEST							L			extra		-	-	A_/	/	_		B_	/	_
		_						t	Fire!	6-			-	eam		74		Ter		74	
Refere		1							Final	30	ore:			eam	A		_	Теал	B_		_
Umpire	e(1): Ump	ire(2)	):					1													
Captain's	signature in case of protest								Nam	e of	winn	ing	tea	IM: .							
						For	FIBA E	u	rope												

#### Example Scoresheet 3 BE Running Scoresheet

, PAN	SL		TBALL ENGLAN										
ENGLA	BALL C	ompetition OFFIC											03
- ALE INSIDE	<b>.</b>	TOURNA	MENT DIR	ECTO	RS v_	M	EME	BERS	OF.	THE	JUR	Y	
1	Ve	nue EIS SHEA	FIELD R	eferee <u>E</u>	NGLAND	,L	. Um	pire 1	OTLA	ND. E.	Umpire 3	2 WALE	ES,
am A:	Tour	NAMENT	DIRECTOR	S	1	3.	•••••	RU	NNIN	IG SCO	DRE		
am Fouls	ne production La construcción de la construcción de la construcción de la construcción de la construcción de la La construcción de la construcción d	Period 1 1 2*	3 4 2 1 2	3 4		A	В	A	В	A	В	A	E
4	· · · · · ·	Period 3 1 2	3 4 4 1 2	3 4		1	1	41	41	- 81	81	121	121
e-outs				,		2	2,	42	42	82	82	122	122
iods 1	&2	3&4	Extra	-		3	3	43	43	83	83	123	123
		the second second		aula		4	4 5	44	44	84	84	124	124
ence No		Players	No Player	ouls 3 4 5		6	6	45	45	85	85	125	125
50	BLUE .	Δ.	2 X 1			7	7	40	40	87	87	120	120
51	RED, E		7	1.		8	8	48	48	88	88	128	128
52		, C. (CAP)	ii			9	9	49	49	. 89	89	129	129
53	YELLON		(3)		1.	10	10	50	50	90	90	130	130
54	PURPL		17			11	11	51	51	91	91	131	131
755	BROWN		260			12	12	52	52	92	92	132	132
756	BLACK	. G.	42 8			13	13	53	53	93	93	133	133
757	WHITE,	Н.	960			14	14	54	54	94	94	134	134
						15	15	55	55	95	95	135	135
			-++N	4		16	16	56	56	96	96	136	136
		· · · · · · · · · · · · · · · · · · ·		N		17	17	57	57	97	97	137	137
201	0					18	18	58	58	98	98 99	138	138 139
796	Coach: GC	LD, I. 4	God			19	19 20	59 60	60	99	100	139	139
am B:	Conch:	1			1 -	21	21	61	61	100	101	140	141
am D.	MEN	BERS OF	THE JURY	1		22	22	62	62	101	102	142	142
m Fouls		Period 1 1 2	3 4 2 1 2	3 4		23	23	63	63	103	103	143	143
						24	24	64	64	104	104	144	144
		Period 3 1 2	3 4 4 1 2	3 4		25	25	65	65	105	105	145	145
ne-outs						26	26	66	66	106	106	146	146
riods 1	& 2	3&4	Extra			27	27	67	67	107	107	147	147
						28	28	68	68	108	108	148	148
icence No	and the second second	Players	No Player	ouls		29	29	69	69	109	109	149	149
			- 1 2	3 4 5		30	30	70	70	110	110	150	150
		/				31	31	71	71	111	111	151	151
		<u>/</u>				32	32	72	72	112	112	152	152
						33	33	73	73	113	113	153	153
-						34	34	74	74	114	114	154	155
-	1	7.5				36	36	76	76	115			
		-V		++		37	37	77	77	117	117	150	157
	1 (	~				38	38	78	78	118		158	158
	n	)				39	39	79	79	119	119	159	159
	NO					40	40	80	80	120	120	160	160
	n	Sec. Law			Scores Pe	riod 1	A	В		Period 2	A	В	
	1					riod 3	· · · · · · · · · · · · · · · · · · ·	в		Period 4	A	в	
	Coach:				Extra Pe	eriods	A	В					
	Assistant Coach:				Final Score:	Tea	am A	2(	2	_ Team B		0	-
	se of Protest		•	13.5	Name of win			TOURI	VAM	ENT		ECTO	
	IC. NO	NAME	SIGNATUR	RE 1		-	IC. NO		NAME			SIGNATUR	E
eree /		GLAND, L.	VERGI	and.	Scorer	-	342	LONI			E	-	
	1252 SCOTLAND, E.								111111	I III			
pire 1 /3		LES, C.			Timekeeper 24" Operator		361 396	CARL		GH.S.	(A	2	

Basketball England, EIS-Sheffield, Coleridge Road, Sheffield, S9 5DA. Tel: 0114 284 1060 Fax: 0114 284 1061 www.basketballengland.co.uk

			Example										
		B	WB Traditi	onal S	core	eshee	et						
	0		WHEELCHAIR B										
	BRIT	ISH Competition OFFIC	IALS' CUP 20	16	Time	15:30	Dat	. <u>10.0</u>	9.2	olb Mat	ch No	04	-
	• BASKETB		ASSIFIERS	v	RE	EREE	S	UPER	VIS	ors			
			FIELD Referee K		-								
	-				T HALF SCOR			SECOND HA		_	OVER	TIME SCORE	
eam A:	C	LASSIFIERS		B M		м X — —	A N	B -27		м X — —		м X —	
our:	Y	ELLOW		62	-	8	341						
am Fouls	4	Period 1 1/ 201	89' 2 3'5 6'=	6-38	5		2	10 -1					
			4 <b>4.5</b> <sup>4</sup> 7 8'	64	7	5	354	-			+		
	-	Period 3 37	40118	60	10		38						
ne-outs	18.2	33 384 6101	A Extra	1557 67			1296	1032				-	-
riods				798		14	140						
Licence No	Class	Players	No Peer Touls	7 11.9	12	6	428	924			+	-	
304	1(5)	WAYNE, B.	4 x + + + + + + + + + + + + + + + + + +	7-			9	830					
305	1.5	KENT, C.	5 × 9'3	108	-		11	8-					
306	2.5	BANNER, B. PARKER, P.	7	8	15		45 1						
308	3	NAPIER, J. (CAI	e) 8 ×1'56	IN 15	-		2	6 40					
309	3.5	KYLE, S. JORDON, H.	9 × 10 × 22 8 7 8 10	10/3	//					-			
311 312	4.5	PRINCE, D.		6	20		172	0 42					
312. 313	1	ALLEN, B. GRAYSON, D.	12 83' 4-5"	7 15 2	=		514	-				7	-
314	3	LUTHER, L.	14×9'	4	21	9	54						
315	4	COBBLEPOT, O.		<u>юл</u> з	-		5	1043				-	+
C71 C72		COACH: PENNYWOR	H, A. OP	10-				6 44					
				3204			8	8-			-	_	
eam B:	R	EFEREE SUP	ERVISORS	5	22		100	847					
				3226		10	057	(550			_		
lour:	P	URPLE		1323 5257			5910						
am Fouls		Period 1 2210	2 IN 1' 2' 4"	10	25	10	E						
		Period 3 4-64	4 1 2' 4'9T	8 10	-		060	<b>S</b> 53	++	+++	-	+	-
		Period 3		10	27		61						
me-outs				K	-			855			-	$\vdash$	-
riods	1&2	96 384 91	O Extra	8 27 10		1	3 62	0 80					
Licence No	Class	Players	No Perrin	5	32	5	362			-	-		-
504	1	HILL, A .	<b>4</b>				++						
505		WOOD, V. (CAP)	5 XIN 2' 10'										
506		FLANNIGAN, M	$. 6 \otimes 1' 2' 10 $	1   + + + +		++++	++	+	_		-		+
507 508		FRENCH, D. CARR, A	8814										
509	3.5	FOSTER, T.	9 ×			+ $+$ $+$ $+$ $+$ $+$ $+$ $+$ $+$ $+$				+++	-		-
510 511		FERREL, W. RICHARDSON, J	-10 20 4 10										
512	1	IZZARD, E.	2										-
513 514	2	DAVIDSON, J. BISHOP, J.	13 × 8'6"	Scores Pe	iod 1 A	/5 ₿	11	Perio	od 2 A	17	в	16	-
515	4	WILLIAMS, R.	15×			10 B_	11	_	d 4 A			18	_
C81		Coach: MILLIGAN,	s. om 1ª		rtime A	- B	-		Team P	56			
<u>C82</u>		Assistant CLEESE, J		Final Score:		am A <u>63</u>	-	-	ream B	00			
ptain in case				Name of winning	-	LASSIA		S		SIGN	(	16:5	9)
eree	LIC. NO	REFEREE, A.	SIGNATURE	Scorer	LIC. NO	NORTH	NAME			M.M	A	h	-
	6410	REFEREE, B.	Beperce	Timekeeper	16600	SOUTH	, B.		4	BOR	gi	~	-
		REFEREE, C.		24" Operator	14.7	WEST,	T		10	ma			

#### IWBF Scoresheet



#### INTERNATIONAL WHEELCHAIR BASKETBALL FEDERATION SCORESHEET

	O-C-OCE SUPERVISORS
Team A: CLASSIFIERS	Team B: REFEREE SUPERVISORS
	Referee: REFEREE A. (AVS) Jumpires: REFEREE, B. (USA) REFEREE, C.
Game No: 04 Place: SHEFFIELD (GBR)	Commissioner: COMMISSIONER Z. (GBP) Classifier: CLASS/FIER, Y. (5
Team A: CLASSIFIERS	
Time-outs       I     3     Period     1     2       II $0/0/0$ Period     3     3	RUNNING SCORE
Extra periods	A B A B A B A B
	$\begin{array}{c ccccccccccccccccccccccccccccccccccc$
Class Players No. Player Fouls	10         2         6         6         52         10         82         82         122         122           3         3         43         43         46         10         83         83         123         123
I (J) WAYNE, B. 4 X	4 4 6 44 4 10 84 84 124 124
1.5 KENT.C. 5 R.P.	<b>(3) 5 • 15 (3) 45 45 85 85 125 125 125 125 125 125 125 125 125 125 125 125 125 125 125 125 125 125 125 125 125 125 125 125 125 125 125 125 125 125 125 125 125 125 125 125 125 125 125 125 125 125 125 125 125 125 125 125 125 125 125 125 125 125 125 125 125 125 125 125 125 125 125 125 125 125 125 125 125 125 125 125 125 125 125 125 125 125 125 125 125 125 125 125 125 125 125 125 125 125 125 125 125 125 125 125 125 125 125 125 125 125 125 125 125 125 125 125 125 125 125 125 125 125 125 125 125 125 125 125 125 125 125 125 125 125 125 125 125 125 125 125 125 125 125 125 125 125 125 125 125 125 125 125 125 125 125 125 125 125 125 125 125 125 125 125 125 125 125 125 125 125 125 125 125 125 125 125 125 125 125 125 125 125 125 125 125 125 125 125 125 125 125 125 125 125 125 125 125 125 125 125 125 125 125 125 125 125 125 125 125 125 125 125 125 125 125 125 125 125 125 125 125 125 125 125 125 125 125 125 125 125 125 125 125 125 125 125 125 125 125 125 125 125 125 125 125 125 125 125 125 125 125 125 125 125 125 125 125 125 125 125 125 125 125 125 125 125 125 125 125 125 125 125 125 125 125 125 125 125 125 125 125 125 125 125 125 125 125 125 125 125 125 125 125 125 125 125 125 125 125 125 125 125 125 125 125 125 125 125 125 125 125 125 125 125 125 125 125 125 125 125 125 125 125 125 125 125 125 125 125 125 125 125 125 125 125 125 125 125 125 125 125 12</b>
2 BANNER, B. 6 X	$\begin{array}{c ccccccccccccccccccccccccccccccccccc$
3 NAPIER, J. (CAP) 8 8 P. P. P.	8 8 /O <b>S</b> 48 88 88 128 128
3.5 KYLE, S. 9 X	9 9 7 49 49 89 89 129 129
4 JORDON H. 10 RTCPPBP,	10         50         50         50         90         90         130         130           11         12         7         8         51         91         91         131         131
4.5 PRINCE, D. 11 8 1 ALLEN B. 12 8 P. P. U2	$\begin{array}{c ccccccccccccccccccccccccccccccccccc$
2 GRAYSON, D. 13	8 18 10 53 53 (5) 93 93 133 133
3 LUTHER, L. 14 X P.	14 14 8 54 54 94 94 134 134
4 COBBLEPOT, O. IS X	8         15         7         /0         55         8         95         95         135         135           16         16         56         (56)         8         96         96         136         136
Coach: PENNYWORTH, A. AD. C.B. Assistant coach: XAVIER, CF.	16         16         56         59         96         96         136         136           8         10         10         10         10         10         10         10         10         10         10         10         10         10         10         10         10         10         10         10         10         10         10         10         10         10         10         10         10         10         10         10         10         10         10         10         10         10         10         10         10         10         10         10         10         10         10         10         10         10         10         10         10         10         10         10         10         10         10         10         10         10         10         10         10         10         10         10         10         10         10         10         10         10         10         10         10         10         10         10         10         10         10         10         10         10         10         10         10         10         10         10         10
Team B: REFEREE SUPERVISORS	18         18         58         58         98         98         138         138
Time-outs	19 19 10 55 59 99 99 139 139
	$12$ 26 28 (3) 10 $\bullet$ 60 100 100 140 140 140 140 140 140 140 14
	4         at         21         //O         at         51         101         101         141         141           15         at         13         at         q2         102         102         142         142
Extra periods	15 <b>2</b> 13 8 <b>6</b> 63 103 103 143 143
	24 24 54 64 104 104 144 144
Class Players No. Player Fouls	10 x x 5 65 65 105 105 145 145 10 x 26 66 66 106 106 146 146
1 2 3 4 5   HILL, A. 4	10         26         66         106         146         146           10         27         27         2         67         67         107         107         147         147
1.5 WOOD, V. (CAP) 5 8 T. P. B	28 28 68 108 108 148 148
2 FLANNIGAN M. 6 8 P. P. P.	8 28 13 69 69 109 109 149 149
2.5 FRENCH, D. 7 KU2	30         30         70         70         110         150         150           31         34         1,2         71         71         111         111         151         151
3 CARR, A. 8 2 P P. 3.5 FOSTER, T. 9 X	31         34         13         71         111         111         151         151           (5)         (24)         12         10         72         72         112         112         152         152
4 FERREL, W. 10 8 12/2/2	33         33         73         73         113         113         153         153
4.5 RICHARDSON, J. II	8 34 34 9 74 74 114 114 154 154 5 77 74 74 114 114 154 154
1 IZZARD, E. 12	5         35         75         115         115         155         155           36         36'         2         26         76         116         116         156         156
2 DAVIDSON J. 13× P3/12 3 BISHOP, J. 14 & TGT. 40	30         30         70         110         130         130         130         130         130         130         130         130         130         130         130         130         130         130         130         130         130         130         130         130         130         130         130         130         130         130         130         130         130         130         130         130         130         130         130         130         130         130         130         130         130         130         130         130         130         130         130         130         130         130         130         130         130         130         130         130         130         130         130         130         130         130         130         130         130         130         130         130         130         130         130         130         130         130         130         130         130         130         130         130         130         130         130         130         130         130         130         130         130         130         130         130         130
4 WILLIAMS, R. 15 X	8 38 10 78 78 118 118 158 158
Coach: MILLIGAN. S. BI	<b>14 39 39 79 79 119 119 159 159 159 159 159 159 159 159 159 159 159 159 159 159 159 159 159 159 159 159 159 159 159 159 159 159 159 159 159 159 159 159 159 159 159 159 159 159 159 159 159 159 159 159 159 159 159 159 159 159 159 159 159 159 159 159 159 159 159 159 159 159 159 159 159 159 159 159 159 159 159 159 159 159 159 159 159 159 159 159 159 159 159 159 159 159 159 159 159 159 159 159 159 159 159 159 159 159 159 159 159 159 159 159 159 159 159 159 159 159 159 159 159 159 159 159 159 159 159 159 159 159 159 159 159 159 159 159 159 159 159 159 159 159 159 159 159 159 159 159 159 159 159 159 159 159 159 159 159 159 159 159 159 159 159 159 159 159 159 159 159 159 159 159 159 159 159 159 159 159 159 159 159 159 159 159 159 159 159 159 159 159 159 159 159 159 159 159 159 159 159 159 159 159 159 159 159 159 159 159 159 159 159 159 159 159 159 159 159 159 159 159 159 159 159 159 159 159 159 159 159 159 159 159 159 159 159 159 159 159 159 159 159 159 159 159 159 159 159 159 159 159 159 159 159 159 159 159 159 159 159 159 159 159 159 159 159 159 159 159 159 159 159 159 159 159 159 159 159 159 159 159 159 159 159 159 159 159 159 159 159 159 159 159 159 159 159 159 159 159 159 159 159 159 159 159 159 159 159 159 159 159 159 159 159 159 159 159 159 159 159 159 159 159 159 159 159 159 159 159 159 159 159 159 159 159 159 159 159 159 159 159 159 159 159</b>
Assistant coach: CLEESE, J. OII U .	14 10 16 160 160 160 160
	Final Score: Team A $63$ Team B $56$
Period 3 A <u>/O</u> B <u>//</u> 4 A <u>2</u> ] B <u>/8</u> Extra Periods A — B —	Name of winning team: <u>CLASSIFIERS</u> (16:5
	14)
Assistant Scorer:	Referee:
Timer:	Umpire: BROLL 'Umpire:
24" Operator: WEST, J. J. J.	Captain's signature in case of protest:



# **OFFICIAL SCORESHEET**

Team	A: CLASSIFIERS				Tear	m B: <u>R</u> E	EF	ERE	ES	UPE	RV	ISC	RS								
Compa	tition OFFICIALS' CUP 2016 Dat	09/10/20	16	Tim	e_15	:30				R	ofo	aro.	R	EFE	REE	E, A.					
Contraction of the second second	no. 04 Place EIS, SHEFFIELD					1) REFER	RE	E.B.									ERE	E. C			
	A: CLASSIFIERS				hile(	17	Т	_,	_		-	_ (	mp	IIE	21.			_, _			_
leam	A: CLASSIFIERS						Π						RUI	N	INC	GS	CO	RE			
Time-ou		* * *		_			Π	A		B	Т	A		E	2	A		B		A	В
1st half	3 3 Period 1	Pr	eriod 2	$\times$	$\times$	≪-+-	Π		1	1	+	ſ		41	-	F1	81	81	+	121	
2nd half	6 10 10 Period 3	-3-4 Pr	eriod 4	X	XD	$\times$	Π	10	-	-	5	6	-	AZ	10	H	82	82	+	122	
	Extra periods						Π		3	3			43	6	10		83	83	+	123	123
							1		4	4 1	5		44	4	10		84	84		124	124
Licence no.	Players	No. Player	1	2	Fouls 3	4 5	Π	8	8	• 1	5 (	3	45	45			85	85		125	125
304	WAYNE, B.	4 X	É	-	-	<u> </u>	1		6	6			46	<b>A</b> 6	6		86	86		126	126
305	KENT, C.	5 🚫	P1	P	_		1	10	1				AT	٠	8		87	87		127	127
306	BANNER, B.	6 X		_		_			8	8	_	10	6	48			88	88	+	_	128
307	PARKER, P.	7		_	-	_	1	6	9			-	49	49	0		89	89	+	129	129
308	NAPIER, J. (CAP)	8 🚫 9 X	<b>P</b> <sub>1</sub>	Р	<b>P</b> 1	-	1	-	-	10	, ,	8	50 51	50 51	৩	$\vdash$	90 91	90 91	+	130	130 131
309 310	KYLE, S. JORDAN, H.	9 X 10 🚫	Tc	P	P	P2 P1		12	_	12	_	~	-	51	-	$\vdash$	91	91	+	131 132	131
311	PRINCE, D.	11 🚫	10	-	-	12 11				13 1	_	0	-	_	(5)	$\vdash$	93	92	+	_	133
312	ALLEN, B.	12 🚫	<b>P</b> <sub>1</sub>	Ρ	U2 -				- 1	14	_	8	54	54	9	$\vdash$	94	94	+	-	134
313	GRAYSON, D.	13								15 1		-		55	8		95	95		_	135
314	LUTHER, L.	14 X	<b>P</b> <sub>1</sub>		+		1	_		16					8		96	96		136	136
315	COBBLEPOT, O. Coach: PENNYWORTH, A.	15 X			C1	B1		8	X	1 1	0 1	10	51	5/	-		97	97		137	137
<u> </u>	Assistant Coach: XAVIER, C.F.			-		01			18	18			58	58			98	98		138	138
Toom	B: REFEREE SUPERVISORS					_	11		_	19		10	-	59			99	99		-	139
						_	Π	12	- 1	20 (1			-	60		$\square$	100		+	_	140
Time-out							Π		_	21	-	10	-	1		$\vdash$	101		+		141
1st half	9 6 Period 1	- <del>3</del> -4 Pe	eriod 2	X,	X)	XX	Π	15 15		22 1				62 68		$\vdash$	102	-	+		142 143
2nd half	9 10 Period 3	-3-4 Pe	eriod 4	$\bowtie$	$\times$	$<\!\!\!\!\!\!\!\!\!\!\!\!\!\!\!\!\!\!\!\!\!\!\!\!\!\!\!\!\!\!\!\!\!\!\!\!$	Π		_	24	•	0	04	6		$\vdash$	103		+	-	143
	Extra periods						Π	10		25	5		65	6		$\vdash$	104		+		144
			1	_			$\left\  \right\ $	10		26		$\vdash$	-	66		$\vdash$	106		+	146	146
Licence no.	Players	No. Player in	1	2	Fouls 3	4 5	Π	10		2)	3	Ħ		67			107	107		147	147
504	HILL, A.	4	$\vdash$	_			-		28	28		T	68	68			108	108		148	148
505	WOOD, V. (CAP)	5 🚫	<b>T</b> 1	P <sub>1</sub>	<b>P</b> <sub>2</sub> -	-		8	29	29 1	3		69	69			109	109		149	149
506	FLANNIGAN, M.	6 🚫	P1	<b>P</b> <sub>2</sub>	<b>P</b> 1 -	-	1			30		1		70			110			150	
507 508	FRENCH, D. CARR, A.	7 X 8 🚫	U <sub>2</sub>	P1					-	81	_	4	71	71			111		$\rightarrow$	_	151
509	FOSTER, T.	9	F	<b>F1</b>				<u>(5</u> )		2 1	0	4	72	72		$\vdash$	112	-	+	152	
510	FERREL, W.	10 🚫	<b>P</b> <sub>2</sub>	P <sub>2</sub>	P2 -					33	+	_	73 74	73	$\vdash$	$\vdash$	113		+	153	1 1 1 1 1 1 1 1 1 1 1 1 1 1 1 1 1 1 1
511	RICHARDSON, J.	11						- /		35	+	+		74	+	$\vdash$	114 115		+	154	154
512	IZZARD, E.	12								26 1		+		76		$\vdash$	116	-	+	156	
513 514	DAVIDSON, J. BISHOP, J.	13 X 14 🚫		U <sub>2</sub> T <sub>1</sub>	CD		1		37		Ŧ	+	7	77	+		117		+	157	1997 C
514	WILLIAMS, R.	14 X	Tc	11	30					28 1	0		_	78			118			158	
	Coach: MILLIGAN, S.				B1	-	1							79			119	119		159	
	Assistant Coach: CLEESE, J.			-			1	14		40	6		80	80			120	120		160	160
Scorer	M. NORTH						L	Scor	es:	Pe	riod	1	1	A	۱ <u> </u>	15	_		B	11	-
Assista	s. EAST						L				riod		2	A		17	_		B	16	_
Timer:	B. SOUTH						L				riod		3	A	. —	10 21			B_	11 18	
24"ope										0.000	riod		(4)	A	-	/	_		B	/	-
z+ ope	iator					_	Ļ				ral	rer	iods	P			_	_	B		
Refere	e:							Final	Sc	ore:			Tea	am /	A	63	_	Tea	m B_	56	_
Umpire	e(1): Ump	ire(2):																			
	signature in case of protest						1	Nam	eo	f wir	nin	ng t	ean	n: _	CL	ASS	IFIE	RS			
promo							-														

For FIBA Europe

# **BE Traditional Scoresheet**

- Ala		BASKETBALL ENG	LAND OFFICIAL SC	ORESHEET	-		2
BASKET	Competition OFF	ICIALS' CUP 20	016	Time_17:45	Date 10.09	1.2016 Mat	tch No 05
ENGLA	R	EFEREES				3	
1	Venue EIS, SHE	Referee	GREAT. D.		LL, G.	Jmpire 2 R	EF,L·
eam A:	REFEREES		FIRST HA	A M B E	SECOND HALF	B M A	OVERTIME SCORE
cam A.	1		410	-44 X -44	50 X - 47 -	91 X - 91 -	– X –
lour:	GREY		1531	747 5	532	4693	
am Fouls	Period 1 23	2 124 7 7	862	949	656	945 95	5
	Period 3 34	4 m 3" 5' 68	11 8 3 0 6	83 33	54-3 - 7	71095	
me-outs			9	6.	<del>56</del> <u>4 11 55</u> 6	9 11 97	
riods	1&2 <b>1</b> 3&4 <b>73</b>	10 Extra	<b>®    4</b> 87/3 6	9	59 6	78	
Licence No	Players	No normal Fouls			56-	1015 98	
114	SMITH, A.	4 (X 3 60	8 -		616 7	-	
135	JONES, B.	6 X 3'	814	7	62 7	99	
717 119	WILLIAMS, C. BROWN, D.	7 × 4"10'3" qD- 8 × 2 4 m	- 4-16	7	67	15100	
121	TAYLOR, E.	10 × 6 5'10'	11 18		(7)608	102	
125	DAVIES, F.	11 × 12 7	<u> </u>		1161		
133	WILSON, G.	12-6FFFFF	(1) 21 FP) 24-8	<u>83</u>	698 709		
147 139	EVANS, H. (CAP) THOMAS, I.	15 😡 7 A'	968		<b>A</b>		1
106	JOHNSON, J.	21 10	- 11 25		467		
103	ROBERTS, K.	37 8-	0 20		10 68		
111	WALKER, L.	99 × 92	10323		10-		
642	Coach: WRIGHT, M.	M. Uright P96	- 724		To 10		
	Coach:		7 27 1		15 69		
	-	(-4))	020		15 70		
eam B:	UMPIRES		2227		15 71		
	BLACK		6 <u>7</u> 8303	7	70 74		
lour:	DLACK		831		2175		
am Fouls	Period 1 076	7'9' 2 /23°7'8'	(8)34-4		21-		
			21 31		2176		
	Period <sup>3</sup>	7 9 4 1 4 4 6	732	0	2177		
			1 355	22	71 IN 81 1		
ne-outs riods	1&2 <b>89</b> 3&4 <b>-9</b>	IO Extra	6 5 35		10 79		
			6535		10-		
· Licence No	Players	No Perror	· 4 36		682		
				21	83 2 37 84		
467	ROBINSON, N. THOMRSON, O.	2 X 0 7 G	- 451 8 QJ39	5	83		
433	WHITE, P. (CAP)	5 × 7' 1 6E10	11 38		21 86		
415	HUGHES, Q.	6 × 97 1'	11 39		ମ ୫୦ ସ୍ଥାର୍ଥ		
411	EDWARDS, R.	7 × 7'5 9'	4 40 9	8	87		
477	HALL,S.	8 (16)	4-	6	88		
406	WOOD, T.	9 X 10 10 10 4 4 10 X 12 9 F F F F		. 6	<u>ea</u>		
494	LEWIS, U.	10 × 129 F F F 14 × 30	6 42 6 44 10		4490		
444 416	JACKSON, V. HILL, W.	21×8	- 844		491		
422	WARD, X.	33 × 10	Scores Period 1	A 25 B 2	4 Period 2		B 26
774	Coach: BAKER, Y.	× Do 10 5°986	Period 3 Overtime	A 30 B 2	Period 4	A 24	B_24
חר	Assistant LEE, Z.	Bale . 59%	Final Score:	Team A 101	Те	am B 102	
	of Protest		Name of winning team	UMPIRES			(19:43
otain in case o	LIC. NO NAME	SIGNATURE		Service and the service of the servi		00	ATURE
				A DI LIAVTE O		J.Kay	ter.
eree /	1042 GREAT, D.	DGneat		36 BAXTER			AVA.
eree /	N TO DATE TO DESCRIPTION OF THE OWNER	OGneat Goot	Timekeeper 10	036 BAXIER 011 MOORE, 033 YOUNG,	T	7 Ma	over

# **BE Running Scoresheet**

135         J           117         M           119         B           121         7           125         D           133         M           147         E           139         7           106         J           103         R           111         M	Venue <u>E/S</u> <u>REFEREE</u> Perio	d 1 2 2 2 2 2 2 2 2 2 2 2 2 2 2 2 2 2 2	2 2 2 4 Extra No nom 4 6 X 7 X 8 X 10 X		Referee	v	<u>т.</u>		U 1 3 4 5 8 7 8	mpire	UM 1 RU A 41 41 43 45 46 48 48 48 48 48 48	PIN CAL NN 41 43 45 45 45 48 48 48	RE. 1. IN( 3 8 8	G S	81 81 83 85 85 87 88	DRI Bar 82 84 86 86 86 86	ire 2	<b>Ref</b> 121 122 123 124 125 126 127 128	В 121 122 123 124 125 126 127 128
Team A: Team Fouls Time-outs Periods 1 & 2 Licence No 114 St 135 J 117 M 119 B 121 J 125 D 133 M 147 E 139 T 106 J 103 R 111 M	Venue <u>EIS</u> Venue <u>EIS</u> Venue <u>EIS</u> Peric Peric 2 2 1 3 8 VILIA MS, C. 3 8 VILIAMS, C. 3 8 1 1 1 1 1 1 1 1 1 1 1 1 1	S, SHEFFIE S d 1 2 2 d 3 2 d	∠D. 2 4 Extra 4 6 X 7 X 8 X 10 X 10 X 15		Referee		T. 4 15 (8)	<b>A</b> 2 2 4 5 <b>B</b> 7 8 9 10	1 2 3 4 5 8 7 8 7 8		1 RU A 41 6 9 43 43 45 46 45 46 45 46 48 48	AL 1000 1100 1100 1100 1100 1100 1100 1100 1100 1100 1100 1100 1100 1100 1100 1100 1100 1100 1100 1100 1100 1100 1100 1100 1100 1100 1100 1100 1100 1100 1100 1100 1100 1100 1100 1100 1100 1100 1100 1100 1100 1100 1100 1100 1100 1100 1100 1100 1100 1100 1100 1100 1100 1100 1100 1100 1100 1100 1100 1100 1100 1100 1100 1100 1100 1100 1100 1100 1100 1100 1100 1100 1100 1100 1100 1100 1100 1100 1100 1100 1100 1100 1100 1100 1100 1100 1100 1100 1100 1100 1100 1100 1100 1100 1100 1100 1100 1100 1100 1100 1100 1100 1100 1100 1100 1100 1100 1100 1100 1100 1100 1100 1100 1100 1100 1100 1100 1100 1100 1100 1100 1100 1100 1100 1100 1100 1100 1100 1100 1100 1100 1100 1100 1100 1100 1100 1100 1100 1100 1100 1100 1100 1100 1100 1100 1100 1100 1100 1100 1100 1100 1100 1100 1100 1100 1100 1100 1100 1100 1100 1100 1100 1100 1100 1100 1100 1100 1100 1100 1100 1100 1100 1100 1100 1100 1100 1100 1100 1100 1100 1100 1100 1100 1100 1100 1100 1100 1100 1100 1100 1100 1100 1100 1100 1100 1100 1100 1100 1100 1100 1100 1100 1100 1100 1100 1100 1100 1100 1100 1100 1100 1100 1100 1100 1100 1100 1100 1100 1100 1100 1100 1100 1100 1100 1100 1100 1100 1100 1100 1100 1100 1100 1100 1100 1100 1100 1100 1100 1100 1100 1100 1100 1100 1100 1100 1100 1100 1100 1100 1100 1100 1100 1100 1100 1100 1100 1100 1100 1100 1100 1100 1100 1100 1100 1100 1100 1100 1100 1100 1100 1100 1100 1100 1100 1100 1100 1100 1100 1100 1100 1100 1100 1100 1100 1100 1100 1100 1100 1100 1100 1100 1100 1100 1100 1100 1100 1100 1100 1100 1100 1100 1100 1100 1100 1100 1100 1100 1100 1100 1100 1100 1100 1100 1100 1100 1100 1100 1100 1100 1100 1100 1100 1100 1100 1100 1100 1100 1100 1100 1100 1100 1100 1100 1100 1100 1100 1100 1100 1100 1100 10	2, IN( B (2) 8 (8)	G S G S (0) 37 21	81 81 82 83 85 87 88	DRI 82 84 86 86	E 33 21 5 8	A 121 122 123 124 125 126 127 128	<b>B</b> 121 122 123 124 125 126 127 128
Team A: Team Fouls Time-outs Periods 1&2 Licence No 114 S 135 J 117 M 119 B 121 7 125 D 133 M 147 E 139 7 106 J 103 R	Venue <u>EIS</u> <u>REFEREE</u> Peric 2 2 1 3 8 2 2 1 3 8 2 2 1 3 8 2 2 1 3 8 2 2 1 3 8 2 2 1 3 8 2 2 1 3 8 2 2 1 3 8 2 2 1 3 8 2 2 1 3 8 2 2 1 3 8 2 2 1 3 8 2 2 1 3 8 2 2 1 3 8 2 2 1 3 8 2 2 1 3 8 2 2 1 3 8 2 2 1 3 8 2 2 1 3 8 2 2 1 3 8 2 2 1 3 8 2 2 1 3 8 2 2 1 3 8 2 2 1 3 8 2 2 1 3 8 2 2 1 3 8 2 2 1 3 8 2 2 1 2 1 3 8 2 2 1 3 8 2 2 1 2 1 3 8 2 2 1 2 1 3 8 2 2 2 1 2 1 2 1 3 8 2 2 2 1 2 1 2 1 2 1 2 1 2 1 2 1 2 1 2 1 2 1 2 1 2 1 2 1 2 1 2 1 2 1 2 1 2 1 2 1 2 1 2 1 2 1 2 1 2 1 2 1 2 1 2 1 2 1 2 1 2 1 2 1 2 1 2 1 2 1 2 1 2 1 2 1 2 1 2 1 2 1 2 1 2 1 2 1 2 1 2 1 2 1 2 1 2 1 2 1 2 1 2 1 2 1 2 1 2 1 2 1 2 1 2 1 2 1 2 1 2 1 2 1 2 1 2 1 2 1 2 1 2 1 2 1 2 1 2 1 2 1 2 1 2 1 2 1 2 1 2 1 1 1 1 1 1 1 1 1 1 1 1 1	(CAP)	■ 2 Extra No <sup>n</sup> / <sub>2</sub> × 4 4 4 5 × 7 × 8 × 10 × 15 ×		Fouls 3 4 5 1/2 GD 7/1 1/2	<u>GREA</u>	4	2 2 4 5 6 7 7 8 9 10	1 2 3 5 8 7 8 7 8	9 6 0 0	RU 41 43 43 45 46 46 46 48 48 48	NN 41 43 45 46 45 46 48 48	IN( B 2 8	G S (0) 37 21	81 81 82 83 85 87 88	DRI 82 84 86 86	E 33 21 5 8	A 121 122 123 124 125 126 127 128	<b>B</b> 121 122 123 124 125 126 127 128
Team Fouls         Time-outs         Periods       1 & 2         Licence No         /1/4       S:         /1/7       M         /1/7       K         /3.3       M         /47       E         /39       7.         106       J         10.3       R         ///       M	Perio Perio 2 1 3 8 Playe MITH, A. TONES, B. VILLIAMS, C. BROWN, D. TAYLOR, E. NILSON, G. VILSON, G. VILSON, G. VILSON, G. TAMS, H. TOMMSON, J	d 1 2 2 2 2 2 2 2 2 2 2 2 2 2 2 2 2 2 2	4 Extra 4 ≪ 6 × 7 × 8 ≪ 10 × 10 × 10 × 10 ×	1 2 P TC P P P P P P P P F F	Fouls 3 4 5 102 QD 77 1 92		4 15 8 11	2     3     4     5     6     7     8     9     10	1 2 3 4 5 8 7 8 7 8 9	0 9 0	A 41 43 43 45 46 45 46 45 46 48 48	41 42 43 45 46 46 48 48	3 ② 8	10 37 21	81 92 83 84 85 87 88	82 82 84 86 86	33 21 5 8	121 122 123 124 125 126 127 128	121 122 123 124 125 126 127 128
Time-outs Periods 1 & 2 Licence No 114 S 135 J 117 M 119 B 121 7 125 D 133 M 147 E 139 T 106 J 103 R 111 M	Peric 2 1 38 Playe MITH, A. TONES, B. VILLIAMS, C. BROWN, D. TAYLOR, E. NILSON, G. VILSON, G. VANS, H. TOMMS, I. TOMMSON, J	d 3	4 Extra 4 ≪ 6 × 7 × 8 ≪ 10 × 10 × 10 × 10 ×	1 2 P TC P P P P P P P P F F	Fouls 3 4 5 102 QD 77 12		4 15 8 11	2     3     4     5     6     7     8     9     10	1 2 3 4 5 8 7 8 7 8 9	0 9 0	41 43 43 45 46 46 48 48 48	41 42 43 45 46 46 48 48	(2) 8 (8)	(0) 37 21	81 83 84 85 85 87 88	82 95 84 86 86	33 21 5 8	121 122 123 124 125 126 127 128	121 122 123 124 125 126 127 128
Periods 182 Licence No 114 S 135 J 117 M 119 B 121 7 125 D 133 M 147 E 139 7 106 J 103 R 111 M	Player MITH, A. PONES, B. VILLIAMS, C. BROWN, D. TAYLOR, E. NILSON, G. VILSON, G. VILSON, G. VILSON, G. TAMS, H. THOMAS, I. TOHNSON, J	4 7310 rs (CAP)	№         №         №         №         №         №         №         №         №         №         №         №         №         №         №         №         №         №         №         №         №         №         №         №         №         №         №         №         №         №         №         №         №         №         №         №         №         №         №         №         №         №         №         №         №         №         №         №         №         №         №         №         №         №         №         №         №         №         №         №         №         №         №         №         №         №         №         №         №         №         №         №         №         №         №         №         №         №         №         №         №         №         №         №         №         №         №         №         №         №         №         №         №         №         №         №         №         №         №         №         №         №         №         №         №         №         №	1 2 P To P2 U2 P1 P P P2 P2 P1 P P P P F F F	$\begin{array}{c} 3  4  5 \\ \hline \\ 0 \\ 1 \\ 1 \\ 1 \\ 1 \\ 2 \\ 1 \\ 1 \\ 1 \\ 1 \\ 1$		® 11,	4 5 7 9 10	2 3 5 8 7 8 9	9 6 0 (	43 43 45 46 46 48 48 48	43 43 45 46 48 48	8	37	82 83 84 85 85 87 88	30 84 30 86 31	21 5 8	122 123 124 125 126 127 128	122 123 124 125 126 127 128
Periods 182 Licence No 114 S 135 J 117 M 119 B 121 7 125 D 133 M 147 E 139 7 106 J 103 R 111 M	Playe MITH, A. TONES, B. VILLIAMS, C. BROWN, D. TAYLOR, E. DAVIES, F. VILSON, G. VILSON, G. THOMAS, I. TOMMSON, J	(CAP)	№         №         №         №         №         №         №         №         №         №         №         №         №         №         №         №         №         №         №         №         №         №         №         №         №         №         №         №         №         №         №         №         №         №         №         №         №         №         №         №         №         №         №         №         №         №         №         №         №         №         №         №         №         №         №         №         №         №         №         №         №         №         №         №         №         №         №         №         №         №         №         №         №         №         №         №         №         №         №         №         №         №         №         №         №         №         №         №         №         №         №         №         №         №         №         №         №         №         №         №         №         №         №         №         №         №         №	1 2 P To P2 U2 P1 P P P2 P2 P1 P P P P F F F	$\begin{array}{c} 3  4  5 \\ \hline \\ 0 \\ 1 \\ 1 \\ 1 \\ 1 \\ 2 \\ 1 \\ 1 \\ 1 \\ 1 \\ 1$		® 11,	4 5 7 9 10	3 5 8 7 8 9	9 6 0 (	43 45 46 46 48 48	43 45 46 48 48	8	37	83 94 85 86 87 88	30 84 30 86 31	5	123 124 125 126 127 128	123 124 125 126 127 128
114     SI       135     J       117     M       119     B       121     T       125     D       133     M       147     E       139     T       106     J       103     R       111     M	MITH, A. TONES, B. VILLIAMS, C. BROWN, D. TAYLOR, E. DAVIES, F. VILSON, G. VANS, H. THOMAS, I. TOHNSON, J	(CAP)	4 × × × × × × × × × × × × × × × × × × ×	1 2 P To P2 U2 P1 P P P2 P2 P1 P P P P F F F	$\begin{array}{c} 3  4  5 \\ \hline \\ 0 \\ 1 \\ 1 \\ 1 \\ 1 \\ 2 \\ 1 \\ 1 \\ 1 \\ 1 \\ 1$		11,	5 8 7 8 9 10	5 8 7 8 9	0	45 46 48 48 48	45 46 47 48 48	8	21	86 87 88	86	8	125 126 127 128	125 126 127 128
114     Si       135     J       117     M       119     B       121     T       125     D       133     M       147     E       139     T       106     J       103     R       111     M	MITH, A. TONES, B. VILLIAMS, C. BROWN, D. TAYLOR, E. DAVIES, F. VILSON, G. VANS, H. THOMAS, I. TOHNSON, J	(CAP)	4 × × × × × × × × × × × × × × × × × × ×	P TC P2 U2 P1 P P P2 P1 TC P F F	U2 GD Ti P2		11,	7 8 9 10	7 8 9	C	48 48 48	48		-	88	*	8	127 128	127 128
135         J           117         M           119         B           121         7           125         D           133         M           147         E           139         77           106         J           103         R           111         M	TONES, B. VILLIAMS, C. ROWN, D. TAYLOR, E. VILSON, G. VILSON, G. VANS, H. THOMAS, I. THOMAS, J.	(CAP)	6 X 7 X 8 X 10 X 11 X 15	P2 V2 P P P2 Pi P2 Pi TC P F F	Uz GD Ti Pz	•		8 9 10	8		48	48		6	88	-		128	128
117         M           119         B           121         7           125         D           133         M           147         E           139         T           106         J           103         R           111         M	VILLIAMS, C. BROWN, D. TAYLOR, E. DAVIES, F. VILSON, G. VANS, H. THOMAS, I. TOMNSON, J	(CAP)	7 X 8 X 10 X 11 X 15	P P2 Pi F F F	Γι <i>P</i> <sub>2</sub>	•		9 10	2	54	- 38	10	9	6		-	61		
II9         B           I21         7           I25         D           I33         M           I47         E           I39         T           I06         J           I03         R           II1         M	BROWN, D. TAYLOR, E. AVIES, F. VILSON, G. VANS, H. THOMAS, I. TOMNSON, J	(CAP)	8 × 10 × 11 × 12 × 15	P P2 Pi F F F	Γι <i>P</i> <sub>2</sub>	•	8	10				n			88	80	6	129	1 120
121 7 125 D 133 M 147 E 139 77 106 J 103 R 111 M	TAYLOR, E. AVIES, F. VILSON, G. VANS, H. HOMAS, I. TOHNSON, J	(CAP)	10 × 11 × 15	FF	P2 FFF		8	1	_		50	()	9	4		90		130	130
125 D 133 M 147 E 139 T 106 J 103 R 111 W	AVIES, F. VILSON, G. VANS, H. HOMAS, I. TOHNSON, J		/2 - 15 ×	FF	FFF	1	-		20	9 (	0 51	51		4		9	7	131	131
147 E 139 T 106 J 103 R 111 W	VANS, H. HOMAS, I. TOHNSON, J		150		FFF		07	12	12	-	52	+ ,	E	,	92	92		132	
139 T. 106 J 103 R 111 W	HOMAS, I. TOHNSON, J			1 12		1	8	18	13	0	58	1	5	6	98 94	93	6	133	133 134
106 J 103 R 111 W	OHNSON, J		11/1		2		0	15	15		55	-	35	10	-	-	6	135	
103 R 111 W			218	B		4	4	16		21	56	+ >	6	10	96	96	2	136	
111 W	UDEKIG. K		378			1	+	17	17	1	0 57	57		11	×	8	7	137	137
642 Co	VALKER, L.		99 ×	Det			11	18	18	6	58	58		15			6	138	138
	oach: WRIGHT	, M. M.	Wrig	the	B, C, B	GD		19	19	-	59	-	Ð	15	-		7		139
Astr	sistant ach:		0			1	0	20		0	60	-	-	15		-	-		140
Team B:	UMPIRES						Ш,	22	21		62	-	5	15		101	0	141	141
eam Fouls		d 1 🗙	2		$\infty$			23		3)	63	-	7		102		62	142	
			_	~			Ð	24	$\bigcirc$	76	-	-		1	104	1		_	144
	Perio	d 3	4	$\times \times$	$\propto \times$		11		25	_	65	-	0	11.	105	11		145	145 146
Time-outs			Futur				7	26	20	0	66	1	(9)	H	106				140
Periods 1&2	2 89 3&	4 = 9 10	Extra				+	28	28	1		-		++	107				148
			T T		Fouls	1	6	20			5 @		33		109			149	149
Licence No	Playe	rs	No in	1 2	3 4 5		8		30		5 70	70	5		110	110		150	150
467 R	ROBINSON, N	•	08				8		31	21 1.	-	-			-	111		151	
479 7	HOMPSON, C	).	2 🗙	Ti Ti	GD	1		32		7	72				112	-		152	
	WHITE, P. (	CAP)	5 X	P3 P	TCP2	1	0	33	+ +	7	~	78	33	-		113		153	153 154
	IUGHES, Q.		6 ×	PI	- A.		8	×	34	5	0 1	-	-	-		114	$\left \right $		154
	ALL, S.	×.	88	B	12	1	4	3		7 2			5		++	116			156
	NOOD, T.	**	98	P3 Pa	Ti P2 Pi	FI	4	-		2	-	-			+ +	117		157	157
	EWIS, U.		100	TCF	FFF		11	*	-		78	76	7		118	118		158	158
	TACKSON, V.		14 X	D2		-	11	3	20	2)1		-	8		-	119			159
	HILL, W.		21 ×			1	14		40		80	-	-	1	-	120			160
4-22 N	VARD, X.		33 X	P2-		Scores		riod 1 riod 3	A _	25	-	3 24	8		riod 2 riod 4				26
774 0	ash RAV-0	×			Ci B2B	CIN FY				30	_		-0		400 4	~		Ľ	24
774 Co 7/7 Cos	oach: BAKER, istant sch: LEE, Z.	YB	ale	· ·		Final S						01		Те	am B	1		102	
Captain in case o		_			6	Name	of win	nina	team:	1	MP	PIR	FS	5				(	19:43)
LIC.	NO NA	ME	SI	GNATL	JRE			-	IC. NO	-	1.11	-	AME	-			S	IGNATUF	
	12 GREAT,		20	rea	1	Scorer		-	036	_	3Ax	TER	2, .	s.				ste	
	63 CALL, G		9 C		_ ·	Timekee	eper		011		400							1000	
	19 REF, L.		LX	201	L · ·	24" Ope	rator		053		our	VG.	0		_	0	,Y	bun	f.

Basketball England, EIS-Sheffield, Coleridge Road, Sheffield, S9 5DA. Tel: 0114 284 1060 Fax: 0114 284 1061 www.basketballengland.co.uk

## **BE Running Scoresheet**



#### FEDERATION INTERNATIONALE DE BASKETBALL INTERNATIONAL BASKETBALL FEDERATION SCORESHEET

Team A_RE									ear	n B	L	M	PI	RE	S								
Competition 2	FFICIALS	Date 10.09.	201h	Ti	me	17:	45		C	rew	ch	ief	C	RE	EAT	Γ.	D	(	ÍTT	9)			
Game No.	05	Place SHE	FFI	EL	D	GBR	5														EF,		RSA)
Team A <u>REF</u>	EREES	5	Tean				-						R	UN	NIN	GS	CO	RE					
Time-outs	Desired			2			<b>n</b>			A	E	3		A	E	3		A	_	8	A		B
		3 122							4	٠	1		L_	41	41			81	-	33	12	-	-
7310	Period			4)			ן צ			2	2	Ю	6			02	10	82	82		12	-	_
	Extra p	eriods							15	3	3	0	1	43	43	0	-	83	83 84	21	12	3 12	_
Licence no.	Players		No.	layer	1 2	Fouls	5			4	5	7	6	44	45	8	31	85	85	5	12	-	_
114-SMITH,	A.				PI		Ĥ		(8)	8	8	0		45	45		21	88	86	2	_	6 12	-
135 JONES				X	A 1				(e)	7	7	-	17	GT		8	-	87	87	8	12	-	_
17 WILLIAM	S.C.		7			44			//	8	8		~	48	48	9		88	88	6	12	-	-
19 BROWN.	D.		8	$\otimes$		$ T_i  -$				9	8	(5)	4	49	45	9	(1)	85		6	12	9 12	29
121 TAYLOR			10	X		P2-	=			10	10			50		9	4	90	90		13	0 13	30
125 DAVIES			11	×					(8)	V	V	9	6	51	51		4	9	91	7	13	-	31
133 WILSON.	G.	0)	12	0		FF	4	$\sim$		12	12			52	52			92	92		13	_	-
147 EVANS		9	15 17	8	PP		E		37	18	13		6	58	58	5	6	98	93		-	3 13	-
139 THOMAS				$\bigotimes$	0 -				8	14	14	0		54	54	33		94	94		13	_	_
103 ROBERT				$\widecheck{\otimes}$	12					15	15		11	55	55	1	10	85	-	6		5 13	_
III WALKER			99		Dc-				4	18	18	21		56	56	6		96 97	96 97	7	13	_	-
Coach (642)		T.M. A	1.40			BIC	B	GD	11	17	17	1	10	58	57 58		11	3	×	1	13	-	_
Assistant Coach	- Al di	1) III 1	1.00	7	M			-	11	19	19	b		59	59	6)	15 15	3	98 99	6		9 13	-
Team B UM	D.DE.S								-	20	20	0	6)	60	60	<i>a</i>	15	100	100		14	-	-
Time-outs	TALO		Теал	n fo	uls		-		6	21	21	0	<i>y</i>		GT	5	15	-			14	-	-
89	Period						7		"	22	22		"	62	62	7	13		682	R		2 14	-
910	Period	3 1212		-	-	DXD4	_			23	23	(3)		63	66	7		103			14	3 14	13
	Extra p			0		T-AC	3		9)	24	0	7	Ð	64	64		1	104	104		14	4 14	4
Licence			-	layer		Fouls	_		11	25	25			65	65		1	105	105		14	5 14	15
ND.	Players		NO.	in	1 2	3 4	5			26	28	0		66	68	Ð	1	106	106		10.00	6 14	-
467 ROBINSO			0	Ø	Pc				7	27	27		Ð	67	67		4	107	107		14	-	-
479 THOMAS				Ø	Ti Ti	GD				28	28		10	66	68		+	108	108		14	-	-
433 WHITE .		P)		×	P3P				6	28	29	(2)	15	69	69	33	-	109	109		14	-	-
415 HUGHES			++	×	Ti Pi	0			8	38 38	30	-	15	70	<b>70</b> 71	5	-	110	110		15	-	-
411 EDWARI			7	ŝ	r li	12			8	32	2	21	15	72	72		-	112	112	$\square$	_	2 15	
4TT HALL, S	ь. Г		8	20	P. D.	TA	D.	C		33	38	4		73	12	22	-	113	_		15	-	_
406 WOOD, 7 494 LEWIS,	Ü.			8		FF		-	8		34	-	G	74	74	30		114	-		_	4 15	_
444 JACKSC			14			11	H		11	35	38	5	21	76	75			115	_			5 15	_
416 HILL W				X		++	Ħ		4	3	3	7	21	76	76	(5)		116	116	$\square$	15	6 15	6
422 WARD			33	x	P2-		-		4	3	37		21		77			117	117		15	7 15	57
									11	3	38			78	(18)	(7)		118	118		15	8 15	
Coach (774)	BAKER	2, Y.	te.	A	or-	C, B	Bc	GD	H		35	(1)	10	28	_	8			119		15	_	_
Assistant Coach (	LI (LIL	E.Z.	μò	~	0				4	۰	40			80	80			_	120		_	0 16	50
Scorer		BAXTER	2,0	. (	&R	set		S	cor	es		eric			1	Α.	25	_		В			
Assistant scor	er	CASH . I		0	$\sim$	an	_				P	eric	bd	2			22	_		В	26	-	
					-	1	-				Ρ	eric	bd	3	1	A .	30	_		В	28		
Timer		MOORE				bore	~1				Ρ	eric	bd	4	1	A _	24	·		В	24		
Shot clock op	erator	YOUNG	.0	•	9	que	Ľ	•		_	xtra	pe	rio	_		A _	_	-		B		_	
Crew Chief _/	TGre	at.				$\overline{}$		F	inal	Sc	ore			Tea	am /	A	101	1	fear	n B	102		
Umpire 1	ica	L. Umpire	e 2 _	C	R	P	_	N	lam	e of	wi	nni	ng 1	tear	n	_	UN	1PI	RE	S			_
Captain's signature	e in case of	protest			_	-	_	G	am	e er	nde	d at	(hl	n:mi	n)			-	19	7:4	3_		
					_																		



## **OFFICIAL SCORESHEET**

leam	A: <u>REFEREES</u>	3					Tea	am E	3: <u>UN</u>	IPIR	ES												
Compe	official	S' CUP 2016 D	ate	10/09/20	16	Tin	ne _1	7:45					Refe	eree	G	RE	AT, L	).					
		Place EIS, SHEFFIE							ALL,	R.				_1	Jmr	oire	(2)	BAX	TER	, S.			
	A: REFEREES									Π									CO				
Time-ou	Its	Team fouls									_	-	_	_				-	_	_		-	
1st half	1	Period 1	XX	-4 Pe	eriod 2	X					A	B	_	A	•		3		A		<b>B</b>	A	B
2nd half		Period 3			eriod 4	_				4	-	1	_	_	41	41			81	81	33	_	121
ZIIU IIdii	7 3 10	Period 3	XX	- FE				×.	▲		2		10	6			2	10	-	82	24		122
	E	tra periods								1	-	3		-	43	43		07	83	83	21		123
Licence			N	Player			Fouls		_	╟⊢	4	4	9	6	44	44	8	37	84 85	84	5		124
no.		Players	No.	in	1	2	3	4	5		5		0	-	45 46	45 46	-	24	85	<b>8</b> 5 86	3	_	125
14	SMITH, A.		4	$\otimes$	P	Tc				0		7		3	40		6	21	1	80	8		
35	JONES, B.		6	X	<b>P</b> <sub>2</sub>					1	7	8	-	4	48	48	ື	-	87 88	8/	6	127	++
17	WILLIAMS, C.		7	X	U <sub>2</sub>			GD		II-	9	-	5)	4	40	40	0	21	-		6	120	
19	BROWN, D.		8	$\otimes$	P	P	T <sub>1</sub>	-	=	⊩	10	10	ษ	•		49		4	89	90	0	-	130
21	TAYLOR, E. DAVIES, F.		10	X	P <sub>2</sub>		<b>P</b> <sub>2</sub>	-		(			9	6	50	51	3	4		81	7		131
25 33	WILSON, G.		12	- ^	T <sub>c</sub>	F	F	F	F	19	12	1	•	•	52	52		4	92	92	-	131	+ +
47	EVANS, H. (CA	P}	15	$\otimes$	P	P <sub>2</sub>	-	-	<u> </u>	3	-		+	6	52	52	6	6	93	92	$\square$	-	132
39	THOMAS, I.	/	17		1	12				8	-	14	2	•	54	_	33	•	×	84	0		133
06	JOHNSON, J.		21	$\otimes$	P2					l l-	15	15		11	54	55	33	10	94	54	6	_	134
03	ROBERTS, K.		37	$\otimes$				-			15		_		56	55	6	10	96	96	0		136
11	WALKER, L.		99	×	Do	-					-	17	_	10	50	57	•	11	97		7		130
	Coach: WRIGH	IT, <u>М</u> .					B <sub>1</sub>	C <sub>1</sub>	Bc	GD.	17		6	10	58	57	-	-	× -	5	-	-	137
	Assistant Coach:									II-	19	1	•	+	59	50	6	15	-		6 7	130	
Team	B: UMPIRES									⊫	20		0 (	7)	59	60	J	15	100	-	1		140
Time-ou		Team fouls								T	-	21		-		81	5					_	140
1st half		<b></b>								4			+	11	62	-	7			002	0		141
ISLIIdii	89	Period 1					$\mathbf{X}$	$\overline{\mathbf{A}}$		⊪	22		2	+	63		7	╉─	102	1	-	-	142
2nd half	9 10	Period 3 🔀	$\times$	Pe	eriod 4	X	$\bowtie$	$\mathbf{X}$	$\times$	6				4	64	64	1	╟	103	-		-	143
		tra periods									10	- All statistics	<u> </u>	٣	65	65		H	104		$\square$		144
		au ponouo							_		26	-	0	-		86	6	H	105	-	-		145
Licence no.		Players	No.	Player	1	2	Fouls 3	4	5		-	27	-	4	81	67	9	H	100	107		140	
167	ROBINSON, N.	layers	0	$\otimes$	Do	-	3	4	5	11-	28	28		10	<i>•••</i>	68		H	108	1		-	147
179	THOMPSON, O.		2	X	T1	T <sub>1</sub>	GD			6	-	29				89	23	$\vdash$	100				149
133	WHITE, P. (CAP	2)	5	X	P <sub>3</sub>		Tc	P <sub>2</sub>			1	30		15			5		110			-	150
15	HUGHES, Q.	/	6	×	T	P1	-	-			-		_	-		71	-		_	111	$\square$	151	
11	EDWARDS, R.		7	×	P	T <sub>1</sub>	P2			IF	32	-	7	13	72				-	112	$\square$		152
77	HALL, S.		8	$\otimes$	P <sub>2</sub>						33		7	-	73		(33)	H		113	H	-	153
06	WOOD, T.		9	$\otimes$	<b>P</b> <sub>3</sub>		<b>T</b> <sub>1</sub>		<b>P</b> <sub>1</sub>	10	34			11)	74	74	9		-	114			154
94	WOOD, U.		10	$\otimes$	Tc		F	F	F	1				21		75				115			155
44	JACKSON, V.		14	×	D <sub>2</sub>		-	-			-	r +	-	21		76	6			116		-	156
16	HILL, W.		21	X	P2		-	-				37	_		Ō		2		117		H	_	157
22	WARD, X.		33	×	<b>P</b> <sub>2</sub>		-	-			1		ŀ		78		7			118		-	158
	Coach: BAKER	Y.			1		C	B <sub>1</sub>	Ba			39	21)	10			8			119			159
	Assistant Coach:									4		40			80		-			120	-		160
Score		S. BAXTER			-			h	-	-	ores		riod	1	1	) /	-	25			Β.	24	
	_	W. CASH							-	30	UIUS		riod		2			22			B.	26	
	ant scorer: _								-				riod		3		-	30			B.	28	
Timer:	-	T. MOORE							-				riod		4	)	1_	24			B.	24	
24"006	erator: _	O. YOUNG							-				tra		$\sim$	s /	<u>م</u>	/	_		B.	/	_
															T		•	101			am B	102	1
Refere	e:								_	FIL	ial S	core			16	am	A	101	_	lea	am B .		
•	Laboration 1.	Un	pire(2	!):								of wi									am B .		

For FIBA Europe